



IOA Price Guide Index

*For ease of use click on the page number to view specific product page

| General Information | 3 | Sleepers | 98 |
|--|----|--|-----|
| Statement of Limited Warranty | 4 | Stay 88 Sleeper | 99 |
| Purchase Order Requirements | 6 | Cama Sofa | 100 |
| Specifying COM Upholstery with Repeats | 8 | Full House Sleeper | 101 |
| Standard Product Finishes | 9 | Horizon Sleeper | 102 |
| Waiting Room and Lounge Seating | 15 | Lota Sleeper | 103 |
| 25 Square | 16 | Nook Sleeper | 104 |
| 30 Square | 28 | Sideline Sleeper | 105 |
| Capri Lounge | 41 | Stay Sleeper Bench | 107 |
| Leo Lounge | 43 | Sonno Sleeper | 108 |
| Milano Lounge | 46 | Specialty Products | 109 |
| Behavioral Health Lounge | 48 | 360 Ottoman | 110 |
| | | Breeze | 111 |
| Tandem Seating | 49 | Delos Benches | 113 |
| Catesby Tandem | 51 | FunForms | 115 |
| Oliver Tandem | 58 | | |
| Paola Tandem | 67 | Tables | 117 |
| | | Cama Tables | 118 |
| | | Cantilever Tables | 119 |
| Recliners | 74 | Catesby Tables | 121 |
| Annina Recliner | 75 | Delos Tables | 125 |
| Cama Recliner | 77 | Joey Tables | 130 |
| Eva Recliner | 78 | Leo Tables | 131 |
| Ivy Recliner | 80 | Prato Tables | 132 |
| Kangaroo Recliner | 81 | | |
| Suspend Recliner | 85 | Accessories | 134 |
| | | Standard Accessories Glider Lock-Out | 135 |
| Gliders / Rockers | 93 | Rolling Foot Tray Casters Tables | 136 |
| Annina Glider | | Ergotron Arm and Electronics Drawers | 137 |
| Cama Glider & Ottoman | | Folding Arm Rest | |
| Kangaroo Glider | 9/ | Central Locking System Stirrups | 139 |



General Information

Statement of Limited Warranty
Purchase Order Requirements
Shipping Program
Specifying COM Upholstery with Repeats
Standard Product Finishes

Statement of Limited Warranty

Subject to the limitations set forth below, Images of America, Inc. ("IoA") warrants to the original purchaser and subject to the limitations stated herein that, all merchandise manufactured by IoA (except electrical components) shall be free of defects in material and workmanship for a period of TWELVE (12) YEARS. Electrical components shall carry a FIVE (5) YEAR warranty. No other person or entity is authorized to make or express any warranty, promise, and affirmation of fact or assume any other liability on behalf of IoA in connection with its products except, as specifically set forth in the warranty. IoA does not make any warranties other than those included within this Statement of Limited Warranty.

All warranty periods start running as of the product's original shipping date from IoA to the original purchaser. During the applicable warranty period, IoA will repair or replace, at IoA's sole discretion, defective products free of charge.

To request warranty service, the original purchaser must send a detailed description of the specific defect as well as the date the product was purchased, the original purchase invoice number (or other documentation that establishes proof of purchase) to IoA, Inc., 829 Blair St., Thomasville NC, 27360 or by fax to 336.476.3016 or by e-mail to ioa@ioa-hcf.com.

1) The TWELVE YEAR warranty applies to the following:

- A) All moving and nonmoving components within IoA-manufactured chairs, tables, recliners, and sleepers including the non-electrical mechanisms included within any such product.
- B) The structural components comprising IoA-manufactured products including arms, seats, back rest and foot rest construction.
- C) This warranty includes all parts and labor required for the repair or replacement of covered parts/components.

2) The FIVE YEAR warranty applies to the following:

- A) All electric motors, transformers, switches, wiring and any additional electrical components within an IoA manufactured product.
- B) This warranty includes all parts and labor required for the repair or replacement of covered parts/components.

3) This Statement of Limited Warranty does not apply to the following:

- A) Damages to IoA products caused by purchaser's transfer, storage, handling, mainTWELVEance, accident, modifications, alterations, or repair/service to a product performed by anyone other than IoA's personnel.
- B) Damages caused by purchaser's installation of an IoA product in a manner not in accordance with either IoA's recommended installation instructions or standard industry procedures.
- C) Damages caused by purchaser's abuse, misuse and/or negligence of or with respect to the IoA product.
- D) Damages caused to an IoA product in purchaser's possession due to fire, flood, excessive corrosion, acts of God, war or terrorism.
- E) Damages to an IoA product's wood finishes caused by impact and/or abrasion.
- F) Covering materials and fabrics incorporated into or on an IoA product.
- G) Damages caused to an IoA product by chemical agents or solvents including without limitation, germicides, but excluding alcohol or bleach solutions.
- H) Damages sustained during transit to any IoA product that were NOT noted by the purchaser on the original bill of lading at the time of delivery.
- I) Changes in color to an IoA product caused by excessive sunlight or intense lighting.
- J) Noises emitted from an IoA product (including, without limitation, squeaks and popping).

Statement of Limited Warranty

No other person or entity is authorized to make or express any warranty, promise, and affirmation of fact or assume any other liability on behalf of IoA in connection with its products except, as specifically set forth in the warranty. IoA does not make any warranties other than those included within this Statement of Limited Warranty.

TO THE EXTENT PERMITTED BY LAW, IOA HEREBY DISCLAIMS ALL OTHER WARRANTIES WHATSOEVER, EXPRESSED OR IMPLIED, INCLUDING ANY WARRANTY OF MERCHANTABILITY OR FITNESS FOR A PARTICULAR PURPOSE. IF ANY IMPLIED WARRANTY ARISES UNDER STATE LAW, ANY AND ALL IMPLIED WARRANTIES (INCLUDING ANY WARRANTY OF MERCHANTABILITY AND FITNESS FOR A PARTICULAR PURPOSE) ARE LIMITED IN DURATION TO THE DURATION OF THIS WRITTEN WARRANTY, TO THE EXTENT ALLOWED BY LAW. IN NO EVENT SHALL IOA HAVE ANY OTHER LIABILITY OR ANY MONETARY LIABILITY TO BUYER IN EXCESS OF THE PURCHASE PRICE OF IOA PRODUCTS. IOA EXCLUDES AND WILL NOT BE LIABLE FOR OR PAY INCIDENTAL, CONSEQUENTIAL OR SPECIAL DAMAGES UNDER IOA'S WARRANTIES. SOME JURISDICTIONS DO NOT ALLOW EXCLUSIONS OR LIMITATIONS OR INCIDENTAL, CONSEQUENTIAL OR SPECIAL DAMAGES OR LIMITATIONS ON HOW LONG AN IMPLIED WARRANY LASTS, SO THE ABOVE LIMITATIONS OR EXCLUSIONS MAY NOT APPLY TO PURCHASER.

The language within this Statement of Limited Warranty shall be construed according to the laws of the State of North Carolina without regard to its choice of law provisions. The parties acknowledge the exclusive jurisdiction of the federal and state courts of the State of North Carolina. Any claims or disputes under this Statement of Limited Warranty shall be heard exclusively in any state or federal courts sitting in Davidson County, North Carolina, and both parties expressly consent to the personal jurisdiction and venue of the North Carolina state and federal courts for such actions.

For any assistance, questions or comments, please contact: IoA Customer Service at (336) 475-7106.

All prices herein are list prices effective with the date printed on the cover, and supersede all other published price lists. Prices are subject to change without notice, unless quoted in writing.

Purchase Order Requirements

- 1. All purchase orders must be faxed, mailed, or e-mailed to us.
- 2. Contact person, phone, fax numbers and "end user' must be included on all purchase orders.
- 3. Please specify whether the order is to be made with COM or IoA Fabric.
- 4. Fabric specifications must include fabric manufacturer, pattern, and color and must be listed on purchase order, EVEN IF IT IS COM FABRIC.
- 5. If you are providing the fabric for the order (COM fabric), we will need to know the repeat information.
- 6. If a quotation was provided, please reference this quote # on your purchase order so that we may honor any special pricing you may have been given.
- ** IF ANY OF THE ABOVE REQUIREMENTS ARE NOT MET, THE PURCHASE ORDER WILL BE LISTED AS INCOMPLETE, AND YOUR ORDER WILL BE PLACED ON A TEMPORARY HOLD PENDING RECEIPT OF REQUIRED INFORMATION.

ORDER ACKNOWLEDGMENT

Once we receive and process the purchase order, you will receive an order acknowledgement which lists the product specifications by which your order will be manufactured. We ask that you carefully review the acknowledgment, sign it and fax back to our office as soon as possible. If any changes need to be made, please let us know immediately. Along with the acknowledgement, you will receive a request for deposit unless terms have been set-up for you.

PAYMENT TERMS

Payment terms are net 30 days from date of invoice for customers with pre-approved credit. Credit terms are established on an order-by-order basis, based on the customer's willingness and ability to meet their payment obligations as they become due. Past due accounts are subject to finance charges of 1.5% per month (18% annually) or the maximum rate allowed by law. Credit terms are subject to change without notice. If you have any questions on your account please contact our credit department. Because our products here at Images of America are custom created to fit each individual customer's needs and specifications, a 50% nonrefundable deposit is required before production can be scheduled, with the remaining balance due before shipment according to our standard terms of payment. It also allows us to keep our prices within the customer budget.

New Accounts: To apply for credit, complete an IoA credit application. Credit terms will be considered from this information.

FREIGHT IS NOT INCLUDED IN PRICING - FOB FACTORY Prices are intended for FOB Factory even if Prepaid/Add.

Purchase Order Requirements

FABRIC SELECTION

If your order includes a fabric selection being provided by Images of America (IoA Fabric), we must receive your deposit (if required) before ordering fabric. At that time, we will order the fabric and if we are advised of any anticipated delay, we will contact you immediately. If your order includes fabric being provided by you or your customer (COM fabric), we must receive it, as well as the deposit if required, before production will begin.

SHIP DATE / LEAD TIME

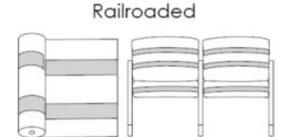
Once we receive your COM fabric (if applicable) AND/OR deposit, we will notify you of the estimated ship date and lead time. If you require a lead time of less than the date given by your customer service representative, you must indicate this in writing so that we can schedule an emergency production meeting to determine if a sooner ship date will be possible. Custom items will require a 12-16 week lead time. When your order is nearing completion, we will contact you to request the remaining balance. Upon receipt of the balance, we will ship your order as scheduled.

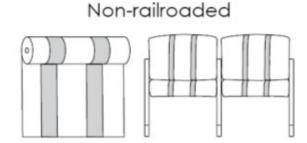
We welcome any questions you may have and look forward to working together to provide the best experience possible with the team at Images of America, Inc.

PLEASE REMEMBER TO ALWAYS INDICATE ON YOUR PURCHASE ORDER EXACTLY WHAT YOU ARE EXPECTING TO RECEIVE.

Include fabric and wood finishes, urethane, acrovyn selections, any special customizations, split fabric locations (which fabric goes on which part of the chair), optional accessories, and any special delivery requirements.

Specifying COM Upholstery with Repeats: (Customers Own Material)





The yardage requirements shown in the fabric price list are based on non-directional 54" wide material applied railroaded. The following conversion chart should be used to calculate the yardage required when the COM used us less than 54" wide and/or has a repeat of 2" or more.

| Width | 54" | 50" | 48" | 45" | 36" |
|---------|-----|-----|-----|-----|-----|
| 0"-2" | 0% | 10% | 15% | 40% | 60% |
| 2"-7" | 12% | 20% | 27% | 52% | 72% |
| 7"-13" | 20% | 30% | 35% | 60% | 80% |
| 13"-21" | 22% | 32% | 37% | 62% | 82% |
| 21"-27" | 25% | 35% | 40% | 65% | 85% |
| 72"-36" | 28% | 40% | 55% | 75% | 95% |

As standard procedure, IoA Healthcare cuts and reserves the right to cut fabric as railroaded, or apply the fabric according to the weave unless the purchase order specifies otherwise. Fabrics are railroaded when possible on larger items. It is best to send a cutting to the factory for quotation if there is a question or when an order requires 50 yards or more of fabric.

Orders specifying COM are not scheduled for production until all material is received, inspected and approved by our cutting department.

How to ship COM

All COM must be shipped prepaid, and the supplier of the material must have properly marked the package with the yardage included, your company name and purchase order number. IoA Healthcare is not responsible for the failure of any COM and acceptance does not imply any liability whatsoever. We inspect for flaws and mill imperfections and as some are difficult to recognize, we are not responsible for defects color or dye variations. **You may send a cutting or memo sample for approval before placing your order to be sure that any particular material may be approved for use on our products.

COM should be sent to:

loA Healthcare Furniture 1010 Blair St. Thomasville, NC 27360

Standard Product Finishes

Please note: Some finishes may not be available on all products. Please verifiy availability before specifying. *Digital colors are an approximation, please order physical samples for selecting finishes.



Standard Product Finishes

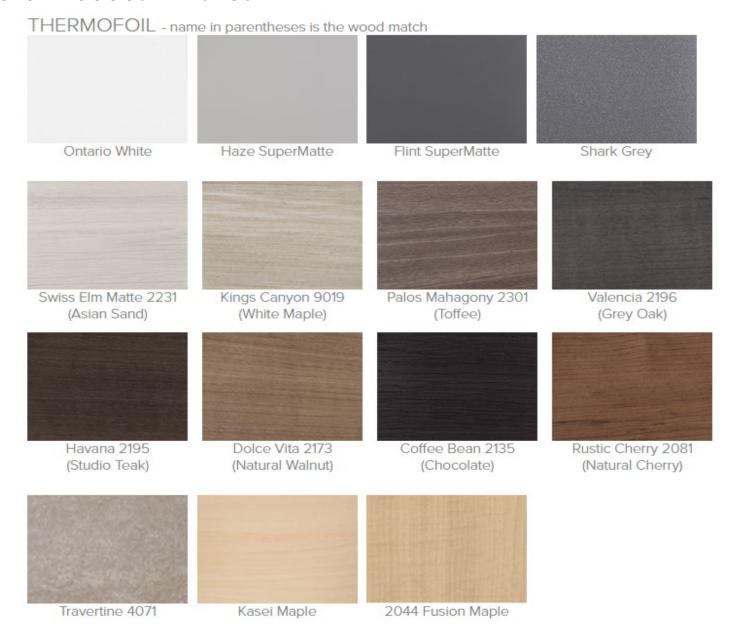




Standard Product Finishes



Standard Product Finishes



Standard Product Finishes

LAMINATE - name in parentheses is the wood match



Standard Product Finishes





Waiting Room and Lounge Seating

25 Square Frame Typical

| Product Code | Style | Type | Description | Dimen: | sions | Weight Cap. |
|----------------|-----------|---------------|--------------------------------|------------|----------|-------------|
| 25sq-1 | 25 Square | Frame Typical | 25square - Frame - 1 | Overall | Specific | 350 lbs. |
| | | | 25square - Frame - I | 25w x 25d | 12.5h | each seat |
| = = | List | | | ı | | |
| | \$540 | | | | | |
| | **** | | | | | |
| Product Code | Style | Туре | Description | Dimens | sions | Weight Cap. |
| 25sq-2 | 25 Square | Frame Typical | 05 5 0:1: | Overall | Specific | 350 lbs. |
| ь | | | 25square - Frame - 2 inline | 50w x 25d | 12.5h | each seat |
| | List | | | ı | | |
| 1 1 1 | \$920 | | | | | |
| | | | | | | |
| Product Code | Style | Туре | Description | Dimen: | sions | Weight Cap. |
| 25sq-3 | 25 Square | Frame Typical | OF | Overall | Specific | 350 lbs. |
| | 7 | | 25square - Frame - 3 inline | 75w x 25d | 12.5h | each seat |
| | List | | | • | | |
| | \$1,666 | | | | | |
| | 4 | | | | | |
| Product Code | Style | Туре | Description | Dimens | sions | Weight Cap. |
| 25sq-4 | 25 Square | Frame Typical | 25square - Frame - 4 inline | Overall | Specific | 350 lbs. |
| | | | 23square - Frantie - 4 iniline | 100w x 25d | 12.5h | each seat |
| | List | | | • | | |
| | \$2,144 | | | | | |
| | | | | | | |
| | | | | • | | |
| Square Frame T | . 10 1: | | | | | |

25 Square Frame Typical Options

Base Color Options

STANDARD Powder coated base in standard IOA colors - must specify color

No Upcharge

4000CPF Custom powder coated finish upcharge per color - NET

\$164

\$2,660

25 Square Frame Typical

| Product Code | Style | Type | Description | Dimer | nsions | Weight Cap. |
|--------------|-----------|---------------|------------------------------|------------------|----------|-------------|
| 25sq-5 | 25 Square | Frame Typical | 25square - Frame - 5 inline | Overall Specific | Specific | 350 lbs. |
| y | | | 25square - Frame - 5 iniline | 125w x 25d | 12.5h | each seat |
| | List | | | • | | |

| Product Code | Style | Type | Description | Dimens | ions | Weight Cap. |
|--------------|-----------|---------------|-----------------------------|------------|------------------|-------------|
| 25sq-6 | 25 Square | Frame Typical | 25square - Frame - 6 inline | Overall | Specific | 350 lbs. |
| | | | 23square - Frame - O inime | 150w x 25d | 150w x 25d 12.5h | each seat |
| | List | | | ı | | |

| Product Code | Style | Туре | Description | Dimen: | sions | Weight Cap. |
|--------------|-----------|---------------|------------------------|-----------|----------|-------------|
| 25sq-7 | 25 Square | Frame Typical | 25square - L-Frame 2x2 | Overall | Specific | 350 lbs. |
| | | | 23Square - L-Frame 2X2 | 75w x 75d | 12.5h | each seat |
| <u> </u> | List | | | | | |
| [| \$1,668 | | | | | |

| Product Code | Style | Type | Description | Dimensi | ons | Weight Cap. |
|--------------|-----------|---------------|------------------------|-----------|----------|-------------|
| 25sq-8 | 25 Square | Frame Typical | 25square - L-Frame 3x2 | Overall | Specific | 350 lbs. |
| | List | | 255quare - L-Frame 5X2 | 75w x 50d | 12.5h | each seat |
| | \$2,144 | | | | | |

| Product Code | Style | Туре | Description | Dimen: | sions | Weight Cap. |
|--------------|-----------|---------------|------------------------|-----------|----------|-------------|
| 25sq-9 | 25 Square | Frame Typical | 25square - L-Frame 3x3 | Overall | Specific | 350 lbs. |
| | | | 20Square - L-Frame 3X3 | 75w x 75d | 12.5h | each seat |
| | List | | | | | |
| ├ ─┼ | \$2,618 | | | | | |

25 Square Frame Typical Options

Base Color Options

STANDARD Powder coated base in standard IOA colors - must specify color 4000CPF Custom powder coated finish upcharge per color - NET

No Upcharge

\$164

25 Square Frame Typical

| Product Code | Style | Type | Description | Dimens | ions | Weight Cap. |
|----------------------|---------------------------|---------------------------|---|--------------------------|------------------|-------------|
| 25sq-10 | 25 Square | Frame Typical | 05 44 | Overall | Specific | 350 lbs. |
| | | | 25square - L-Frame 4x4 | 100w x 100d | 12.5h | each seat |
| | List | | | I | | |
| - | \$3,611 | | | | | |
| } =‡∮ | \$5,011 | | | | | |
| L_+1 | | | | | | |
| Product Code | Style | Type | Description | Dimens | ions | Weight Cap. |
| 25sq-11 | 25 Square | Frame Typical | 25square - L-Frame 4x2 | Overall | Specific | 350 lbs. |
| | | | 25square - L-Frame 4x2 | 100w x 50d | 12.5h | each seat |
| | List | | | I | | |
| | \$2,054 | | | | | |
| k + j | \$2,054 | | | | | |
| | | | | | | |
| Product Code | Style | Type | Description | Dimens | ions | Weight Cap. |
| 25sq-12 | 25 Square | Frame Typical | 25square - L-Frame 5x2 | Overall | Specific | 350 lbs. |
| 7: 7: 7: 7: | | | zosquare - L-Frame oxz | 125w x 50d | 12.5h | each seat |
| * * * * * | List | | | ı | | |
| | \$3,376 | | | | | |
| | Ψ5,570 | | | | | |
| L-14 | | | | | | |
| K=_14 | | | | | | |
| Product Code | Style | Туре | Description | Dimens | ions | Weight Cap. |
| Product Code 25sq-13 | Style 25 Square | Type Frame Typical | <u> </u> | <u>Dimens</u> Overall | ions Specific | 350 lbs. |
| | | | Description 25square - Frame, 4 square back-to-back | | | |
| | 25 Square | | <u> </u> | Overall | Specific | 350 lbs. |
| | | | <u> </u> | Overall | Specific | 350 lbs. |

| Product Code | Style | Туре | Description | Dimens | ions | Weight Cap. |
|--------------|-----------|---------------|--------------------|-----------|----------|-------------|
| 25sq-14 | 25 Square | Frame Typical | 25square - Z-Frame | Overall | Specific | 350 lbs. |
| | | | zosquare - Z-Frame | 75w x 50d | 12.5h | each seat |

25 Square Frame Typical Options

Base Color Options

STANDARD Powder coated base in standard IOA colors - must specify color 4000CPF Custom powder coated finish upcharge per color - NET

No Upcharge

\$164

25 Square Frame Typical

| Product Code | Style | Туре | Description | Dimens | ions | Weight Cap. |
|--------------|-----------------|---------------|------------------------|-----------|----------|-------------|
| 25sq-15 | 25 Square | Frame Typical | 2Feetuare Frame 2v2 | Overall | Specific | 350 lbs. |
| | List \$1,668 | | 25square - L-Frame 2x2 | 75w x 75d | 12.5h | each seat |

| Product Code | Style | Туре | Description | Dimen | sions | Weight Cap. |
|--------------|-----------|---------------|------------------------|-----------|----------|-------------|
| 25sq-16 | 25 Square | Frame Typical | 25square - L-Frame 2x3 | Overall | Specific | 350 lbs. |
| | | | 235quare - L-Frame 2X3 | 75w x 50d | 12.5h | each seat |
| | List | | | ' | | |
| | \$2,144 | | | | | |

| Product Code | Style | Type | Description | Dimensi | ons | Weight Cap. |
|--|-----------|---------------|-------------------------|-------------|----------|-------------|
| 25sq-17 | 25 Square | Frame Typical | 2Faculare France Av.4 | Overall | Specific | 350 lbs. |
| | | | 25square - L-Frame 4x4 | 100w x 100d | 12.5h | each seat |
| | List | | | • | | |
| | \$3,611 | | | | | |
| | | | | | | |

| Product Code | Style | Type | Description | Dimens | sions | Weight Cap. |
|--------------|-----------|---------------|------------------------|------------|----------|-------------|
| 25sq-18 | 25 Square | Frame Typical | 25square - L-Frame 2x4 | Overall | Specific | 350 lbs. |
| | | | 233quare E Frame 2X4 | 100w x 50d | 12.5h | each seat |
| | liet | | | | | |

| Product Code | Style | Туре | Description | Dimen: | Dimensions | |
|--------------|-----------|---------------|-------------------------|------------|------------|-----------|
| 25sq-19 | 25 Square | Frame Typical | 25square - L-Frame 2x5 | Overall | Specific | 350 lbs. |
| | - | | 255quare - L-Franie 2X5 | 125w x 50d | 12.5h | each seat |
| | List | | | 1 | | |

25 Square Frame Typical Options

Base Color Options

STANDARD Powder coated base in standard IOA colors - must specify color 4000CPF Custom powder coated finish upcharge per color - NET

\$2,054

\$3,376

No Upcharge \$164

25 Square Frame Typical

| Product Code | Style | Туре | Description | Dimensio | Dimensions | |
|--------------|-----------|---------------|---------------------|------------------|------------|-----------|
| 25sq-20 | 25 Square | Frame Typical | 25square - S-Frame | Overall Specific | | 350 lbs. |
| | | | 23square - 3-Franie | 75w x 50d | 12.5h | each seat |
| | List | | | | | |
| [| \$2.314 | | | | | |

| Product Code | Style | Type | Description | Dimens | ions | Weight Cap. |
|--------------|-----------------|---------------|------------------------|-----------|----------|-------------|
| 25sq-21 | 25 Square | Frame Typical | 25square - L-Frame 3x3 | Overall | Specific | 350 lbs. |
| | List \$2,618 | | zosquare - E-Frame 3x3 | 75w x 75d | 12.5h | each seat |

25 Square Frame Typical Options

Base Color Options

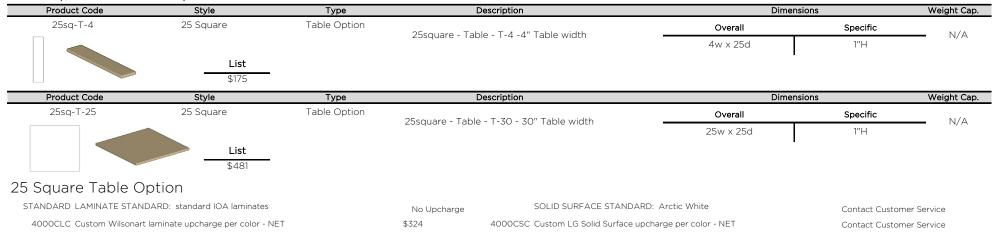
STANDARD Powder coated base in standard IOA colors - must specify color $\,$

No Upcharge

4000CPF Custom powder coated finish upcharge per color - NET

\$164

25 Square Table Option



25 Square Arm Typical

| Prod | uct Code | St | yle | Ту | rpe | | Description | | | | Dime | nsions | | Weight Cap. |
|---------------------|-------------------------|-------------------------|-------------------------|-------------------------|-------------------------|-----------------------------------|-------------------------|-------------------------|-------------------------|-------------------------|-------------------------|-------------------------|-------------------------|-------------------------|
| 25s | sq-A-2 | 25 Sc | quare | Arm T | ypical | 25square | - Arm - 2 - 2" | arm width | | Ove | erall | Spe | ecific | – N/A |
| | | COM require | ment : 1 yds ea | ach no repeat: | s. | 200494.0 | , , , , , , , , | ss | | 2w > | < 25d | 11 | "H | |
| <u>COM</u> | <u>Grade A</u> | <u>Grade B</u> | <u>Grade C</u> | <u>Grade D</u> | <u>Grade E</u> | <u>Grade F</u> | <u>Grade G</u> | <u>Grade H</u> | <u>Grade I</u> | <u>Grade J</u> | <u>Grade K</u> | <u>Grade L</u> | <u>Grade M</u> | <u>Grade N</u> |
| \$289 | \$338 | \$364 | \$391 | \$418 | \$444 | \$471 | \$498 | \$524 | \$551 | \$577 | \$604 | \$631 | \$657 | \$703 |
| Prod | uct Code | St | yle | Ty | pe | | Description | | | | Dime | nsions | | Weight Cap. |
| 25s | q-A-4 | 25 Sc | quare | Arm T | ypical | 25square - Arm - 4 - 4" arm width | | Overall | | Spe | ecific | – N/A | | |
| | | COM require | ment : 1 yds ea | ach no repeat: | S. | | | | | 2w > | 〈 25d | 11 | "H | |
| <u>COM</u> \$342 | <u>Grade A</u> \$388 | <u>Grade B</u> \$414 | <u>Grade C</u> \$441 | <u>Grade D</u> \$468 | <u>Grade E</u> \$494 | <u>Grade F</u> \$521 | <u>Grade G</u> \$548 | <u>Grade H</u> \$574 | <u>Grade I</u> \$601 | <u>Grade J</u> \$627 | <u>Grade K</u> \$654 | <u>Grade L</u> \$681 | <u>Grade M</u> \$707 | <u>Grade N</u> \$753 |
| 25 Squa | are Arm T | ypical Op | tions | | | | | | | | | | | |
| Arm Cap | Options | | | | | | | Accessor | ies | | | | | |
| A25-a2 poly | 25square Poly | cap 2" (per cap) | | | | Contact Custom | ner Service | 4000POP | One 3-prong ou | itlet, no USB - rou | und plug w/pow | er cord | | \$266 |
| A25-a3 poly | 25square Poly | cap 3" (per cap) | | | | Contact Custom | ner Service | 4000USBC-P | One USB-A por | t and One USB-C | Port | | | \$442 |
| A25-a4 poly | 25square Poly | cap 4" (per cap) | | | | Contact Custom | ner Service | | | | | | | |
| A25-a2 SS | 25square Flat s | olid surface arm | caps - Artic Whit | e 2" (per cap) | | Contact Custom | ner Service | | | | | | | |
| 425-a3 SS | 25square Flat s | olid surface arm | caps - Artic Whit | e 3" (per cap) | | Contact Custom | ner Service | | | | | | | |
| A25-a4 SS | 25square Flat s | olid surface arm | caps - Artic Whit | e 4" (per cap) | | Contact Custom | ner Service | | | | | | | |

25 Square Chair Typical

| Produ | ıct Code | St | yle | Ту | pe | | Description | | | | Dime | nsions | | Weight Cap. |
|-----------------------|---------------------------|---------------------------|---------------------------|---------------------------|---------------------------|---------------------------|----------------------------------|---------------------------|---------------------------|---------------------------|---------------------------|---------------------------|---------------------------|---------------------------|
| 25sc | q-C-21 | 25 Sc | quare | Chair ⁻ | ГурісаІ | 25square - | Chair - 21 - 21" | chair width | | | erall | | ecific | - N/A |
| | | COM require | ment : 4 yds e | each no repeat | S. | | | | | 21w : | x 25d | 20 |)"H | |
| COM | Grade A | <u>Grade B</u> | <u>Grade C</u> | <u>Grade D</u> | <u>Grade E</u> | <u>Grade F</u> | <u>Grade G</u> | <u>Grade H</u> | <u>Grade I</u> | <u>Grade J</u> | <u>Grade K</u> | <u>Grade L</u> | <u>Grade M</u> | <u>Grade N</u> |
| \$1,088 | \$1,286 | \$1,390 | \$1,498 | \$1,606 | \$1,710 | \$1,818 | \$1,926 | \$2,030 | \$2,138 | \$2,242 | \$2,350 | \$2,458 | \$2,562 | \$2,746 |
| Produ | ct Code | St | yle | Ty | pe | | Description | | | | Dime | nsions | | Weight Cap. |
| 25sq | _I -C-23 | 25 Sc | quare | Chair ¹ | ГурісаІ | 25cauaro - 1 | Chair - 23 - 23' | chair width | | Ove | erall | Spe | ecific | - N/A |
| | | COM require | ment : 4 yds e | each no repeat | S. | | | | | 23W | x 25d | |)"H | |
| <u>COM</u> \$1,090 | <u>Grade A</u> \$1,288 | Grade B \$1,392 | <u>Grade C</u> \$1,500 | <u>Grade D</u> \$1,608 | <u>Grade E</u> \$1,712 | Grade F \$1,820 | <u>Grade G</u> \$1,928 | <u>Grade H</u> \$2,032 | <u>Grade I</u> \$2,140 | <u>Grade J</u> \$2,244 | <u>Grade K</u> \$2,352 | <u>Grade L</u> \$2,460 | <u>Grade M</u> \$2,564 | <u>Grade N</u> \$2,748 |
| Produ | ıct Code | St | yle | Τ\ | ре | | Description | | | | Dime | nsions | | Weight Cap. |
| | ı-C-25 | | quare | | Гурісаl | | 2000 | | | Ovi | erall | | ecific | Worging Sup. |
| | |) COM require | ment : 4 yds e | each no repeat | s. | 25square - (| Chair - 25 - 25" | chair width | | | x 25d | · |)"H | – N/A |
| COM \$1,215 | Grade A \$1,406 | Grade B \$1,510 | <u>Grade C</u> \$1,618 | Grade D \$1,726 | Grade E \$1,830 | Grade F \$1,938 | <u>Grade G</u> \$2,046 | Grade H \$2,150 | <u>Grade I</u> \$2,258 | Grade J \$2,362 | Grade K \$2,470 | Grade L \$2,578 | Grade M \$2,682 | <u>Grade N</u> \$2,866 |

25 Square Chair Typical Options

25 Square Corner Typical

| Product Code | Sty | /le | Ту | oe . | | Description | | | | Dimer | nsions | | Weight Cap. |
|---------------------------|--------------------------------|---|---|--------------------|--|---------------------------|---------------------------|---------------------------|---------------------------|---------------------------|---------------------------|---------------------------|----------------------|
| 25sq-CNR | 25 Sc | luare | Corner Typical | | 25cquara - Carpar - CNP - Carpar Unit | | | | Ove | erall | Spe | ecific | NI/A |
| | | | | | 25square - Corner - CNR - Corner Unit 25w x 25d 20"H | | |)"H | N/A | | | | |
| | COM requirer | nent : 5 yds ea | ach no repeats | 5. | | | | | | | | | |
| DM Grade A 555 \$1,792 | COM requirer Grade B \$1,922 | nent : 5 yds ea <u>Grade C</u> \$2,057 | ach no repeats <u>Grade D</u> \$2,192 | Grade E \$2,322 | <u>Grade F</u> \$2,457 | <u>Grade G</u> \$2,592 | <u>Grade H</u> \$2,722 | <u>Grade I</u> \$2,857 | <u>Grade J</u> \$2,987 | <u>Grade K</u> \$3,122 | <u>Grade L</u> \$3,257 | <u>Grade M</u> \$3,387 | <u>Grad</u> \$3,6 |

25 Square Corner Typical Options

Accessories

4000POP One 3-prong outlet, no USB - round plug w/power cord \$266 4000USBC-P One USB-A port and One USB-C Port \$442

25 Square Ottoman Typical

| 11000 | uct Code | St | yle | T) | /pe | | Description | | | | Dime | nsions | | Weight Cap. |
|---------------------|-------------------------|---------------------------------|--|--|--------------------------------------|--------------------------------|-----------------------------------|-------------------------|-------------------------|---------------------------|----------------------------------|---------------------------|---------------------------|---------------------------|
| 25sc | q-O-21 | 25 Sc | quare | Ottoma | n Typical | 25square - (| Ottoman - 21 - | 21" Ottoman | | Ove | erall | Spe | ecific | - N/A |
| | | COM require | ment : 2 yds e | ach no repeat | : | | width | | | 21w > | x 25d | 5 | "H | . 47. |
| <u>COM</u> | <u>Grade A</u> | <u>Grade B</u> | <u>Grade C</u> | <u>Grade D</u> | <u>Grade E</u> | <u>Grade F</u> | <u>Grade G</u> | <u>Grade H</u> | <u>Grade I</u> | <u>Grade J</u> | <u>Grade K</u> | <u>Grade L</u> | <u>Grade M</u> | <u>Grade N</u> |
| \$444 | \$549 | \$601 | \$655 | \$709 | \$761 | \$815 | \$869 | \$921 | \$975 | \$1,027 | \$1,081 | \$1,135 | \$1,187 | \$1,279 |
| Produ | uct Code | St | yle | Τչ | /pe | | Description | | | | Dime | nsions | | Weight Cap. |
| 25sc | q-O-23 | 25 Sc | quare | Ottoma | n Typical | 25square - C | ttoman - 23 - | 23" Ottoman | | Ove | erall | Spe | ecific | - N/A |
| | | i | | | | | | | | | | • | | |
| | | COM require | ment : 2 yds e | ach no repeat | S. | | | | | | | | | |
| COM \$451 | <u>Grade A</u> \$555 | COM requires Grade B \$607 | ment : 2 yds e <u>Grade C</u> \$661 | ach no repeat <u>Grade D</u> \$715 | Grade E \$767 | <u>Grade F</u> \$821 | <u>Grade G</u> \$875 | <u>Grade H</u> \$927 | <u>Grade I</u> \$981 | <u>Grade J</u> \$1,033 | <u>Grade K</u> \$1,087 | <u>Grade L</u> \$1,141 | <u>Grade M</u> \$1,193 | <u>Grade N</u> \$1,285 |
| \$451 Produ | \$555 uct Code | Grade B \$607 | Grade C \$661 | Grade D \$715 | <u>Grade E</u> \$767 /pe | | | | | | \$1,087 | | | \$1,285 |
| \$451 Produ | \$555 | Grade B \$607 | Grade C \$661 | Grade D \$715 | Grade E \$767 | \$821 | \$875 Description Ottoman - 25 - | \$927 | | \$1,033 | \$1,087 | \$1,141 ensions | | Weight Cap. |
| \$451 Produ | \$555 uct Code | Grade B \$607 St 25 Sc | Grade C \$661 | Grade D \$715 Ty Ottomai | Grade E \$767 /pe n Typical | \$821 | \$875 Description | \$927 | | \$1,033 Ove | \$1,087 Dime | \$1,141 ensions | \$1,193 | \$1,285 |

25 Square Ottoman Typical Options

25 Square Privacy Panel Option

| Product Code | Style | Туре | Description | Dimen | sions | Weight Cap |
|---------------|---|----------------------|--|-------------------|----------|------------|
| 25sq-PPA-1 | 25 Square | Privacy Panel Option | 25square - Privacy - P25 - Poly | Overall | Specific | N/A |
| | | | 233quare Fillvacy F23 F0ly | 25w x 1"d | 30"H | |
| | List | | | ' | | |
| | \$1,089 | | | | | |
| Product Code | Style | Туре | Description | Dimen | sions | Weight Cap |
| 25sq-PPA-2 | 25 Square | Privacy Panel Option | 05 0.00 | Overall | Specific | |
| | | | 25square - Privacy - P50 - Poly | 50w x 1"d | 30"H | N/A |
| | List | | | ı | | |
| | \$2,050 | | | | | |
| Product Code | Style | Туре | Description | Dimen | sions | Weight Ca |
| 25sq-PPA-3 | 25 Square | Privacy Panel Option | | Overall | Specific | |
| | | | 25square - Privacy - P75 - Poly | 75w x 1"d | 30"H | N/A |
| | List | | | I I | | |
| | \$2,366 | | | | | |
| Product Code | Style | Туре | Description | Dimen | sions | Weight Ca |
| 25sq-PPL-1 | 25 Square | Privacy Panel Option | Description | Overall | Specific | Weight Cu |
| | · | | 25square - Privacy - P30 | 25w x 1"d | 30"H | N/A |
| | l int | | | 2500 X 1 G | 30 11 | |
| | List \$1,282 | | | | | |
| Product Code | Style | Туре | Description | Dimen | ions | Weight Car |
| 25sq-PPL-2 | 25 Square | Privacy Panel Option | Description | Overall | Specific | Weight Cap |
| | | | 25square - Privacy - P50 | 50w x 1"d | 30"H | N/A |
| | Liet | | | Sow XT d | 30 11 | |
| | List \$1,936 | | | | | |
| Product Code | Style | Туре | Description | Dimen | ions | Weight Ca |
| | | | Description | | Specific | Weight Ca |
| 25sq-PPL-3 | 25 Square | Privacy Panel Option | | | | |
| | 25 Square | Privacy Panel Option | 25square - Privacy - P75 | Overall 75w x 1"d | | N/A |
| 25sq-PPL-3 | | Privacy Panel Option | 25square - Privacy - P75 | 75w x 1"d | 30"H | N/A |
| | List | Privacy Panel Option | 25square - Privacy - P75 | | | N/A |
| | List \$2,713 | | 25square - Privacy - P75 | | | — N/A |
| | List | | 25square - Privacy - P75 | | | N/A |
| | List \$2,713 | ons | 25square - Privacy - P75 \$2,050 Laminated 25sq-Ppl-1 | | | N/A |
| Square Privac | List \$2,713 Cy Panel Option Option | ons | | 75w x 1"d | 30"H | N/A |

25 Square Power Option

| Product Code | Style | Type | Description | Dimen | sions | Weight Cap. |
|--------------|---------------|--------------|---|---------|----------|-------------|
| 4000POP | 25 Square | Power Option | One 3-prong outlet, no USB - round plug | Overall | Specific | N/A |
| | List \$257 | | w/power cord | N/A | N/A | — N/A |
| Product Code | Style | Туре | Description | Dimen | sions | Weight Cap. |
| 4000USBC-P | 25 Square | Power Option | One USB-A port and One USB-C Port | Overall | Specific | N/A |
| | | | one odb A port and one odb-c Port | N/A | N/A | — N/A |
| | List | | | | | |

30 Square Frame Typical

| Product Code | Style | Туре | Description | Dimens | Dimensions | |
|--------------|-----------|---------------|----------------------|-----------|------------|-----------|
| 30sq-1 | 30 Square | Frame Typical | 30square - Frame - 1 | Overall | Specific | 350 lbs. |
| | | | SUSQuare - Frame - 1 | 30w x 30d | 12.5h | each seat |
| | List | | | | | |
| | \$540 | | | | | |

| Product Code | Style | Туре | Description | Dimens | ions | Weight Cap. |
|--------------|---------------|---------------|-----------------------------|-----------|----------|-------------|
| 30sq-2 | 30 Square | Frame Typical | ZOcquara - Erama - 2 inlina | Overall | Specific | 350 lbs. |
| | | | 30square - Frame - 2 inline | 60w x 30d | 12.5h | each seat |
| | List \$920 | | | ' | | |

| Product Code | Style | Type | Description | Dimens | ions | Weight Cap. |
|--------------|--------------|---------------|-----------------------------|-----------|----------|-------------|
| 30sq-3 | 30 Square | Frame Typical | ZOSQUARA Frama Ziplina | Overall | Specific | 350 lbs. |
| | | | 30square - Frame - 3 inline | 90w x 30d | 12.5h | each seat |
| | List \$1,666 | | | J | | |

| Product Code | Style | Type | Description | Dimens | ions | Weight Cap. |
|--------------|-----------|---------------|-----------------------------|------------|----------|-------------|
| 30sq-4 | 30 Square | Frame Typical | 30square - Frame - 4 inline | Overall | Specific | 350 lbs. |
| | | | Sosquare - Frame - 4 mille | 120w x 30d | 12.5h | each seat |
| | | | | Į. | | |



List \$2,144

30 Square Frame Typical Options

Base Color Options

STANDARD Powder coated base in standard IOA colors - must specify color 4000CPF Custom powder coated finish upcharge per color - NET

No Upcharge

\$164

30 Square Frame Typical

| Product Code | Style | Type | Description | Dimens | sions | Weight Cap. |
|--------------|-----------|---------------|---|------------|----------|-------------|
| 30sq-5 | 30 Square | Frame Typical | 30square - L-Frame 3x2 | Overall | Specific | 350 lbs. |
| | | | 50square - L-Frame 3x2 | 90w x 60d | 12.5h | each seat |
| | List | | | ı | | |
| | \$2,144 | | | | | |
| | | | | | | |
| Product Code | Style | Туре | Description | Dimens | sions | Weight Cap. |
| 30sq-6 | 30 Square | Frame Typical | 30square - L-Frame 3x3 | Overall | Specific | 350 lbs. |
| 0 0 0 0 0 | | | SOSquare - E-Frame SXS | 90w x 90d | 12.5h | each seat |
| | List | | | ı | | |
| | \$2,618 | | | | | |
| | | | | | | |
| Product Code | Style | Туре | Description | Dimens | sions | Weight Cap. |
| 30sq-7 | 30 Square | Frame Typical | 30square - L-Frame 4x2 | Overall | Specific | 350 lbs. |
| | | | 30square - E-Frame 4X2 | 120w x 60d | 12.5h | each seat |
| | List | | | , | | |
| | \$2,054 | | | | | |
| L_ 14 | | | | | | |
| Product Code | Style | Туре | Description | Dimens | sions | Weight Cap. |
| 30sq-8 | 30 Square | Frame Typical | 30square - Frame, 4 square back-to-back | Overall | Specific | 350 lbs. |
| | | | Sosquare Trame, 4 square back to back | 60w x 60d | 12.5h | each seat |
| | List | | | ' | | |
| | \$1,983 | | | | | |
| | | | | | | |
| Product Code | Style | Type | Description | Dimens | sions | Weight Cap. |
| 30sq-9 | 30 Square | Frame Typical | | Overall | Specific | 350 lbs. |
| 0009 0 | | | 30square - Z-Frame | Overall | Specific | 330 103. |

30 Square Frame Typical Options

Base Color Options

STANDARD Powder coated base in standard IOA colors - must specify color 4000CPF Custom powder coated finish upcharge per color - NET

List

No Upcharge

\$164

Back to Index

each seat

12.5h

90w x 60d

30 Square Frame Typical

| Product Code | Style | Туре | Description | Dimens | ions | Weight Cap. |
|--------------|-----------|---------------|-----------------------------|-------------|----------|-------------|
| 30sq-10 | 30 Square | Frame Typical | 30square - L-Frame 2x2 | Overall | Specific | 350 lbs. |
| | | | SOSquare - L-Frame 2x2 | 90w x 90d | 12.5h | each seat |
| | List | | | | | |
| | \$1,668 | | | | | |
| | | | | | | |
| Product Code | Style | Туре | Description | Dimens | ions | Weight Cap. |
| 30sq-11 | 30 Square | Frame Typical | ZOROWANA I France 4v4 | Overall | Specific | 350 lbs. |
| | | | 30square - L-Frame 4x4 | 120w x 120d | 12.5h | each seat |
| | List | | | ' | | |
| | \$3,611 | | | | | |
| | | | | | | |
| Product Code | Style | Туре | Description | Dimens | ions | Weight Cap. |
| 30sq-12 | 30 Square | Frame Typical | 70cquara Frama 6 inlina | Overall | Specific | 350 lbs. |
| | | | 30square - Frame - 6 inline | 180w x 30d | 12.5h | each seat |
| | List | | | , | | |
| | \$3,093 | | | | | |
| | | | | | | |
| | | | | | | |

| Product Code | Style | Type | Description | Dimens | sions | Weight Cap. |
|--------------|-----------|---------------|------------------------------|------------|----------|-------------|
| 30sq-13 | 30 Square | Frame Typical | 30square - Frame - 5 inline | Overall | Specific | 350 lbs. |
| | | | 50square - Frame - 5 iniline | 150w x 30d | 12.5h | each seat |
| | List | | | ı | | |

| Product Code | Style | Туре | Description | Dimensi | ons | Weight Cap. |
|--------------|-----------------|---------------|------------------------|------------|----------|-------------|
| 30sq-14 | 30 Square | Frame Typical | ZOcquaro II. Eramo 5v2 | Overall | Specific | 350 lbs. |
| | | | 30square - L-Frame 5x2 | 150w x 60d | 12.5h | each seat |
| | List \$3,376 | | | , | | |

30 Square Frame Typical Options

Base Color Options

STANDARD Powder coated base in standard IOA colors - must specify color 4000CPF Custom powder coated finish upcharge per color - NET

\$2,660

No Upcharge

\$164

30 Square Frame Typical

| Product Code | Style | Type | Description | Dimensi | ons | Weight Cap. |
|--------------|-----------|---------------|------------------------|------------|----------|-------------|
| 30sq-15 | 30 Square | Frame Typical | 30square - L-Frame 2x5 | Overall | Specific | 350 lbs. |
| | | | 30square - L-Frame 2x5 | 150w x 60d | 12.5h | each seat |
| | List | | | • | | |
| | \$3,376 | | | | | |

| Product Code | Style | Туре | Description | Dimensi | ons | Weight Cap. |
|--------------|--------------|---------------|------------------------|-------------|----------|-------------|
| 30sq-16 | 30 Square | Frame Typical | 30square - L-Frame 4x5 | Overall | Specific | 350 lbs. |
| | List \$4,025 | | Susquare - E-Frame 4X3 | 150w x 120d | 12.5h | each seat |

| Product Code | Style | Туре | Description | Dimen | isions | Weight Cap. |
|--------------|-----------|---------------|-----------------------------|------------|----------|-------------|
| 30sq-17 | 30 Square | Frame Typical | 30square - Frame - 7 inline | Overall | Specific | 350 lbs. |
| | | | Sosquare - Frame - 7 mille | 210w x 30d | 12.5h | each seat |

| List | |
|---------|--|
| \$4,585 | |

| Product Code | Style | Type | Description | Dimens | ons | Weight Cap. |
|--------------|-----------|---------------|------------------------|-----------|----------|-------------|
| 30sq-18 | 30 Square | Frame Typical | ZOSQUARO I Framo 2v7 | Overall | Specific | 350 lbs. |
| | | | 30square - L-Frame 2x3 | 90w x 60d | 12.5h | each seat |
| | List | | | I | | |
| | \$2,144 | | | | | |

| Product Code | Style | Type | Description | Dimens | Dimensions | | | | |
|--------------|---------------------|---------------|------------------------|-----------|------------|-----------|--|--|--|
| 30sq-19 | 30 Square | Frame Typical | 70000000 L Evenso 707 | Overall | Specific | 350 lbs. | | | |
| | List \$2,618 | | 30square - L-Frame 3x3 | 90w x 90d | 12.5h | each seat | | | |


30 Square Frame Typical Options

Base Color Options

STANDARD Powder coated base in standard IOA colors - must specify color 4000CPF Custom powder coated finish upcharge per color - NET

No Upcharge \$164

30 Square Frame Typical



30 Square Frame Typical Options

Base Color Options

STANDARD Powder coated base in standard IOA colors - must specify color
4000CPF Custom powder coated finish upcharge per color - NET

No Upcharge

\$164

30 Square Arm Typical

| Produ | Product Code Style | | Ту | rpe | | Description | | | | | Weight Cap. | | | |
|---|--|---|-------------------------|---------------------------------------|-------------------------|--|--|-------------------------|--------------------------------|-------------------------|-------------------------|-------------------------|-------------------------|-------------------------|
| 30s | 30sq-A-3 30 Square | | quare | Arm T | ypical | 30square | - Arm - 3 - 3" a | arm width | | | erall | | cific | – N/A |
| | | | | | | | | | | 3w x | : 30d | 11 | "H | |
| Ш | | COM requirer | ment : 1 yds ea | ach no repeat: | S. | | | | | | | | | |
| <u>COM</u> \$289 | <u>Grade A</u> \$338 | <u>Grade B</u> \$364 | <u>Grade C</u> \$391 | <u>Grade D</u> \$418 | <u>Grade E</u> \$444 | <u>Grade F</u> \$471 | <u>Grade G</u> \$498 | <u>Grade H</u> \$524 | <u>Grade I</u> \$551 | <u>Grade J</u> \$577 | <u>Grade K</u> \$604 | Grade L \$631 | <u>Grade M</u> \$657 | <u>Grade N</u> \$703 |
| Produ | uct Code | St | yle | Ту | ре | | Description | | | | Dime | nsions | | Weight Cap. |
| 30s | q-A-6 | 30 Sc | quare | Arm T | ypical | 70cauaro | Arm 6 6" | arm width | | Ove | erall | Spe | cific | - N/A |
| | | | | | | 30square - Arm - 6 - 6" arm width | | | 6w x 30d | | 11″H | | - N/A | |
| | | COM requirer | ment : 1 yds ea | ach no repeat: | S. | | | | | | | | | |
| COM | <u>Grade A</u> | <u>Grade B</u> | <u>Grade C</u> | <u>Grade D</u> | <u>Grade E</u> | <u>Grade F</u> | <u>Grade G</u> | <u>Grade H</u> | <u>Grade I</u> | <u>Grade J</u> | <u>Grade K</u> | <u>Grade L</u> | <u>Grade M</u> | <u>Grade N</u> |
| \$342 | \$388 | \$414 | \$441 | \$468 | \$494 | \$521 | \$548 | \$574 | \$601 | \$627 | \$654 | \$681 | \$707 | \$753 |
| | uct Code | | yle | | pe . | | Description | | | | Dime | nsions | | Weight Cap. |
| 30s | sq-A-9 | 30 Square Arm Typical | | | 30square | - Arm - 9 - 9" | arm width | | | erall | Specific | | - N/A | |
| | | COM requirer | ment : 1 yds ea | ach no repeat: | s. | | | | | 9w x | 30d | 11 | "H | |
| сом | Grade A | Grade B | <u>Grade C</u> \$441 | <u>Grade D</u> \$468 | <u>Grade E</u> \$494 | <u>Grade F</u> \$521 | <u>Grade G</u> \$548 | <u>Grade H</u> \$574 | <u>Grade I</u> \$601 | <u>Grade J</u> \$627 | <u>Grade K</u> \$654 | <u>Grade L</u> \$681 | <u>Grade M</u> \$707 | <u>Grade N</u> \$753 |
| \$342 | \$388 | \$414 | T | | | + | | | ΨΟΟ. | | | | | |
| \$342 | | | | | | ** | | | Ψ001 | | | | | |
| ^{\$342} 30 Squa | are Arm T | | | | | *** | | Accessori | | | | | | |
| \$342 30 Squa Arm Cap | are Arm T | | | | | Contact Custom | | Accessori | | | und plug w/powe | er cord | | \$266 |
| \$342 30 Squa Arm Cap 30sq-poly3 | are Arm To Options 30square Poly | ypical Op | | · · · · · · · · · · · · · · · · · · · | | | er Service | Accessori 4000POP | es | tlet, no USB - rou | | er cord | | \$266 \$442 |
| \$342 30 Squa Arm Cap 30sq-poly3 30sq-poly6 | Options 30square Poly (| ypical Op | | | | Contact Custom | er Service er Service | Accessori 4000POP | es One 3-prong ou | tlet, no USB - rou | | er cord | | |
| \$342 30 Squa Arm Cap 30sq-poly3 30sq-poly6 30sq-poly9 | Options 30square Poly of 30square Poly o | ypical Op | tions | | | Contact Custom | ier Service ier Service ier Service | Accessori 4000POP | es One 3-prong ou | tlet, no USB - rou | | er cord | | |
| ^{\$342} 30 Squa | Options Option | ypical Op cap 3" (per cap) cap 6" (per cap) | caps - Artic Whit | e 3" (per cap) | | Contact Custom Contact Custom Contact Custom | er Service er Service er Service er Service | Accessori 4000POP | es One 3-prong ou | tlet, no USB - rou | | er cord | | |

30 Square Chair Typical

| Produ | ıct Code | St | yle | Ty | /pe | | Description | | | Dimensions | | | | Weight Cap. |
|-----------------------|---------------------------|----------------------------------|---------------------------|---------------------------|---|---|---|---------------------------|----------------------------------|---------------------------|---------------------------|---------------------------|---------------------------|---------------------------|
| 30sc | q-C-21 | 30 S | quare | Chair ⁻ | Typical | 30square - | 30square - Chair - 21 - 21" chair width | | | | erall x 30d | Specific 20"H | | - N/A |
| | | COM require | ment : 4 yds e | each no repeat | ts. | | | | | | | I | | |
| <u>COM</u> \$1,088 | <u>Grade A</u> \$1,286 | <u>Grade B</u> \$1,390 | <u>Grade C</u> \$1,498 | <u>Grade D</u> \$1,606 | <u>Grade E</u> \$1,710 | <u>Grade F</u> \$1,818 | <u>Grade G</u> \$1,926 | <u>Grade H</u> \$2,030 | <u>Grade I</u> \$2,138 | <u>Grade J</u> \$2,242 | <u>Grade K</u> \$2,350 | <u>Grade L</u> \$2,458 | <u>Grade M</u> \$2,562 | <u>Grade N</u> \$2,746 |
| Produ | uct Code | St | yle | Ty | /ре | | Description | | | | Dime | nsions | | Weight Cap. |
| 30sc | q-C-24 | 30 S | quare | Chair Typical | | | | | | Ove | erall | Spe | cific | |
| | | | | | 30square - Chair - 24 - 24" chair width | | | | 24w x 30d | | 20"H | | ■ N/A | |
| | | COM require | ment : 4 yds e | each no repeat | ts. | | | | | | | | | |
| <u>COM</u> \$1,090 | <u>Grade A</u> \$1,288 | <u>Grade B</u> \$1,392 | <u>Grade C</u> \$1,500 | Grade D \$1,608 | <u>Grade E</u> \$1,712 | <u>Grade F</u> \$1,820 | <u>Grade G</u> \$1,928 | <u>Grade H</u> \$2,032 | <u>Grade I</u> \$2,140 | <u>Grade J</u> \$2,244 | <u>Grade K</u> \$2,352 | <u>Grade L</u> \$2,460 | <u>Grade M</u> \$2,564 | <u>Grade N</u> \$2,748 |
| Produ | uct Code | St | yle | Ty | /ре | | Description | | | Dimensions | | | | Weight Cap. |
| 30sc | q-C-27 | 30 Square | | Chair Typical | | 30square - Chair - 27 - 27" chair width | | | | Overall | | Specific | | – N/A |
| | | COM require | ment : 4 yds e | each no repeat | ts. | sosquare - | Cfidir - 27 - 27 | chair width | | 27w | x 30d | 20 |)"H | - N/A |
| COM | Grade A | Grade B | Grade C | Grade D | <u>Grade E</u> | Grade F | <u>Grade G</u> | <u>Grade H</u> | <u>Grade I</u> | <u>Grade J</u> | <u>Grade K</u> | <u>Grade L</u> | <u>Grade M</u> | <u>Grade N</u> |
| \$1,121 | \$1,318 | \$1,422 | \$1,530 | \$1,638 | \$1,742 | \$1,850 | \$1,958 | \$2,062 | \$2,170 | \$2,274 | \$2,382 | \$2,490 | \$2,594 | \$2,778 |
| | ıct Code | | yle | | /pe | 1 7 | Description | . ,,,, | | . , | | nsions | . , , | Weight Cap. |
| - | a-C-30 | | quare | | Typical | | Description | | | Ove | erall | | cific | Weight Cup. |
| | | COM requirement : 4 yds o | | | 30square - Cl | | Chair - 30 - 30 | " chair width | | | x 30d | |)"H | – N/A |
| <u>COM</u> \$1,215 | <u>Grade A</u> \$1,406 | Grade B \$1,510 | <u>Grade C</u> \$1,618 | <u>Grade D</u> \$1,726 | Grade E \$1,830 | <u>Grade F</u> \$1,938 | <u>Grade G</u> \$2,046 | <u>Grade H</u> \$2,150 | <u>Grade I</u> \$2,258 | <u>Grade J</u> \$2,362 | Grade K \$2,470 | <u>Grade L</u> \$2,578 | <u>Grade M</u> \$2,682 | <u>Grade N</u> \$2,866 |

30 Square Chair Typical Options

30 Square Corner Typical

4000USBC-P One USB-A port and One USB-C Port

| Produ | Product Code Style | | Type Description | | | | | | | Weight Cap. | | | | |
|-----------------------|---------------------------|---------------------------|---------------------------|---------------------------|---------------------------|--------------------------------------|---------------------------|----------------------------------|---------------------------|---------------------------|---------------------------|----------------------------------|---------------------------|---------------------------|
| 30sq-CNR | | 30 Square | | Corner | Typical | 30square - i | Corner - CNR - | Corner Unit | | Ove | erall | Specific | | – N/A |
| | | COM requirer | ment : 5 yds e | ach no repeat | s. | Sosquare | COME CITY | COME OTHE | | 30w | x 30d | 20 |)"H | 14// |
| COM | Grade A | <u>Grade B</u> | <u>Grade C</u> | Grade D | <u>Grade E</u> | <u>Grade F</u> | Grade G | Grade H | <u>Grade I</u> | <u>Grade J</u> | <u>Grade K</u> | <u>Grade L</u> | <u>Grade M</u> | <u>Grade N</u> |
| \$1,555 | \$1,792 | \$1,922 | \$2,057 | \$2,192 | \$2,322 | \$2,457 | \$2,592 | \$2,722 | \$2,857 | \$2,987 | \$3,122 | \$3,257 | \$3,387 | \$3,617 |
| Produ | ct Code | St | yle | Ту | pe | | Description | | | | Dime | nsions | | Weight Cap |
| 30sq-C | NR-LSF | 30 Square | | Corner Typical | | 30square - Corner - CNR-LSF - Corner | | | | Overall | | Specific | | – N/A |
| | | COM require | ment : 5 yds e | ach no repeat | s. | Un | it Left Side Fac | ing | | 30w | x 30d | 20 |)"H | <u> </u> |
| <u>COM</u> \$1,628 | Grade A \$1,861 | Grade B \$1,991 | Grade C \$2,126 | Grade D \$2,261 | Grade E \$2,391 | <u>Grade F</u> \$2,526 | Grade G \$2,661 | Grade H \$2,791 | <u>Grade I</u> \$2,926 | <u>Grade J</u> \$3,056 | Grade K \$3,191 | <u>Grade L</u> \$3,326 | <u>Grade M</u> \$3,456 | <u>Grade N</u> \$3,686 |
| Produ | ct Code | St | yle | Ту | pe | | Description | | | | Dime | nsions | | Weight Cap |
| 30sq-C | NR-RSF | 30 Square | | Corner | Typical | 30square - Corner - CNR-RSF - Corner | | | | Overall | | Specific | | |
| | | COM require | ment : 5 vds e | ach no repeat | c | Unit Right Side Facing | | | 30w x 30d | | 20"H | | – N/A | |
| COM | Crada A | · | • | · | | Crada F | Crado C | Cradall | Cundal | Crada | Cradal | Cuadal | Crada M | Crada N |
| COM \$1,628 | Grade A \$1,861 | Grade B \$1,991 | Grade C \$2,126 | Grade D \$2,261 | <u>Grade E</u> \$2,391 | <u>Grade F</u> \$2,526 | Grade G \$2,661 | <u>Grade H</u> \$2,791 | <u>Grade I</u> \$2,926 | <u>Grade J</u> \$3,056 | Grade K \$3,191 | <u>Grade L</u> \$3,326 | <u>Grade M</u> \$3,456 | <u>Grade N</u> \$3,686 |
| Accessor | ies | Typical (| Options | er cord | | \$266 | | | | | | | | |

\$442

30 Square Love Seat Typical

| Produ | ct Code | St | Style Type Description | | | | | | | | | Weight Cap. | | |
|-----------------------|---------------------------|-----------------------------|-----------------------------|----------------------------------|---------------------------|---------------------------|----------------------------------|---------------------------|---------------------------|---------------------------|---------------------------|---------------------------|---------------------------|---------------------------|
| 30sq-L | 30sq-LOVE-48 3 | | 30 Square Love Seat Typical | | at Typical | 30square - (| Chair - 48 - 48' | " chair width | | Ove | erall | Specific | | — N/A |
| | |) COM requirer | ment : 8 yds e | ach no repeat | s. | | | | | 48w | x 30d | 20 |)"H | ., |
| <u>COM</u> | <u>Grade A</u> | <u>Grade B</u> | <u>Grade C</u> | <u>Grade D</u> | <u>Grade E</u> | <u>Grade F</u> | <u>Grade G</u> | <u>Grade H</u> | <u>Grade I</u> | <u>Grade J</u> | <u>Grade K</u> | <u>Grade L</u> | <u>Grade M</u> | <u>Grade N</u> |
| \$2,349 | \$2,736 | \$2,944 | \$3,160 | \$3,376 | \$3,584 | \$3,800 | \$4,016 | \$4,224 | \$4,440 | \$4,648 | \$4,864 | \$5,080 | \$5,288 | \$5,656 |
| Produ | ct Code | St | yle | Ту | pe | | Description | | | | Dime | nsions | | Weight Cap. |
| 30sq-L | OVE-54 | 30 Square Love Seat Typical | | 30square - i | Chair - 54 - 54' | " chair width | | Overall | | Specific | | – N/A | | |
| | | COM requirer | ment : 8 yds e | ach no repeat | S. | | | | | 54W | x 30d | 20 | "H | |
| COM \$2,353 | <u>Grade A</u> \$2,740 | <u>Grade B</u> \$2,948 | <u>Grade C</u> \$3,164 | <u>Grade D</u> \$3,380 | <u>Grade E</u> \$3,588 | <u>Grade F</u> \$3,804 | <u>Grade G</u> \$4,020 | <u>Grade H</u> \$4,228 | <u>Grade I</u> \$4,444 | <u>Grade J</u> \$4,652 | <u>Grade K</u> \$4,868 | <u>Grade L</u> \$5,084 | <u>Grade M</u> \$5,292 | <u>Grade N</u> \$5,660 |
| | ct Code | | yle | - | pe | | Description | | | | Dime | nsions | | Weight Cap. |
| 30sq-L | .OVE-57 | 30 Sc | quare | Love Sea | nt Typical | 30square - | Chair - 57 - 57' | ' chair width | | Overall | | Spe | cific | - N/A |
| | | COM requirer | ment : 8 yds e | ach no repeat | s. | cooquare | ond o, o, | ond. Wat. | | 57w | x 30d | 20 |)"H | .,,,, |
| <u>COM</u> \$2,423 | <u>Grade A</u> \$2,806 | Grade B \$3,014 | <u>Grade C</u> \$3,230 | Grade D \$3,446 | Grade E \$3,654 | Grade F \$3,870 | Grade G \$4,086 | <u>Grade H</u> \$4,294 | <u>Grade I</u> \$4,510 | Grade J \$4,718 | <u>Grade K</u> \$4,934 | <u>Grade L</u> \$5,150 | <u>Grade M</u> \$5,358 | <u>Grade N</u> \$5,726 |

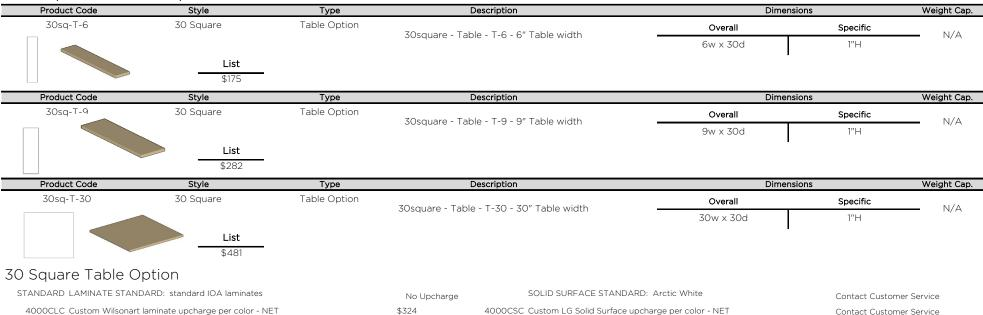
30 Square Love Seat Typical Options

30 Square Ottoman Typical

| Produ | ct Code | St | yle | Ту | rpe | | Description | | | | Dime | nsions | | Weight Cap. |
|---------------------|--|------------------------------------|-------------------------|-------------------------|--------------------------------|--------------------------------|-------------------------|--------------------------------|---------------------------|----------------------------------|---------------------------|---------------------------|----------------------------------|---------------------------|
| 30sq | q-O-21 | 30 S | quare | Ottomar | n Typical | 30square - | Ottoman - 21 - | 21" Ottoman | | Ove | erall | Spe | cific | - N/A |
| | | | | | | | width | | | 21w : | x 30d | 5 | "H | - 10/A |
| | | COM require | ment : 2 yds e | ach no repeat | | | | | | | | | | |
| <u>COM</u> \$444 | <u>Grade A</u> \$549 | Grade B \$601 | <u>Grade C</u> \$655 | <u>Grade D</u> \$709 | <u>Grade E</u> \$761 | <u>Grade F</u> \$815 | <u>Grade G</u> \$869 | <u>Grade H</u> \$921 | <u>Grade I</u> \$975 | <u>Grade J</u> \$1,027 | <u>Grade K</u> \$1,081 | <u>Grade L</u> \$1,135 | <u>Grade M</u> \$1,187 | <u>Grade N</u> \$1,279 |
| Produ | ıct Code | St | yle | Ту | rpe | | Description | | | | Dime | nsions | | Weight Cap. |
| 30sq- | -0-24 | 30 S | quare | Ottomar | n Typical | 30square - 0 | Ottoman - 24 - | 24" Ottoman | | Ove | erall | Spe | cific | |
| | | | | | | | width | | | 24w | x 30d | 5 | "H | - N/A |
| | | COM requirement : 2 yds each no re | | | ·S. | | | | | | | I | | |
| COM | <u>Grade A</u> | | - | • | Grade E | <u>Grade F</u> | Grade G | Grade H | <u>Grade I</u> | Grade J | Grade K | <u>Grade L</u> | Grade M | Grade N |
| <u>COM</u> \$451 | \$555 | \$607 | \$661 | \$715 | \$767 | \$821 | \$875 | \$927 | \$981 | \$1,033 | \$1,087 | \$1,141 | \$1,193 | \$1,285 |
| | ict Code | | yle | Ту | 'ne | · | Description | · | · | | | nsions | | Weight Cap. |
| | 1-O-27 | | quare | | n Typical | 30square - (| Ottoman - 27 - | 27" Ottoman | | Ov | erall | | cific | |
| | | | | | | 303quare (| width | 27 Ottoman | | | x 30d | | "H | - N/A |
| | | | | | | | | | | 27 ** | х оса | l | | |
| | | | | | | | | | | | | | | |
| | | COM require | ment : 2 yds e | ach no repeat | S. | | | | | | | | | |
| COM | <u>Grade A</u> | <u>Grade B</u> | <u>Grade C</u> | <u>Grade D</u> | <u>Grade E</u> | <u>Grade F</u> | <u>Grade G</u> | <u>Grade H</u> | <u>Grade I</u> | <u>Grade J</u> | <u>Grade K</u> | <u>Grade L</u> | <u>Grade M</u> | <u>Grade N</u> |
| \$475 | \$578 | \$630 | \$684 | \$738 | \$790 | \$844 | \$898 | \$950 | \$1,004 | \$1,056 | \$1,110 | \$1,164 | \$1,216 | \$1,308 |
| Produ | ıct Code | St | yle | Ту | rpe | | Description | | | | Dime | nsions | | Weight Cap. |
| 30sq- | -0-30 | 30 S | quare | Ottomar | n Typical | 30square - C | Ottoman - 30 - | 30" Ottoman | | Ove | erall | Spe | cific | - N/A |
| | COM requirement : 2 yds each no repeats. | | | s. | | width | | | 30w | x 30d | 5 | "H | - N/A | |
| <u>COM</u> \$479 | <u>Grade A</u> \$582 | <u>Grade B</u> \$634 | <u>Grade C</u> \$688 | <u>Grade D</u> \$742 | <u>Grade E</u> \$794 | <u>Grade F</u> \$848 | <u>Grade G</u> \$902 | <u>Grade H</u> \$954 | <u>Grade I</u> \$1,008 | <u>Grade J</u> \$1,060 | <u>Grade K</u> \$1,114 | <u>Grade L</u> \$1,168 | <u>Grade M</u> \$1,220 | <u>Grade N</u> \$1,312 |

30 Square Ottoman Typical Options

30 Square Table Option



30 Square Privacy Panel Option

| Product Code | Style | Type | | Description | | Dimensions | | Weight Cap. |
|----------------------------|--|---------------------------|---------|-----------------------------|---------------------------------------|------------|----------|----------------|
| 30sq-PPA-1 | 30 Square | Privacy Panel Option | 70 | D.: | Overall | | Specific | N1/A |
| | | | 3USQL | uare - Privacy - P30 - Poly | 30w x 1"d | | 30"H | N/A |
| | List | | | | | | | |
| | \$1,089 | | | | | | | |
| Product Code | Style | Туре | | Description | | Dimensions | | Weight Cap. |
| 30sq-PPA-2 | 30 Square | Privacy Panel Option | 30saı | uare - Privacy - P60 - Poly | Overall | | Specific | N/A |
| | | | 30390 | date trivacy 100 foly | 60w x 1"d | | 30"H | |
| | List | | | | | | | |
| | \$2,050 | | | | | | | |
| Product Code | Style | Туре | | Description | | Dimensions | | Weight Cap. |
| 30sq-PPA-3 | 30 Square | Privacy Panel Option | | | Overall | | Specific | |
| | | | 30squ | uare - Privacy - P90 - Poly | 90w x 1"d | | 30"H | N/A |
| | List | | | | | ı | | |
| | \$2,366 | | | | | | | |
| Product Code | Style | Туре | | Description | | Dimensions | | Weight Cap. |
| 30sq-PPL-1 | 30 Square | Privacy Panel Option | | · | Overall | | Specific | |
| | | | 30 | square - Privacy - P30 | 30w x 1"d | | 30"H | N/A |
| | Liet | | | | 30 W X 1 G | ı | 00 11 | |
| | List \$1,282 | | | | | | | |
| Product Code | Style | Туре | | Description | | Dimensions | | Weight Cap. |
| 30sq-PPL-2 | 30 Square | Privacy Panel Option | | Description | Overall | Dimensions | Specific | Weight Cap. |
| | and the second s | | 30 | square - Privacy - P60 | 60w x 1"d | | 30"H | N/A |
| | | | | | oow x i d | l | 30 11 | |
| | List | | | | | | | |
| | \$1,936 | _ | | | | | | |
| Product Code 30sq-PPL-3 | Style 30 Square | Type Privacy Panel Option | | Description | | Dimensions | | Weight Cap. |
| 305Q-PPL-3 | 30 Square | Privacy Parier Option | 30 | square - Privacy - P90 | Overall | <u> </u> | Specific | N/A |
| | | | | | 90w x 1"d | | 30"H | |
| | List | | | | | | | |
| | \$2,713 | | | | | | | |
| Square Priva | cy Panel Option Option | ons | | | | | | |
| Acrylic 30sq-Ppa-1 | Single wide panel for a single chair | | \$2,050 | Laminated 30sq-Ppl-1 | Single wide panel for a single chair | | \$1,282 | |
| 30sq-Ppa-2 | Double wide panel for 2 joined chair | s | \$2,366 | 30sq-Ppl-2 | Double wide panel for 2 joined chairs | | \$1,936 | |
| 30sq-Ppa-3 | Triple wide panel for 3 joined chairs | | \$2,366 | 30sq-Ppl-3 | Triple wide panel for 3 joined chairs | | \$2,713 | |
| | | | | | | | | Back to Inde |
| | | | | | | | | 2001. 00 11100 |

30 Square Power Option

| Product Code | Style | Type | Description | Dimer | nsions | Weight Cap. |
|--------------|-----------------------|--------------|---|---------|----------|-------------|
| 4000POP | 30 Square | Power Option | One 3-prong outlet, no USB - round plug | Overall | Specific | NI/A |
| | List | | w/power cord | N/A | N/A | N/A |
| Product Code | \$266 Style | Туре | Description | Dimer | nsions | Weight Cap |
| 4000USBC-P | 30 Square | Power Option | One USB-A port and One USB-C Port | Overall | Specific | N/A |
| | | | One USB-A port and One USB-C Port | N/A | N/A | — N/A |
| | List | | | • | | |
| | \$442 | | | | | |

Capri Lounge

| Produ | ct Code | Styl | le | Туј | pe | | Description | | | | Dime | nsions | | Weight Cap. |
|--------------|----------------|---------------------|-------------------|----------------|------------------|----------------|----------------------|---|------------------|---------------------------|------------------|------------------|----------------|-------------------|
| 703 | 3-0 | Сар | ori | Lour | nge | | Cinala Caati | | | Ove | erall | Spe | cific | 750 lle - |
| | | | | | | | Single Section | | | 28w x 26 | d x 30.5h | sh: 17.5 | 5 sd: 19 | – 350 lbs. |
| | | COM requirem | nent : 3 yds e | ach no repea | ats. | | | | | | | | | |
| <u>COM</u> | <u>Grade A</u> | <u>Grade B</u> | <u>Grade C</u> | <u>Grade D</u> | <u>Grade E</u> | <u>Grade F</u> | <u>Grade G</u> | <u>Grade H</u> | <u>Grade I</u> | <u>Grade J</u> | <u>Grade K</u> | <u>Grade L</u> | <u>Grade M</u> | <u>Grade N</u> |
| \$3,565 | \$3,760 | \$3,838 | \$3,919 | \$4,000 | \$4,078 | \$4,159 | \$4,240 | \$4,318 | \$4,399 | \$4,477 | \$4,558 | \$4,639 | \$4,717 | \$4,855 |
| Produ | ct Code | Styl | le | Туј | ре | | Description | | | | Dime | nsions | | Weight Cap. |
| 703- | O-NP | Сар | ori | Lour | nge | Sino | gle Section - No P | anol | | Ove | erall | Spe | cific | – 350 lbs. |
| Land | | | | | | SIIIÇ | gie Section - No P | ariei | | 28w x 26 | d x 30.5h | sh: 17.5 | sd: 19 | – 330 lbs. |
| | | | | | | | | | | | | | | |
| | | COM requirem | nent : 5 yds e | ach no repea | ats. | | | | | | | | | |
| <u>COM</u> | Grade A | Grade B | Grade C | Grade D | Grade E | Grade F | Grade G | Grade H | Grade I | Grade J | Grade K | Grade L | Grade M | Grade N |
| \$3,086 | \$3,411 | \$3,541 | \$3,676 | \$3,811 | \$3,941 | \$4,076 | \$4,211 | \$4,341 | \$4,476 | \$4,606 | \$4,741 | \$4,876 | \$5,006 | \$5,236 |
| Produ | ct Code | Styl | le | Туј | ре | | Description | | | | Dime | nsions | | Weight Cap. |
| 70 | 13-1 | Сар | ori | Lour | nge | | Double Section | | | Ove | erall | Spe | cific | – 350 lbs. |
| | | | | | | | Bodbie Section | | | 42.5w x 2 | 6d x 30.5h | sh: 17.5 | sd: 19 | 000 100. |
| | | | | | | | | | | | | - | | |
| | | COM requirem | nent : 6 yds e | each no repea | ats. | | | | | | | | | |
| COM | Grade A | Grade B | Grade C | Grade D | Grade E | Grade F | <u>Grade G</u> | Grade H | Grade I | Grade J | Grade K | Grade L | Grade M | Grade N |
| \$4,324 | \$4,714 | \$4,870 | \$5,032 | \$5,194 | \$5,350 | \$5,512 | \$5,674 | \$5,830 | \$5,992 | \$6,148 | \$6,310 | \$6,472 | \$6,628 | \$6,904 |
| Capri Lo | ounge Op | otions | | | | | | | | | | | | |
| Arm Optio | | | | | | | | Leg Opt | ions | | | | | |
| = | Divider arm | | | | | | \$354 | STANDARD | Powder coated | base in IOA stan | dard colors - mu | st specify color | | No Upcharge |
| 703FA | | ully upholstered ar | | | he end of the se | eating. | \$728 | 4000CPF | Custom powder | coated finish up | charge per color | - NET | | \$164 |
| | COM requireme | nt: 2 yds. w/o repe | eats or split fab | rics | | | | 4700-SSL | Brushed stainles | ss steel legs -per | unit | | | \$375 |
| | | | | | | | | Accesso | ries | | | | | |
| Trim Option | ons | | | | | | | , ,,,,,,,,,,,,,,,,,,,,,,,,,,,,,,,,,,,,, | | | | | | |
| • | | rd IOA laminates | | | | | No Upcharge | | One 3-prong ou | tlet, no USB - rou | und plug w/powe | er cord | | \$266 |
| LAMINATE STA | NDARD: standa | rd IOA laminates | er color - NET | | | | No Upcharge \$324 | 4000POP | | | | er cord | | \$266 \$442 |

Capri Lounge

| Produ | ıct Code | St | yle | Ту | pe | | Description | | | | Dime | nsions | | Weight Cap. |
|--|---|--|--|---------------------------------|---------------------------|----------------------------------|---|--|--|--|---|---|----------------------------|---|
| 703 | I-I-NP | Ca | pri | Lou | nge | Davi | ble Section - No I | Danal | | Ove | erall | Spe | ecific | — 350 lbs. |
| | | | | | | Dou | pie Section - No i | zanei | | 42.5w x 2 | 6d x 30.5h | sh: 17.5 | 5 sd: 19 | |
| | | COM requirer | ment : 7 yds e | each no repea | ats. | | | | | | | | | |
| <u>COM</u> | <u>Grade A</u> | <u>Grade B</u> | <u>Grade C</u> | <u>Grade D</u> | <u>Grade E</u> | <u>Grade F</u> | <u>Grade G</u> | <u>Grade H</u> | <u>Grade I</u> | <u>Grade J</u> | <u>Grade K</u> | <u>Grade L</u> | <u>Grade M</u> | <u>Grade N</u> |
| \$3,614 | \$4,069 | \$4,251 | \$4,440 | \$4,629 | \$4,811 | \$5,000 | \$5,189 | \$5,371 | \$5,560 | \$5,742 | \$5,931 | \$6,120 | \$6,302 | \$6,624 |
| Produ | ıct Code | St | yle | Ту | pe | | Description | | | | Dime | nsions | | Weight Cap. |
| 7 | 04 | Ca | pri | Lou | nge | Cuast Ch | air with Panel Ou | taida Trim | | Ove | erall | Spe | ecific | — 350 lbs. |
| | | | | | | Guest Cri | air with Panei Ou | tside min | | 36w x 2 | ?7d x 31h | sh: 17.5 | sd: 19 | |
| | | | | | | | | | | | | 1 | | |
| | | COM requirer | ment : 6 vds e | each no repea | ats. | | | | | | | | | |
| СОМ | " Crada A | | _ | • | | Crada F | Crada C | Cradall | Cradal | Crada | Crada I/ | Cradal | Crada M | Crada N |
| \$4,205 | <u>Grade A</u> \$4,595 | <u>Grade B</u> \$4,751 | <u>Grade C</u> \$4,913 | <u>Grade D</u> \$5,075 | <u>Grade E</u> \$5,231 | <u>Grade F</u> \$5,393 | <u>Grade G</u> \$5,555 | <u>Grade H</u> \$5,711 | <u>Grade I</u> \$5,873 | <u>Grade J</u> \$6,029 | <u>Grade K</u> \$6,191 | <u>Grade L</u> \$6,353 | <u>Grade M</u> \$6,509 | <u>Grade N</u> \$6,785 |
| | ıct Code | | yle | | rpe | Ψ0,000 | Description | ΨΟ,, | Ψ0,0,0 | Ψ0,020 | | nsions | Ψ0,000 | Weight Cap. |
| | ls-NP | | pri pri | | nge | | Description | | | 0.4 | erall | | ecific | Weight Cap. |
| , 0 . | | | | | 90 | Cupat | Chain Chairlean N | | | Ovi | erali | Spe | CITIC | 350 lbs. |
| (S) | | | | | | Guest | Chair-Stainless-N | opanei. | | 76w y 2 | 7d v 71h | ch: 17 E | s cd: 10 | |
| | | | | | | Guest | Cnair-Stainiess-IN | opanei. | | 36w x 2 | ?7d x 31h | sh: 17.5 | 5 sd: 19 | — 330 lbs. |
| | | | | | | Guest | Chair-Stainless-IN | opanei. | | 36w x 2 | ?7d x 31h | sh: 17.5 | 5 sd: 19 | |
| | | COM requirer | ment : 7 yds e | each no repea | ats. | Guest | Cnair-Stainiess-in | opanei. | | 36w x 2 | 27d x 31h | sh: 17.5 | 5 sd: 19 | — 330 lbs. |
| COM | Grade A | COM requirer | ment : 7 yds e <u>Grade C</u> | each no repea <u>Grade D</u> | ats. <u>Grade E</u> | Grade F | Grade G | Grade H | <u>Grade I</u> | 36w x 2 | 27d x 31h <u>Grade K</u> | sh: 17.5 <u>Grade L</u> | 5 sd: 19 <u>Grade M</u> | Grade N |
| COM \$3,862 | Grade A \$4,317 | | | | | | | | <u>Grade I</u> \$5,808 | | | I | | |
| \$3,862 | \$4,317 | <u>Grade B</u> \$4,499 | Grade C | Grade D | Grade E | <u>Grade F</u> | <u>Grade G</u> | Grade H | | <u>Grade J</u> | Grade K | I <u>Grade L</u> | Grade M | <u>Grade N</u> |
| \$3,862 Capri Lo | \$4,317 ounge Op | <u>Grade B</u> \$4,499 | Grade C | Grade D | Grade E | <u>Grade F</u> | <u>Grade G</u> | Grade H \$5,619 | \$5,808 | <u>Grade J</u> | Grade K | I <u>Grade L</u> | Grade M | <u>Grade N</u> |
| \$3,862 Capri Lo | \$4,317 ounge Op ons | <u>Grade B</u> \$4,499 | Grade C | Grade D | Grade E | <u>Grade F</u> | Grade G \$5,437 | Grade H \$5,619 | \$5,808 ions | <u>Grade J</u> \$5,990 | Grade K \$6,179 | Grade L \$6,368 | Grade M | <u>Grade N</u> \$6,872 |
| \$3,862 Capri Lo Arm Optio | \$4,317 Ounge Opons A Divider arm | <u>Grade B</u> \$4,499 | <u>Grade C</u> \$4,688 | Grade D \$4,877 | <u>Grade E</u> \$5,059 | <u>Grade F</u> \$5,248 | Grade G \$5,437 | Grade H \$5,619 Leg Opt STANDARD | \$5,808 ions Powder coated | Grade J \$5,990 base in IOA stan | Grade K \$6,179 dard colors - mu | Grade L \$6,368 | Grade M | Grade N \$6,872 |
| \$3,862 Capri Lo Arm Optio | \$4,317 OUNGE Op ons A Divider arm A Capri full arm F | Grade B \$4,499 Otions | Grade C \$4,688 | Grade D \$4,877 | <u>Grade E</u> \$5,059 | <u>Grade F</u> \$5,248 | Grade G \$5,437 | Grade H \$5,619 Leg Opt STANDARD 4000CPF | \$5,808 ions Powder coated Custom powder | Grade J \$5,990 base in IOA stan | Grade K \$6,179 dard colors - mu | Grade L \$6,368 | Grade M | <u>Grade N</u> \$6,872 |
| \$3,862 Capri Lo Arm Optio | \$4,317 OUNGE Op ons A Divider arm A Capri full arm F | Grade B \$4,499 DTIONS | Grade C \$4,688 | Grade D \$4,877 | <u>Grade E</u> \$5,059 | <u>Grade F</u> \$5,248 | Grade G \$5,437 | Grade H \$5,619 Leg Opt STANDARD 4000CPF | \$5,808 ions Powder coated Custom powder | Grade J \$5,990 base in IOA stan | Grade K \$6,179 dard colors - mu | Grade L \$6,368 | Grade M | Grade N \$6,872 No Upcharge \$164 |
| \$3,862 Capri Lo Arm Optio | \$4,317 OUNGE Op ons A Divider arm A Capri full arm F COM requireme | Grade B \$4,499 DTIONS | Grade C \$4,688 | Grade D \$4,877 | <u>Grade E</u> \$5,059 | <u>Grade F</u> \$5,248 | Grade G \$5,437 | Grade H \$5,619 Leg Opt STANDARD 4000CPF | \$5,808 ions Powder coated Custom powder Brushed stainles | Grade J \$5,990 base in IOA stan | Grade K \$6,179 dard colors - mu | Grade L \$6,368 | Grade M | Grade N \$6,872 No Upcharge \$164 |
| \$3,862 Capri Lo Arm Optio 4703DVA 703FA | \$4,317 OUNGE Opons A Divider arm A Capri full arm F COM requirement | Grade B \$4,499 DTIONS Fully upholstered a ent: 2 yds. w/o reg | Grade C \$4,688 arm for Capri mo peats or split fab | Grade D \$4,877 | <u>Grade E</u> \$5,059 | <u>Grade F</u> \$5,248 | Grade G \$5,437 | Grade H \$5,619 Leg Opt STANDARD 4000CPF 4700-SSL Accesso | \$5,808 ions Powder coated Custom powder Brushed stainles | Grade J \$5,990 base in IOA stan | Grade K \$6,179 dard colors - mu ocharge per color unit | Grade L \$6,368 st specify color r - NET | Grade M | Grade N \$6,872 No Upcharge \$164 |
| \$3,862 Capri Lo Arm Optio 4703DVA 703FA Trim Opti | \$4,317 OUNGE OF ONS A Divider arm F COM requirement ONS ANDARD: standa | Grade B \$4,499 DTIONS | Grade C \$4,688 arm for Capri mo peats or split fab | Grade D \$4,877 | <u>Grade E</u> \$5,059 | <u>Grade F</u> \$5,248 | Grade G \$5,437 \$354 \$728 | Grade H \$5,619 Leg Opt STANDARD 4000CPF 4700-SSL AccessO 4000POP | \$5,808 ions Powder coated Custom powder Brushed stainles ries One 3-prong ou | Grade J \$5,990 base in IOA stan coated finish up | Grade K \$6,179 dard colors - mu ocharge per color unit | Grade L \$6,368 st specify color r - NET | Grade M | Grade N \$6,872 No Upcharge \$164 \$375 |

Leo Lounge

| FIOGU | ıct Code | Sty | yle | Тур | ре | | Description | | | | Dime | nsions | | Weight Cap. |
|-------------------------|---------------------------------------|--------------|---------------------------|----------------------------------|---------------------------|----------------------------------|---------------------------------------|----------------------------------|----------------------------------|---------------------------|---------------------------|----------------------------------|----------------------------------|---------------------------|
| 275- | -ACA | Le | 90 | Lour | nge | Powe | Lounge Chair dercoated steel | base | | Ove 35 h x 26 | | | /: 22 ah:25 | — 350 lbs. |
| | | COM requirer | ment : 5 yds e | ach no repea | its. | | | | | | | | | |
| COM \$2,262 | | | <u>Grade C</u> \$2,852 | <u>Grade D</u> \$2,987 | Grade E \$3,117 | <u>Grade F</u> \$3,252 | Grade G \$3,387 | <u>Grade H</u> \$3,517 | <u>Grade I</u> \$3,652 | <u>Grade J</u> \$3,782 | <u>Grade K</u> \$3,917 | <u>Grade L</u> \$4,052 | <u>Grade M</u> \$4,182 | <u>Grade N</u> \$4,412 |
| | | Sty | yle | Тур | ре | | Description | | | | Dime | nsions | | Weight Cap. |
| 275- | 275-LCL Leo Lounge | | | | nge | | nge Chair Arml | | | Ove | erall | Spe | cific | — 350 lbs. |
| | COM requirement : 5 yds each no repea | | | | its. | Powe | dercoated steel | base | | 35 h x 26 | 3 w x 27d | sh: 18 S | SW: 22 | |
| | | | | | | | | | | | | | | |
| COM \$2,012 | | | | | <u>Grade E</u> \$2,867 | <u>Grade F</u> \$3,002 | <u>Grade G</u> \$3,137 | <u>Grade H</u> \$3,267 | <u>Grade I</u> \$3,402 | <u>Grade J</u> \$3,532 | Grade K \$3,667 | <u>Grade L</u> \$3,802 | <u>Grade M</u> \$3,932 | <u>Grade N</u> \$4,162 |
| \$2,012 | | | \$2,602 | | \$2,867 | | | | | | \$3,667 | | | \$4,162 |
| \$2,012 Produ | \$2,337 | \$2,467 | \$2,602 yle | \$2,737 | \$2,867 De | \$3,002 | \$3,137 | \$3,267 | | \$3,532 Ove | \$3,667 Dime | \$3,802 nsions Spe | | \$4,162 |
| \$2,012 Produ | \$2,337 act Code | \$2,467 | \$2,602 yle eo | \$2,737 Ty i Lour | \$2,867 De nge | \$3,002 | \$3,137 Description Bariatric Chair | \$3,267 | | \$3,532 Ove | \$3,667 Dime | \$3,802 nsions Spe | \$3,932 ecific | \$4,162 Weight Cap. |

4275SSA Solid surface armcaps - Arctic white or Marta gray

Contact Customer Service

4275PEA Polyester Arm Caps - Must specify IOA standard color

\$339 pair

Base Options

STANDARD Heavy gauge steel frame - Silver Metallic

4000CPF Custom powdercoat finish upcharge per color - NET

No Upcharge

\$164

Leo Lounge

| Produc | ct Code | St | yle | Туј | ре | | Description | | | | Dime | nsions | | Weight Cap. |
|-----------------------|---|---------------------------------------|----------------------------------|----------------------------------|---------------------------|---------------------------|----------------------------------|----------------------------------|---------------------------|---------------------------|---------------------------|---------------------------|---------------------------|---------------------------|
| 275- | LBL | Le | 90 | Lour | nge | Bari | atric Armless C | hair | | Ove | erall | Spe | cific | – 550 lbs. |
| | | | | | | Powe | dercoated steel | base | | 35 h x 33 | .5 w x 27d | sh: 18 SW: | : 22 ah: NA | – 550 lbs. |
| | T | COM requirer | ment : 5 yds e | ach no repea | ts. | | | | | | | | | |
| COM \$2,377 | 7 \$2,702 \$2,832 \$2 roduct Code Style | | | <u>Grade D</u> \$3,102 | <u>Grade E</u> \$3,232 | Grade F \$3,367 | <u>Grade G</u> \$3,502 | <u>Grade H</u> \$3,632 | <u>Grade I</u> \$3,767 | <u>Grade J</u> \$3,897 | <u>Grade K</u> \$4,032 | <u>Grade L</u> \$4,167 | <u>Grade M</u> \$4,297 | <u>Grade N</u> \$4,527 |
| Produc | Product Code Style 275-ACCA Leo | | | Туј | ре | | Description | | | | Dime | nsions | | Weight Cap. |
| 275-△ | | | | | nge | | Love Seat | | | Ove | erall | Spe | cific | 350 lbs. |
| | 275-ACCA Leo Loun COM requirement : 9 yds each no repeat | | | | Powe | dercoated steel | base | | 35 h x 49 | 9 w x 27d | sh: 18 SW | : 45 ah: 25 | each seat | |
| V | | COM requirer | ment : 9 yds e | ach no repea | its. | | | | | | | | | |
| COM | <u>Grade A</u> | <u>Grade B</u> | <u>Grade C</u> | <u>Grade D</u> | <u>Grade E</u> | <u>Grade F</u> | <u>Grade G</u> | <u>Grade H</u> | <u>Grade I</u> | <u>Grade J</u> | <u>Grade K</u> | <u>Grade L</u> | <u>Grade M</u> | <u>Grade N</u> |
| \$3,346 | \$3,931 | \$4,165 | \$4,408 | \$4,651 | \$4,885 | \$5,128 | \$5,371 | \$5,605 | \$5,848 | \$6,082 | \$6,325 | \$6,568 | \$6,802 | \$7,216 |
| Produc | ct Code | St | yle | Туј | ре | | Description | | | | Dime | nsions | | Weight Cap. |
| 275L | .CCL | Le | 90 | Lour | nge | L | ove Seat Armles | S | | Ove | erall | Spe | cific | 350 lbs. |
| | COM requirement : 9 yds each no repeats. | | | .tc | Powe | dercoated steel | base | | 35 h x 49 | 9 w x 27d | sh: 18 | SW: 45 | each seat | |
| | | · | • | · | | | | 0 1 11 | | | 0 1 1 | | | |
| COM \$3,097 | Grade A \$3,682 | Grade B \$3,916 | <u>Grade C</u> \$4,159 | Grade D \$4,402 | Grade E \$4,636 | <u>Grade F</u> \$4,879 | <u>Grade G</u> \$5,122 | <u>Grade H</u> \$5,356 | <u>Grade I</u> \$5,599 | <u>Grade J</u> \$5,833 | Grade K \$6,076 | Grade L \$6,319 | <u>Grade M</u> \$6,553 | <u>Grade N</u> \$6,967 |
| | | Grade A Grade B Grade C Grade D Grade | | | | Ψ 1,070 | ΨΟ,122 | Ψ3,330 | Ψο,σσσ | Ψ0,000 | Ψ0,070 | Ψ0,013 | Ψ0,555 | Ψ0 |

Arm Cap Options

4275SSA Solid surface armcaps - Arctic white or Marta gray

Contact Customer Service

4275PEA Polyester Arm Caps - Must specify IOA standard color

\$339 pair

Base Options

STANDARD Heavy gauge steel frame - Silver Metallic

No Upcharge

4000CPF Custom powdercoat finish upcharge per color - NET

\$164

Leo Lounge

| Produ | ct Code | St | yle | Тур | e | | Description | | | | Dime | nsions | | Weight Cap. |
|------------|--|-------------------------------|-----------------|----------------|----------------|----------------|-----------------|----------------|----------------|----------------|----------------|----------------|----------------|----------------|
| 275-A | ACCCA | Le | 90 | Lour | nge | | Sofa | | | Ove | erall | Spe | cific | 350 lbs. |
| | | COM requirer | ment : 13 vds e | each no repe | ats. | Powe | dercoated steel | base | | 35 h x 72. | .5 w x 27d | sh: 18 SW | : 69 ah: 25 | each seat |
| COM | <u>Grade A</u> | <u>Grade B</u> | Grade C | <u>Grade D</u> | <u>Grade E</u> | <u>Grade F</u> | <u>Grade G</u> | <u>Grade H</u> | <u>Grade I</u> | <u>Grade J</u> | Grade K | <u>Grade L</u> | <u>Grade M</u> | <u>Grade N</u> |
| \$4,432 | \$5,277 | \$5,615 | \$5,966 | \$6,317 | \$6,655 | \$7,006 | \$7,357 | \$7,695 | \$8,046 | \$8,384 | \$8,735 | \$9,086 | \$9,424 | \$10,022 |
| Produ | roduct Code Style 75-LCCCL Leo | | | Тур | oe . | | Description | | | | Dime | nsions | | Weight Cap. |
| 275-L | • | | | Lour | nge | S | ofa Seat Armles | S | | Ove | erall | Spe | ecific | 350 lbs. |
| | | | | | | Powe | dercoated steel | base | | 35 h x 72. | .5 w x 27d | sh: 18 | SW: 69 | each seat |
| | · | COM requirement : 13 yds each | | | ats. | | | | | | | | | |
| <u>COM</u> | Grade A | <u>Grade B</u> | <u>Grade C</u> | <u>Grade D</u> | <u>Grade E</u> | <u>Grade F</u> | <u>Grade G</u> | <u>Grade H</u> | <u>Grade I</u> | <u>Grade J</u> | <u>Grade K</u> | <u>Grade L</u> | <u>Grade M</u> | <u>Grade N</u> |
| \$4,182 | \$5,027 | \$5,365 | \$5,716 | \$6,067 | \$6,405 | \$6,756 | \$7,107 | \$7,445 | \$7,796 | \$8,134 | \$8,485 | \$8,836 | \$9,174 | \$9,772 |
| Produ | ct Code | St | yle | Тур | oe . | | Description | | | | Dime | nsions | | Weight Cap. |
| 27 | 5-B | Le | 90 | Lour | nge | | Bench | | | Ove | erall | Spe | ecific | 350 lbs. |
| | | | | | | Powe | dercoated steel | base | | 19 h x 63 | w x 27 d | sh: 18 | SW: 60 | each seat |
| | | | | | | | | | | | | l | | |
| | COM requirement : 7 yds each no repeats. | | | | ts. | | | | | | | | | |
| U | | • | • | | | | | | | | | | | |
| COM | Grade A | <u>Grade B</u> | Grade C | Grade D | Grade E | <u>Grade F</u> | <u>Grade G</u> | <u>Grade H</u> | <u>Grade I</u> | <u>Grade J</u> | <u>Grade K</u> | <u>Grade L</u> | <u>Grade M</u> | <u>Grade N</u> |

Leo Lounge Options

Arm Cap Options

4275SSA Solid surface armcaps - Arctic white or Marta gray

Contact Customer Service

4275PEA Polyester Arm Caps - Must specify IOA standard color

\$339 pair

Base Options

STANDARD Heavy gauge steel frame - Silver Metallic

4000CPF Custom powdercoat finish upcharge per color - NET

No Upcharge

\$164

Milano Lounge

| | Loung | | | | | | | | | | | | | |
|-----------------------|---|-----------------------------------|---------------------------|---------------------------|----------------------------------|----------------------------------|--------------------------------|----------------------------------|---------------------------|---------------------------|---------------------------|---------------------------|---------------------------|----------------------------|
| | ıct Code | Sty | | Туј | | | Description | | | | Dime | nsions | | Weight Cap. |
| 70 | OOT | Mila | ano | Loui | nge | ٦ | Γhree Seat Unit | | | | erall 5d x 30.5h | | sd: 19 | 350 lbs. each seat |
| | | COM requirer | nent : 9 yds e | ach no repea | ts. | | | | | | | | | |
| <u>COM</u> \$6,193 | <u>Grade A</u> \$6,778 | Grade B \$7,012 | <u>Grade C</u> \$7,255 | <u>Grade D</u> \$7,498 | <u>Grade E</u> \$7,732 | <u>Grade F</u> \$7,975 | <u>Grade G</u> \$8,218 | <u>Grade H</u> \$8,452 | <u>Grade I</u> \$8,695 | <u>Grade J</u> \$8,929 | <u>Grade K</u> \$9,172 | Grade L \$9,415 | Grade M \$9,649 | <u>Grade N</u> \$10,063 |
| Produ | ıct Code | Sty | /le | Туј | ре | | Description | | | | Dime | nsions | | Weight Cap. |
| 7 | 701 | Mila | ano | Lour | nge | | 0 . 0 . | | | Ov | erall | Spe | ecific | 750 !! |
| | | | | | | | Guest Chair | | | 36w x 25 | 5d x 29.5h | sh: 17.! | 5 sd: 19 | – 350 lbs. |
| " | U | COM requirer | nent : 4 yds e | ach no repea | ts. | | | | | | | | | |
| <u>COM</u> \$3,292 | Grade A \$3,552 | Grade B \$3,656 | <u>Grade C</u> \$3,764 | Grade D \$3,872 | <u>Grade E</u> \$3,976 | <u>Grade F</u> \$4,084 | Grade G \$4,192 | <u>Grade H</u> \$4,296 | <u>Grade I</u> \$4,404 | <u>Grade J</u> \$4,508 | Grade K \$4,616 | <u>Grade L</u> \$4,724 | <u>Grade M</u> \$4,828 | Grade N \$5,012 |
| Produ | ıct Code | Style Type Description Dimensions | | | | | | | Weight Cap. | | | | | |
| 70 | | | | | | Two Seat E | End Unit - Lov | ver arm to | | Ov | erall | Spe | ecific | 350 lbs. |
| | 700 L Milano Lounge COM requirement : 6 yds each no repeats. | | | | ts. | | odate for an | a | | 33W X 23 | 5d x 30.5h | SII. 17.5 SU | : 19 ah: 30.5 | each seat |
| <u>COM</u> \$4,370 | Grade A \$4,760 | Grade B \$4,916 | <u>Grade C</u> \$5,078 | Grade D \$5,240 | Grade E \$5,396 | <u>Grade F</u> \$5,558 | <u>Grade G</u> \$5,720 | Grade H \$5,876 | <u>Grade I</u> \$6,038 | <u>Grade J</u> \$6,194 | <u>Grade K</u> \$6,356 | Grade L \$6,518 | Grade M \$6,674 | <u>Grade N</u> \$6,950 |
| Produ | ıct Code | Sty | /le | Туј | ре | | Description | | | | Dime | nsions | | Weight Cap. |
| 70 | 00 R | Mila | | Lour | | | End Unit - Lov odate for an | | | | erall 5d x 30.5h | • | ecific : 19 ah: 30.5 | 350 lbs. each seat |
| <u>COM</u> \$4,370 | <u>Grade A</u> \$4,760 | <u>Grade B</u> \$4,916 | <u>Grade C</u> \$5,078 | Grade D \$5,240 | <u>Grade E</u> \$5,396 | <u>Grade F</u> \$5,558 | <u>Grade G</u> \$5,720 | <u>Grade H</u> \$5,876 | <u>Grade I</u> \$6,038 | <u>Grade J</u> \$6,194 | Grade K \$6,356 | <u>Grade L</u> \$6,518 | Grade M \$6,674 | <u>Grade N</u> \$6,950 |
| Milano L | ounge O | ptions | | | | | | | | | | | | |
| Arm Opt | | | | | | | Accessor | ies | | | | | | |
| 0703DVA | Divider arm | | | | | \$354 | 4000POP | One 3-prong | outlet, no USB | - round plug v | v/power cord | | | \$266 |
| Leg Opti | ons | | | | | | 4000USBC-P | One USB-A po | ort and One U | SB-C Port | | | | \$442 |
| • | | IOA standard p | owdercoat fin | ish - must speci | fy finish | No Upcharge | 4000PCS61A | One 3-prong | outlet & 2 USB | ports with po | wer cord | | | \$1,074 |
| | _ | nless steel legs - | | | - | No Upcharge | | One 3-prong | | | | n Dot | | \$875 |
| | | der coated finis | • | | | \$164 | | . 3 | | | | | Вас | ck to Index |

Milano Lounge

| Produ | uct Code | St | yle | Ту | pe | | Description | | | | Dime | nsions | | Weight Cap. |
|-----------------------|----------------------------------|---------------------------|---------------------------|---------------------------|---------------------------|---------------------------|----------------------------------|---------------------------|---------------------------|---------------------------|---------------------------|---------------------------|---------------------------|---------------------------|
| 700 | 0-CL | Mila | ano | Lou | nge | Two Seat C | onnector - Ar | m is higher | | Ov | erall | Spe | ecific | 350 lbs. |
| | | | | | | to meet k | ack of connec | cting unit | | 55w x 25 | 5d x 30.5h | sh: 17.5 sc | : 19 ah: 30.5 | each seat |
| | V | COM require | ment : 6 yas e | acn no repea | ts. | | | | | | | | | |
| <u>COM</u> | <u>Grade A</u> | <u>Grade B</u> | <u>Grade C</u> | <u>Grade D</u> | <u>Grade E</u> | <u>Grade F</u> | <u>Grade G</u> | <u>Grade H</u> | <u>Grade I</u> | <u>Grade J</u> | <u>Grade K</u> | <u>Grade L</u> | <u>Grade M</u> | <u>Grade N</u> |
| \$5,145 | | | | \$6,015 | \$6,171 | \$6,333 | \$6,495 | \$6,651 | \$6,813 | \$6,969 | \$7,131 | \$7,293 | \$7,449 | \$7,725 |
| Produ | Product Code Style 700-CR Milano | | | | pe | | Description | | | | Dime | nsions | | Weight Cap. |
| 700 | · | | | | nge | Two Seat C | onnector - Ar | m is higher | | Ov | erall | Spe | ecific | 350 lbs. |
| | , | | | | ts. | to meet k | ack of connec | cting unit | | 55w x 25 | 5d x 30.5h | sh: 17.5 sc | : 19 ah: 30.5 | each seat |
| COM \$5,145 | <u>Grade A</u> \$5,535 | Grade B \$5,691 | <u>Grade C</u> \$5,853 | Grade D \$6,015 | <u>Grade E</u> \$6,171 | <u>Grade F</u> \$6,333 | <u>Grade G</u> \$6,495 | <u>Grade H</u> \$6,651 | <u>Grade I</u> \$6,813 | <u>Grade J</u> \$6,969 | Grade K \$7,131 | <u>Grade L</u> \$7,293 | <u>Grade M</u> \$7,449 | <u>Grade N</u> \$7,725 |
| Milano L | ounge O | ptions | | | | | | | | | | | | |
| Arm Opt | | | | | | | Accessor | ies | | | | | | |
| 0703DVA | Divider arm | | | | | \$354 | 4000POP | One 3-prong | outlet, no USB | - round plug v | v/power cord | | | \$266 |
| Leg Opti | ons | | | | | | 4000USBC-P | One USB-A po | ort and One U | SB-C Port | | | | \$442 |
| STANDARD | Steel Legs in | IOA standard p | owdercoat fir | ish - must speci | fy finish | No Upcharge | 4000PCS61A | One 3-prong | outlet & 2 USB | ports with po | wer cord | | | \$1,074 |
| 4700-SSL | Brushed stair | nless steel legs | -per unit | | | No Upcharge | 4000HG-GD | One 3-prong | outlet & 1 USB | ports with pov | wer cord - Gree | en Dot | | \$875 |
| 4000CPF | Custom power | der coated finis | `\ | | | \$164 | | | | | | | Вас | k to Inde |

Behavioral Health

| Produc | ct Code | St | yle | Ту | pe | | Description | | | | Dime | nsions | | Weight Cap. |
|-----------------------|------------------------------|--|---------------------------|---------------------------|---------------------------|---------------------------|---------------------------|----------------------------------|---------------------------|---------------------------|---------------------------|---------------------------|---------------------------|----------------------------------|
| PS2 | 200 | Behavior | al Health | Lou | nge | Beavioral H | ealth Low Bac | k Chair with | | Ove | erall | Spe | ecific | - 350 lbs. |
| | | | | | | solid/w | eighted polyes | ter arms | | 31h x 27.5 | 5w x 32d | Seat: 17 h x | 23 w x 20d | — 330 lbs. |
| 4 | • | COM requirer | ment : 3 yds e | ach no repeat | s. | | | | | | | | | |
| COM | <u>Grade A</u> | <u>Grade B</u> | <u>Grade C</u> | <u>Grade D</u> | <u>Grade E</u> | <u>Grade F</u> | <u>Grade G</u> | <u>Grade H</u> | <u>Grade I</u> | <u>Grade J</u> | <u>Grade K</u> | <u>Grade L</u> | <u>Grade M</u> | <u>Grade N</u> |
| \$3,238 | \$3,433 | \$3,511 | \$3,592 | \$3,673 | \$3,751 | \$3,832 | \$3,913 | \$3,991 | \$4,072 | \$4,150 | \$4,231 | \$4,312 | \$4,390 | \$4,528 |
| Produc | ct Code | St | yle | Ту | pe | | Description | | | | Dime | nsions | | Weight Cap. |
| PS20 | 0/2 Behavioral Health Lounge | | | nge | Beavioral Hea | alth Low Back | Loveseat with | | Ove | erall | Spe | ecific | 350 lbs. each | |
| | | COM requirement : 6 yds each no repeats. | | | | solid/w | eighted polyes | ter arms | | 31h x 59 | w x 32d | Seat: 17 h x | 46 w x 20d | seat |
| | | COM requirer | ach no repeat | s. | | | | | | | | | | |
| <u>COM</u> \$5,781 | Grade A \$6,171 | Grade B \$6,327 | <u>Grade C</u> \$6,489 | Grade D \$6,651 | <u>Grade E</u> \$6,807 | <u>Grade F</u> \$6,969 | Grade G \$7,131 | <u>Grade H</u> \$7,287 | Grade I \$7,449 | <u>Grade J</u> \$7,605 | <u>Grade K</u> \$7,767 | <u>Grade L</u> \$7,929 | <u>Grade M</u> \$8,085 | <u>Grade N</u> \$8,361 |
| Produc | ct Code | St | yle | Ту | pe | | Description | | | | Dime | nsions | | Weight Cap. |
| PS20 | 00/3 | Behavior | al Health | Lou | nge | Beavioral F | lealth Low Bac | k Sofa with | | Ove | erall | Spe | ecific | 350 lbs. each |
| | | | | | | solid/w | eighted polyes | ter arms | | 31h x 73 | 3w x 32d | Seat: 17 h x | 69 w x 20d | seat |
| | | COM requirer | ment : 9 yds e | ach no repeat | s. | | | | | | | | | |
| <u>COM</u> \$6,504 | <u>Grade A</u> \$7,089 | <u>Grade B</u> \$7,323 | Grade C \$7,566 | Grade D \$7,809 | Grade E \$8,043 | <u>Grade F</u> \$8,286 | <u>Grade G</u> \$8,529 | Grade H \$8,763 | <u>Grade I</u> \$9,006 | <u>Grade J</u> \$9,240 | <u>Grade K</u> \$9,483 | <u>Grade L</u> \$9,726 | Grade M \$9,960 | <u>Grade N</u> \$10,374 |
| Behavio | | th Option | S | | | | | | | | | | | |

STANDARD Arm only no arm cap - full polyester arm with added weight N

No Upcharge

Leg Options

STANDARD Solid steel legs with floor glides

No Upcharge



Tandem Seating

Catesby Tandem

Product Code Style Туре Description Dimensions Weight Cap. 336 Catesby Tandem Overall Specific Low Back Guest Chair 350 lbs. (Single Or Starter) 32h x 24w x 26d sh:18 SW:21

COM requirement : 2 yds each no repeats.

| <u>COM</u> | <u>Grade A</u> | <u>Grade B</u> | <u>Grade C</u> | <u>Grade D</u> | <u>Grade E</u> | <u>Grade F</u> | <u>Grade G</u> | <u>Grade H</u> | <u>Grade I</u> | <u>Grade J</u> | <u>Grade K</u> | <u>Grade L</u> | <u>Grade M</u> | <u>Grade N</u> |
|------------|----------------|----------------|----------------|----------------|----------------|----------------|----------------|----------------|----------------|----------------|----------------|----------------|----------------|----------------|
| \$1,670 | \$1,800 | \$1,852 | \$1,906 | \$1,960 | \$2,012 | \$2,066 | \$2,120 | \$2,172 | \$2,226 | \$2,278 | \$2,332 | \$2,386 | \$2,438 | \$2,530 |

| Produ | ıct Code | St | yle | Ту | rpe | | Description | | | | Dimer | Dimensions | | |
|------------|----------|----------------|----------------|----------------|----------------|-----------------------------|-----------------|----------------|----------------|-----------|-------------------|----------------|----------------|-------------------|
| 33 | 36A | Cate | esby | Tand | dem | l D | -l. C t Ch - i. | A -l -l O - | | Ove | erall | Spe | ecific | – 350 lbs. |
| | | COM requirer | ment : 2 yds e | ach no repeat | ·s. | Low Back Guest Chair Add On | | | | 32h x 22. | 32h x 22.5w x 26d | | sh:18 SW:21 | |
| <u>COM</u> | Grade A | <u>Grade B</u> | <u>Grade C</u> | <u>Grade D</u> | <u>Grade E</u> | Grade F | Grade G | <u>Grade H</u> | <u>Grade I</u> | Grade J | <u>Grade K</u> | <u>Grade L</u> | <u>Grade M</u> | <u>Grade N</u> |
| \$1,187 | \$1,317 | \$1,369 | \$1,423 | \$1,477 | \$1,529 | \$1,583 | \$1,637 | \$1,689 | \$1,743 | \$1,795 | \$1,849 | \$1,903 | \$1,955 | \$2,047 |

Catesby Tandem Options

Arm Cap Options

STANDARD Wood Arm Caps In Ioa Standard Finish - Must Specify Finish

No Upcharge

4336UPA Upholstered Arm Cap - add on

4336UPA Upholstered Arm Cap - add on

\$106 pair

4336PEA Polyester Arm Cap - Must Specify Color

\$339 pair

Leg Options

STANDARD Wood legs in IoA standard finish - Must Specify Finish

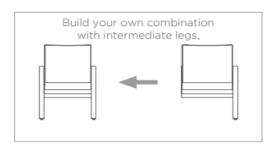
No Upcharge

4000CWF Custom wood finish per color - NET

\$315

Leg Caps

STANDARD 4" Metal boots in Silver metallic Cardinal GR1342 No Upcharge
4000CPF Custom powder coated finish upcharge per color - NET \$164



*Applies to all tandem chairs

Catesby Tandem

| Product Code | Style | Туре | Description | Dimen | sions | Weight Cap. |
|--------------|---------|--------|---------------------|-----------------|-------------|-------------|
| 336-650 | Catesby | Tandem | Bariatric Chair | Overall | Specific | CEO II- |
| | | | (Single Or Starter) | 32h x 31w x 26d | sh:18 SW:28 | 650 lbs. |

COM requirement : 4 yds each no repeats.

| <u>COM</u> | <u>Grade A</u> | <u>Grade B</u> | <u>Grade C</u> | <u>Grade D</u> | <u>Grade E</u> | <u>Grade F</u> | <u>Grade G</u> | <u>Grade H</u> | <u>Grade I</u> | <u>Grade J</u> | <u>Grade K</u> | <u>Grade L</u> | <u>Grade M</u> | <u>Grade N</u> |
|------------|----------------|----------------|----------------|----------------|----------------|----------------|----------------|----------------|----------------|----------------|----------------|----------------|----------------|----------------|
| \$1,909 | \$2,169 | \$2,273 | \$2,381 | \$2,489 | \$2,593 | \$2,701 | \$2,809 | \$2,913 | \$3,021 | \$3,125 | \$3,233 | \$3,341 | \$3,445 | \$3,629 |

| Produ | ıct Code | St | yle | Ту | ре | | Description | | | | Dime | nsions | | Weight Cap. |
|------------|----------------|----------------|----------------|----------------|----------------|----------------|-----------------|----------------|----------------|----------------|----------------|----------------|----------------|-------------------|
| 336- | 650A | Cate | esby | Tand | dem | E | Bariatric Add C | n | | Ove | erall | Spe | ecific | 050 !! |
| | | | | | | (6 | 650 Lb. Capacit | ty) | | 32h x 29.5 | w x 25.5d | sh:18 | SW:28 | — 650 lbs. |
| | y | COM requirer | ment : 4 yds e | ach no repeat | s. | | | | | | | | | |
| <u>COM</u> | <u>Grade A</u> | <u>Grade B</u> | <u>Grade C</u> | <u>Grade D</u> | <u>Grade E</u> | <u>Grade F</u> | <u>Grade G</u> | <u>Grade H</u> | <u>Grade I</u> | <u>Grade J</u> | <u>Grade K</u> | <u>Grade L</u> | <u>Grade M</u> | <u>Grade N</u> |
| \$1,620 | \$1,880 | \$1,984 | \$2,092 | \$2,200 | \$2,304 | \$2,412 | \$2,520 | \$2,624 | \$2,732 | \$2,836 | \$2,944 | \$3,052 | \$3,156 | \$3,340 |

Catesby Tandem Options

Arm Cap Options

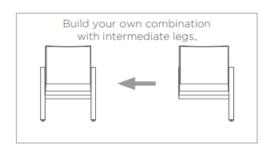
| STANDARD Wood Arm Caps In Ioa Standard Finish - Must Specify Finish | No Upcharge |
|---|-------------|
| 4336UPA Upholstered Arm Cap | \$199 pair |
| 4336UPA Upholstered Arm Cap - add on | \$100 pair |
| 4336PEA Polyester Arm Cap - Must Specify Color | \$339 pair |

Leg Options

| STANDARD | Wood legs in IoA standard finish - Must Specify Finish | No Upcharge |
|----------|--|-------------|
| 4000CWF | Custom wood finish per color - NET | \$297 |

Leg Caps

STANDARD 4" Metal boots in Silver metallic Cardinal GR1342 No Upcharge
4000CPF Custom powder coated finish upcharge per color - NET \$164



*Applies to all tandem chairs

Catesby Tandem

Product CodeStyleTypeDescriptionDimensionsWeight Cap.336HBCatesbyTandemHigh Back Guest Chair (Single Or Starter)OverallSpecific39h x 24w x 26dsh:18 SW:21

COM requirement : 3 yds each no repeats.

| <u>COM</u> | <u>Grade A</u> | <u>Grade B</u> | <u>Grade C</u> | <u>Grade D</u> | <u>Grade E</u> | <u>Grade F</u> | <u>Grade G</u> | <u>Grade H</u> | <u>Grade I</u> | <u>Grade J</u> | <u>Grade K</u> | <u>Grade L</u> | <u>Grade M</u> | <u>Grade N</u> |
|------------|----------------|----------------|----------------|----------------|----------------|----------------|----------------|----------------|----------------|----------------|----------------|----------------|----------------|----------------|
| \$1,768 | \$1,963 | \$2,041 | \$2,122 | \$2,203 | \$2,281 | \$2,362 | \$2,443 | \$2,521 | \$2,602 | \$2,680 | \$2,761 | \$2,842 | \$2,920 | \$3,058 |

| | | | | | . , . | | | | | . , | | | | 1 - 7 |
|---------|---------|----------------|----------------|----------------|----------------|----------------|----------------|----------------|----------------|-------------------|---------|----------------|----------------|-------------------|
| Produ | ct Code | St | yle | Ту | pe | | Description | | | | Dimer | nsions | | Weight Cap. |
| 336 | НВА | Cate | esby | Tan | dem | ⊔iah Pac | k Guest Chair | - Add On | | Ove | erall | Spe | ecific | – 350 lbs. |
| | | COM requirer | ment : 3 yds e | ach no repeat | s. | r light bac | A Guest Chair | Add OII | | 39h x 22.5w x 26d | | sh:18 SW:21 | | _ |
| COM | Grade A | <u>Grade B</u> | <u>Grade C</u> | <u>Grade D</u> | <u>Grade E</u> | <u>Grade F</u> | <u>Grade G</u> | <u>Grade H</u> | <u>Grade I</u> | <u>Grade J</u> | Grade K | <u>Grade L</u> | <u>Grade M</u> | <u>Grade N</u> |
| \$1,402 | \$1,597 | \$1,675 | \$1,756 | \$1,837 | \$1,915 | \$1,996 | \$2,077 | \$2,155 | \$2,236 | \$2,314 | \$2,395 | \$2,476 | \$2,554 | \$2,692 |

Catesby Tandem Options

Arm Cap Options

STANDARD Wood Arm Caps In Ioa Standard Finish - Must Specify Finish

No Upcharge

4336UPA Upholstered Arm Cap - add on

4336UPA Upholstered Arm Cap - add on

4336PEA Polyester Arm Cap - Must Specify Color

\$339 pair

Leg Options

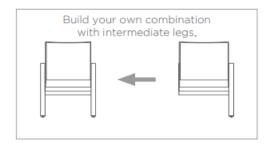
STANDARD Wood legs in IoA standard finish - Must Specify Finish

No Upcharge
4000CWF Custom wood finish per color - NET

\$315

Leg Caps

STANDARD 4" Metal boots in Silver metallic Cardinal GR1342 No Upcharge 4000CPF Custom powder coated finish upcharge per color - NET \$164



*Applies to all tandem chairs

Catesby Tandem

| Product Code | Style | Type | Description | Dimen | sions | Weight Cap. |
|--------------|---------|--------|--------------------------------------|-------------------|-------------|-------------|
| 336HB-650 | Catesby | Tandem | Bariatric High Back Chair (Single Or | Overall | Specific | — 650 lbs. |
| | | | Starter) | 39h x 31w x 25.5d | sh:18 SW:28 | — 650 lbs. |

COM requirement: 4 yds each no repeats.

| <u>COM</u> | <u>Grade A</u> | <u>Grade B</u> | <u>Grade C</u> | <u>Grade D</u> | <u>Grade E</u> | <u>Grade F</u> | <u>Grade G</u> | <u>Grade H</u> | <u>Grade I</u> | <u>Grade J</u> | <u>Grade K</u> | <u>Grade L</u> | <u>Grade M</u> | <u>Grade N</u> |
|------------|----------------|----------------|----------------|----------------|----------------|----------------|----------------|----------------|----------------|----------------|----------------|----------------|----------------|----------------|
| \$2,103 | \$2,363 | \$2,467 | \$2,575 | \$2,683 | \$2,787 | \$2,895 | \$3,003 | \$3,107 | \$3,215 | \$3,319 | \$3,427 | \$3,535 | \$3,639 | \$3,823 |

| Produ | ct Code | Sty | /le | Ту | pe | | Description | | | | Dimer | nsions | | Weight Cap. |
|-----------------------|---------------------------|---------------------------|---------------------------|---------------------------|---------------------------|---------------------------|---------------------------|---------------------------|---------------------------|---------------------------|---------------------------|---------------------------|---------------------------|---------------------------|
| 336HE | 3-650A | Cate | esby | Tand | dem | Davistais I | : D Ch: | . A -l -l O - | | Ove | erall | Spe | cific | CEO II |
| | | | | | | Bariatric F | ligh Back Chaiı | - Add On | | 39h x 29.5 | 5w x 25.5d | sh:18 ! | SW:28 | – 650 lbs. |
| | | COM requirer | nent : 4 yds e | ach no repeat | s. | | | | | | | | | |
| <u>COM</u> \$1,817 | <u>Grade A</u> \$2,077 | <u>Grade B</u> \$2,181 | <u>Grade C</u> \$2,289 | <u>Grade D</u> \$2,397 | <u>Grade E</u> \$2,501 | <u>Grade F</u> \$2,609 | <u>Grade G</u> \$2,717 | <u>Grade H</u> \$2,821 | <u>Grade I</u> \$2,929 | <u>Grade J</u> \$3,033 | <u>Grade K</u> \$3,141 | <u>Grade L</u> \$3,249 | <u>Grade M</u> \$3,353 | <u>Grade N</u> \$3,537 |

Catesby Tandem Options

Arm Cap Options

| STANDARD Wood Arm Caps In Ioa Standard Finish - Must Specify Finish | No Upcharge |
|---|-------------|
| 4336UPA Upholstered Arm Cap | \$211 pair |
| 4336UPA Upholstered Arm Cap - add on | \$106 pair |
| 4336PEA Polyester Arm Cap - Must Specify Color | \$339 pair |

Leg Options

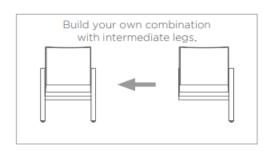
STANDARD Wood legs in IoA standard finish - Must Specify Finish

No Upcharge
4000CWF Custom wood finish per color - NET

\$315

Leg Caps

STANDARD 4" Metal boots in Silver metallic Cardinal GR1342 No Upcharge
4000CPF Custom powder coated finish upcharge per color - NET \$164



*Applies to all tandem chairs

Catesby Tandem

| Product Code | Style | Туре | Description | Dimens | sions | Weight Cap. |
|--------------|---------|--------|-----------------------------|-----------------|-------------|-------------|
| 336/2 | Catesby | Tandem | Low Back Two Seater without | Overall | Specific | 350 lbs. |
| | | | Intermediate Arms | 32h x 45w x 26d | sh:18 SW:42 | each seat |

COM requirement : 4 yds each no repeats.

| <u>COM</u> | <u>Grade A</u> | <u>Grade B</u> | <u>Grade C</u> | <u>Grade D</u> | <u>Grade E</u> | <u>Grade F</u> | <u>Grade G</u> | <u>Grade H</u> | <u>Grade I</u> | <u>Grade J</u> | <u>Grade K</u> | <u>Grade L</u> | <u>Grade M</u> | <u>Grade N</u> |
|------------|----------------|----------------|----------------|----------------|----------------|----------------|----------------|----------------|----------------|----------------|----------------|----------------|----------------|----------------|
| \$2,322 | \$2,582 | \$2,686 | \$2,794 | \$2,902 | \$3,006 | \$3,114 | \$3,222 | \$3,326 | \$3,434 | \$3,538 | \$3,646 | \$3,754 | \$3,858 | \$4,042 |

| Produc | ct Code | St | yle | Ту | pe | | Description | | | | Dime | nsions | | Weight Cap. | |
|------------|----------------|----------------|----------------|----------------|----------------|----------------|----------------|----------------|----------------|----------------|----------------|----------------|----------------|----------------|--|
| 336 | 6/3 | Cate | esby | Tand | dem | Low Bac | k Three Seate | r without | | Ove | erall | Spe | cific | 350 lbs. | |
| | | | | | | In | termediate Arr | ns | | 32h x 66 | sw x 26d | sh:18 | SW:63 | each seat | |
| a A | | COM requirer | ment : 6 yds e | ach no repeat | S. | | | | | | | | | | |
| <u>COM</u> | <u>Grade A</u> | <u>Grade B</u> | <u>Grade C</u> | <u>Grade D</u> | <u>Grade E</u> | <u>Grade F</u> | <u>Grade G</u> | <u>Grade H</u> | <u>Grade I</u> | <u>Grade J</u> | <u>Grade K</u> | <u>Grade L</u> | <u>Grade M</u> | <u>Grade N</u> | |
| \$3,020 | \$3,410 | \$3,566 | \$3,728 | \$3,890 | \$4,046 | \$4,208 | \$4,370 | \$4,526 | \$4,688 | \$4,844 | \$5,006 | \$5,168 | \$5,324 | \$5,600 | |

Catesby Tandem Options

Arm Cap Options

| STANDARD Wood Arm Caps In Ioa Standard Finish - Must Specify Finish | No Upcharge |
|---|-------------|
| 4336UPA Upholstered Arm Cap | \$211 pair |
| 4336UPA Upholstered Arm Cap - add on | \$106 pair |
| 4336PEA Polyester Arm Cap - Must Specify Color | \$339 pair |

Leg Options

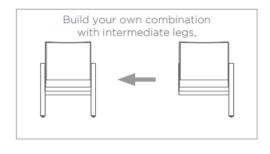
STANDARD Wood legs in IoA standard finish - Must Specify Finish

No Upcharge
4000CWF Custom wood finish per color - NET

\$315

Leg Caps

STANDARD 4" Metal boots in Silver metallic Cardinal GR1342 No Upcharge
4000CPF Custom powder coated finish upcharge per color - NET \$164



*Applies to all tandem chairs

Catesby Tandem

| Produc | ct Code | St | yle | Ту | pe | | Description | | | | | Weight Cap. | | |
|--------|----------------|----------------|----------------|----------------|----------------|----------------|----------------|----------------|----------------|----------------|----------------|----------------|----------------|-------------------|
| 336- | -HIP | | esby | | dem | | | | | Ove | erall | Spe | cific | |
| F | | | | | | Hıp | Chair with Bo | ots | | 44h x 24 | w x 26d | sh: 3C | SW:21 | – 350 lbs. |
| - | * | COM require | ment : 2 yds e | ach no repeat | S. | | | | | | | | | |
| COM | <u>Grade A</u> | <u>Grade B</u> | <u>Grade C</u> | <u>Grade D</u> | <u>Grade E</u> | <u>Grade F</u> | <u>Grade G</u> | <u>Grade H</u> | <u>Grade I</u> | <u>Grade J</u> | <u>Grade K</u> | <u>Grade L</u> | <u>Grade M</u> | <u>Grade N</u> |
| 2,000 | \$2,130 | \$2,182 | \$2,236 | \$2,290 | \$2,342 | \$2,396 | \$2,450 | \$2,502 | \$2,556 | \$2,608 | \$2,662 | \$2,716 | \$2,768 | \$2,860 |

Catesby Tandem Options

Arm Cap Options

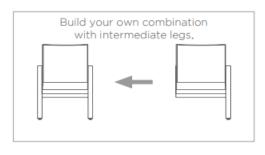
| TANDARD Wood Arm Caps In Ioa Standard Finish - Must Specify Finish | No Upcharge |
|--|-------------|
| 4336UPA Upholstered Arm Cap | \$211 pair |
| 4336UPA Upholstered Arm Cap - add on | \$106 pair |
| 4336PEA Polyester Arm Cap - Must Specify Color | \$339 pair |

Leg Options

| STANDARD Wood legs in IoA standard finish - Must Specify Finish | No Upcharge |
|---|-------------|
| 4000CWF Custom wood finish per color - NET | \$315 |

Leg Caps

| STANDARD 4" Metal boots in Silver metallic Cardinal GR1342 | No Upcharge | |
|--|-------------|--|
| 4000CPF Custom powder coated finish upcharge per color - NET | \$164 | |



*Applies to all tandem chairs

4000CPF Custom powder coated finish upcharge per color - NET

Catesby Bench

| Produ | ct Code | St | yle | Ту | pe | _ | Description | | | | Dime | nsions | | Weight Cap. |
|-----------------------|---------------------------|---------------------------|---------------------------|---------------------------|---------------------------|----------------------------------|---------------------------|---------------------------|---------------------------|---------------------------|---------------------------|---------------------------|---------------------------|---------------------------|
| 336 | BC2 | Cate | esby | Bei | nch | Renc | h - 2 Seater (S | (alid) | | Ove | erall | Spe | ecific | 350 lbs. |
| | | COM require | ment : 2 yds e | ach no repeat | ·s. | Benc | II - 2 Seater (S | olia) | | 18h x 4 | 5-3/4w | sh | :18h | each seat |
| <u>COM</u> | <u>Grade A</u> | <u>Grade B</u> | <u>Grade C</u> | <u>Grade D</u> | <u>Grade E</u> | <u>Grade F</u> | <u>Grade G</u> | <u>Grade H</u> | <u>Grade I</u> | <u>Grade J</u> | <u>Grade K</u> | <u>Grade L</u> | <u>Grade M</u> | <u>Grade N</u> |
| \$2,628 | \$2,758 | \$2,810 | \$2,864 | \$2,918 | \$2,970 | \$3,024 | \$3,078 | \$3,130 | \$3,184 | \$3,236 | \$3,290 | \$3,344 | \$3,396 | \$3,488 |
| Produ | ct Code | St | yle | Ту | pe | | Description | | | | Dime | nsions | | Weight Cap. |
| 336 | BC3 | Cate | esby | Bei | nch | Ponc | h - 3 Seater (S | (alid) | | Ove | erall | Spe | ecific | 350 lbs. |
| | | COM requirer | ment : 3 yds e | ach no repeat | S. | | | | | 18h > | (67w | sh: | 18h | each seat |
| <u>COM</u> \$3,907 | Grade A \$4,102 | Grade B \$4,180 | Grade C \$4,261 | <u>Grade D</u> \$4,342 | <u>Grade E</u> \$4,420 | <u>Grade F</u> \$4,501 | <u>Grade G</u> \$4,582 | <u>Grade H</u> \$4,660 | <u>Grade I</u> \$4,741 | <u>Grade J</u> \$4,819 | <u>Grade K</u> \$4,900 | <u>Grade L</u> \$4,981 | <u>Grade M</u> \$5,059 | Grade N \$5,197 |
| Catesb | y Bench (| Options | | | | | | | | | | | | |
| Leg Optio | ons | | | | | | | | | | | | | |
| STANDARD | Wood legs in | IoA standard f | inish - Must Sp | ecify Finish | | No Upcharge | | | | | | | | |
| 4000CWF | Custom wood | d finish per cold | or - NET | | | \$315 | | | | | | | | |
| Leg Caps | | | | | | | | | | | | | | |
| STANDARD | 4" Metal boot | s in Silver meta | allic Cardinal G | R1342 | | No Upcharge | | | | | | | | |

\$164

Oliver Tandem

Product Code Style Туре Description Dimensions Weight Cap. 201RCR Oliver Tandem Overall Low Back Open Arm Chair Specific 350 lbs. (Single/Starter) COM requirement: 3 yds each no repeats. 32.5h x 24w x 26d SW:20 sh:18 COM Grade C Grade F Grade I Grade L Grade N Grade A Grade B Grade D Grade E Grade G Grade H <u>Grade J</u> Grade K Grade M \$2,211 \$2,406 \$2,484 \$2,565 \$2,646 \$2,724 \$2,805 \$2,886 \$2,964 \$3,045 \$3,123 \$3,204 \$3,285 \$3,363 \$3,501

Oliver Tandem Options

Arm Cap Options

STANDARD Stainless Steel Arms No Upcharge

4201PEA Polyester Arm Cap - Specify Color (only 200) \$339 pair

4201SSA LG Solid Surface arm caps (only 201) - Artic White or Marta Gray

Contact Customer Service

Leg Options

STANDARD Heavy gauge steel frame - Silver Metallic

4000CPF Custom powdercoat finish upcharge per color - NET

\$164

Oliver Tandem

| Product Code | S | tyle | Ту | ре | | Description | | | • | Dime | nsions | • | Weight Cap. |
|--------------|-------------|-----------------|----------------|----------------|----------------|----------------|------------------|----------------|----------------|----------------|----------------|----------------|----------------|
| 201ACA | 0 | liver | Tan | dem | L avv. Da al | . E. II. I I I | - · · I Cl i · · | | Ove | erall | Spe | ecific | 750 II |
| | COM require | ement : 3 yds e | ach no repeat | · | SW: 20 | sh:17.5 | 350 lbs. | | | | | | |
| OM Grad | e A Grade B | <u>Grade C</u> | <u>Grade D</u> | <u>Grade E</u> | <u>Grade F</u> | <u>Grade G</u> | <u>Grade H</u> | <u>Grade I</u> | <u>Grade J</u> | <u>Grade K</u> | <u>Grade L</u> | <u>Grade M</u> | <u>Grade N</u> |
| 285 \$2,4 | 30 \$2,558 | \$2,639 | \$2,720 | \$2,798 | \$2,879 | \$2,960 | \$3,038 | \$3,119 | \$3,197 | \$3,278 | \$3,359 | \$3,437 | \$3,575 |

Oliver Tandem Options

Arm Cap Options

STANDARD Stainless Steel Arms No Upcharge

4201PEA Polyester Arm Cap - Specify Color (only 200) \$339 pair

4201SSA LG Solid Surface arm caps (only 201) - Artic White or Marta Gray Contact Customer Service

Leg Options

STANDARD Heavy gauge steel frame - Silver Metallic No Upcharge
4000CPF Custom powdercoat finish upcharge per color - NET \$164

Oliver Tandem

| Product | t Code | St | /le | Ту | pe | | Description | | | | Dime | nsions | | Weight Cap. |
|-----------|----------------|----------------|----------------|----------------|----------------|----------------|-----------------|----------------|----------------|----------------|----------------|----------------|----------------|-------------------|
| 201RI | BR | Oli | ver . | Tand | dem | Bariatric L | ow Back Open | Arm Chair | | Ove | erall | Spe | ecific | – 550 lbs. |
| | 1 | COM requirer | nent : 4 yds e | ach no repeat | S. | (| (Single/Starter | ·) | | 32.5h x 32 | 2w x 26d | SW: 28 | sh:17.5 | |
| | | | | | | | | | | | | | | |
| <u>MC</u> | <u>Grade A</u> | <u>Grade B</u> | <u>Grade C</u> | <u>Grade D</u> | <u>Grade E</u> | <u>Grade F</u> | <u>Grade G</u> | <u>Grade H</u> | <u>Grade I</u> | <u>Grade J</u> | <u>Grade K</u> | <u>Grade L</u> | <u>Grade M</u> | <u>Grade N</u> |
| 395 | \$2,655 | \$2,759 | \$2,867 | \$2,975 | \$3,079 | \$3,187 | \$3,295 | \$3,399 | \$3,507 | \$3,611 | \$3,719 | \$3,827 | \$3,931 | \$4,115 |

Oliver Tandem Options

Arm Cap Options

STANDARD Stainless Steel Arms No Upcharge

4201PEA Polyester Arm Cap - Specify Color (only 200) \$339 pair

4201SSA LG Solid Surface arm caps (only 201) - Artic White or Marta Gray Contact Customer Service

Leg Options

STANDARD Heavy gauge steel frame - Silver Metallic

4000CPF Custom powdercoat finish upcharge per color - NET

\$164

Oliver Tandem

| Product Code | | Style | Ту | ре | | Description | | | | Dime | nsions | | Weight Cap. |
|--------------|-------------|--------------------|----------------|----------------|----------------|----------------|----------------|----------------|----------------|----------------|----------------|----------------|----------------|
| 201ABA | | Oliver | Tan | dem | Bariatric Lo | w Back Fully U | Jpholstered | | Ove | erall | Spe | cific | _ 550 lbs. |
| | COM req | uirement : 5 yds (| each no repeat | S. | | Chair | | | 32.5h x 32 | 2w x 26d | SW: 28 | sh:17.5 | 330 153. |
| OM Gra | de A Grade | B <u>Grade C</u> | <u>Grade D</u> | <u>Grade E</u> | <u>Grade F</u> | <u>Grade G</u> | <u>Grade H</u> | <u>Grade I</u> | <u>Grade J</u> | <u>Grade K</u> | <u>Grade L</u> | <u>Grade M</u> | <u>Grade N</u> |
| 2,413 \$2 | 738 \$2,868 | \$3,003 | \$3,138 | \$3,268 | \$3,403 | \$3,538 | \$3,668 | \$3,803 | \$3,933 | \$4,068 | \$4,203 | \$4,333 | \$4,563 |

Oliver Tandem Options

Arm Cap Options

STANDARD Stainless Steel Arms No Upcharge

4201PEA Polyester Arm Cap - Specify Color (only 200) \$339 pair

4201SSA LG Solid Surface arm caps (only 201) - Artic White or Marta Gray

Contact Customer Service

Leg Options

STANDARD Heavy gauge steel frame - Silver Metallic

4000CPF Custom powdercoat finish upcharge per color - NET

\$164

Oliver Tandem

| Product Code | Style | Туре | Description | Dime | nsions | Weight Cap. |
|--------------|---------------------------|------------------|--------------------------------------|-------------------|----------------|-------------|
| 201RCCR | Oliver | Tandem | Two Seat Low Back Open Arm Chair (No | Overall | Specific | 350 lbs. |
| | COM requirement : 5 yds e | each no repeats. | Int Arm) | 32.5h x 46w x 26d | SW: 42 sh:17.5 | each seat |

| <u>COM</u> | <u>Grade A</u> | <u>Grade B</u> | <u>Grade C</u> | <u>Grade D</u> | <u>Grade E</u> | <u>Grade F</u> | <u>Grade G</u> | <u>Grade H</u> | <u>Grade I</u> | <u>Grade J</u> | <u>Grade K</u> | <u>Grade L</u> | <u>Grade M</u> | <u>Grade N</u> |
|------------|----------------|----------------|----------------|----------------|----------------|----------------|----------------|----------------|----------------|----------------|----------------|----------------|----------------|----------------|
| \$3,511 | \$3,836 | \$3,966 | \$4,101 | \$4,236 | \$4,366 | \$4,501 | \$4,636 | \$4,766 | \$4,901 | \$5,031 | \$5,166 | \$5,301 | \$5,431 | \$5,661 |

| \$3,511 | \$3,836 | \$3,966 | \$4,101 | \$4,236 | \$4,366 | \$4,501 | \$4,636 | \$4,766 | \$4,901 | \$5,031 | \$5,166 | \$5,301 | \$5,431 | \$5,661 |
|---------|----------------|----------------|---|----------------|----------------|----------------|----------------|----------------|----------------|----------------|----------------|----------------|----------------|----------------|
| Produ | ct Code | St | yle | Ту | pe | | Description | | | | Dimer | nsions | | Weight Cap. |
| 201R0 | CRCR | Oli | Oliver Tandem COM requirement : 5 yds each no repeats. | | | | _ow Back Ope | n Arm Chair | | Ove | erall | Spe | cific | 350 lbs. |
| | | COM requirer | ment : 5 yds e | ach no repeat | s. | | (with Int Arm) | | | 32.5h x 46 | 6w x 26d | SW: 20 | sh:17.5 | each seat |
| COM | <u>Grade A</u> | <u>Grade B</u> | <u>Grade C</u> | <u>Grade D</u> | <u>Grade E</u> | Grade F | <u>Grade G</u> | <u>Grade H</u> | <u>Grade I</u> | <u>Grade J</u> | <u>Grade K</u> | <u>Grade L</u> | <u>Grade M</u> | <u>Grade N</u> |
| \$3,828 | \$4,153 | \$4,283 | \$4,418 | \$4,553 | \$4,683 | \$4,818 | \$4,953 | \$5,083 | \$5,218 | \$5,348 | \$5,483 | \$5,618 | \$5,748 | \$5,978 |

Oliver Tandem Options

Arm Cap Options

STANDARD Stainless Steel Arms No Upcharge

4201PEA Polyester Arm Cap - Specify Color (only 200) \$339 pair

4201SSA LG Solid Surface arm caps (only 201) - Artic White or Marta Gray

Contact Customer Service

Leg Options

STANDARD Heavy gauge steel frame - Silver Metallic No Upcharge
4000CPF Custom powdercoat finish upcharge per color - NET \$164

Oliver Tandem

| Produc | ct Code | St | yle | Ty | /pe | | Description | | | | Dime | nsions | | Weight Cap. |
|------------|---------|--|---------|---------|---------|------------------|---------------|-------------|------------|----------|---------|---------|-----------|-------------|
| 201A | ACCA | Oli | ver | Tan | dem | Two Seat L | ow Back Fully | Upholstered | | Ov | erall | Spe | ecific | 350 lbs. |
| | 7 | COM requirement : 6 yds each no repeats. | | cs. | CI | hair (No Int Arı | m) | | 32.5h x 40 | 6w x 26d | SW: 42 | sh:17.5 | each seat | |
| <u>COM</u> | Grade A | Grade B | Grade C | Grade D | Grade E | Grade F | Grade G | Grade H | Grade I | Grade J | Grade K | Grade L | Grade M | Grade N |

| \$3,431 | \$3,821 | \$3,977 | \$4,139 | \$4,301 | \$4,457 | \$4,619 | \$4,781 | \$4,937 | \$5,099 | \$5,255 | \$5,417 | \$5,579 | \$5,735 | \$6,011 |
|---------|--|----------------|----------------|----------------|----------------|----------------|-------------------|----------------|----------------|----------------|----------------|----------------|----------------|-------------|
| Produ | ct Code | St | yle | Ty | ре | | Description | | | | Dime | nsions | | Weight Cap. |
| 201A | CACA | Oli | ver | Tan | dem | Two Seat L | ow Back Fully | Upholstered | | Ov | erall | Spe | ecific | 350 lbs. |
| | COM requirement : 6 yds each no repeats. | | | | s. | Ch | aair (with Int Ai | rm) | а | 32.5h x 4 | 6w x 26d | SW: 20 | sh:17.5 | each seat |
| COM | <u>Grade A</u> | <u>Grade B</u> | <u>Grade C</u> | <u>Grade D</u> | <u>Grade E</u> | <u>Grade F</u> | <u>Grade G</u> | <u>Grade H</u> | <u>Grade I</u> | <u>Grade J</u> | <u>Grade K</u> | <u>Grade L</u> | <u>Grade M</u> | Grade N |
| \$3,755 | \$4,145 | \$4,301 | \$4,463 | \$4,625 | \$4,781 | \$4,943 | \$5,105 | \$5,261 | \$5,423 | \$5,579 | \$5,741 | \$5,903 | \$6,059 | \$6,335 |

Oliver Tandem Options

Arm Cap Options

STANDARD Stainless Steel Arms

No Upcharge

4201PEA Polyester Arm Cap - Specify Color (only 200)

\$339 pair

4201SSA LG Solid Surface arm caps (only 201) - Artic White or Marta Gray

Contact Customer Service

Leg Options

STANDARD Heavy gauge steel frame - Silver Metallic

4000CPF Custom powdercoat finish upcharge per color - NET

No Upcharge

\$164

Oliver Tandem

| 201R | RCCCR | Oli | iver | Tan | dem | Three Seat | Low Back Ope | n Arm Chair | | Ov | erall | Spe | ecific | 350 lbs. |
|------------|--------------------------|----------------|----------------|----------------|----------------|----------------|----------------|----------------|----------------|----------------|----------------|----------------|----------------|----------------|
| 4 | | COM require | ment : 8 yds e | each no repeat | S. | | (No Int Arm) | | | 32.5h x 6 | Ow x 26d | SW: 56 | sh:17.5 | each seat |
| <u>COM</u> | <u>Grade A</u> | <u>Grade B</u> | <u>Grade C</u> | <u>Grade D</u> | <u>Grade E</u> | <u>Grade F</u> | <u>Grade G</u> | <u>Grade H</u> | <u>Grade I</u> | <u>Grade J</u> | <u>Grade K</u> | <u>Grade L</u> | <u>Grade M</u> | <u>Grade N</u> |
| \$5,153 | \$5,673 | \$5,881 | \$6,097 | \$6,313 | \$6,521 | \$6,737 | \$6,953 | \$7,161 | \$7,377 | \$7,585 | \$7,801 | \$8,017 | \$8,225 | \$8,593 |
| Produ | uct Code | St | yle | Ту | rpe | | Description | | | | Dime | nsions | | Weight Cap. |
| 201RC | 201RCRCRCR Oliver Tandem | | | dem | Three Seat | Low Back Ope | en Arm Chair | | Ove | erall | Spe | ecific | 350 lbs. | |
| | | COM require | ment : 8 yds e | each no repeat | S. | | (with Int Arm) | | | 32.5h x 60 | Ow x 26d | SW: 20 | sh:17.5 | each seat |

Grade G

\$7,005

<u>Grade H</u>

\$7,213

<u>Grade I</u>

\$7,429

<u>Grade J</u>

\$7,637

Grade K

\$7,853

<u>Grade L</u>

\$8,069

<u>Grade M</u>

\$8,277

Description

Oliver Tandem Options

Grade A

\$5,725

Arm Cap Options

COM

\$5,205

STANDARD Stainless Steel Arms

No Upcharge

Grade F

\$6,789

<u>Grade E</u>

\$6,573

4201PEA Polyester Arm Cap - Specify Color (only 200)

<u>Grade B</u>

\$5,933

\$339 pair

\$164

4201SSA LG Solid Surface arm caps (only 201) - Artic White or Marta Gray

Style

Туре

Contact Customer Service

Leg Options

STANDARD Heavy gauge steel frame - Silver Metallic

No Upcharge

4000CPF Custom powdercoat finish upcharge per color - NET

Grade C

\$6,149

Grade D

\$6,365

Back to Index

Weight Cap.

Grade N

\$8,645

Dimensions

Oliver Tandem

| Product Code | Style | Туре | Description | Dimer | sions | Weight Cap. |
|--------------|---------------------------|------------------|---------------------------------------|-------------------|----------------|-------------|
| 201ACCCA | Oliver | Tandem | Three Seat Low Back Fully Upholstered | Overall | Specific | 350 lbs. |
| | COM requirement : 9 yds e | each no repeats. | Chair (No Int Arm) | 32.5h x 60w x 26d | SW: 56 sh:17.5 | each seat |

| COM | <u>Grade A</u> | <u>Grade B</u> | <u>Grade C</u> | <u>Grade D</u> | <u>Grade E</u> | <u>Grade F</u> | <u>Grade G</u> | <u>Grade H</u> | <u>Grade I</u> | <u>Grade J</u> | <u>Grade K</u> | <u>Grade L</u> | <u>Grade M</u> | <u>Grade N</u> |
|---------|----------------|----------------|----------------|----------------|----------------|----------------|----------------|----------------|----------------|----------------|----------------|----------------|----------------|----------------|
| \$4,792 | \$5,377 | \$5,611 | \$5,854 | \$6,097 | \$6,331 | \$6,574 | \$6,817 | \$7,051 | \$7,294 | \$7,528 | \$7,771 | \$8,014 | \$8,248 | \$8,662 |

| \$4,792 | \$5,377 | \$5,611 | \$5,854 | \$6,097 | \$6,331 | \$6,574 | \$6,817 | \$7,051 | \$7,294 | \$7,528 | \$7,771 | \$8,014 | \$8,248 | \$8,662 |
|------------|----------------|-------------|----------------|----------------|----------------|--|----------------|----------------|----------------|----------------|----------------|----------------|----------------|----------------|
| Produ | ıct Code | St | :yle | Ту | ре | | Description | | | | Dimer | nsions | | Weight Cap. |
| 201AC | ACACA | Oli | iver | Tand | lem | Three Seat I | ow Back Fully | Upholstered | | Ove | rall | Spe | cific | 350 lbs. |
| | | COM require | ment : 9 yds e | ach no repeat | S. | Three Seat Low Back Fully Upholstered Chair (with Int Arm) | | | | 32.5h x 60 | w x 26d | SW: 20 | sh:17.5 | each seat |
| <u>COM</u> | <u>Grade A</u> | Grade B | <u>Grade C</u> | <u>Grade D</u> | <u>Grade E</u> | <u>Grade F</u> | <u>Grade G</u> | <u>Grade H</u> | <u>Grade I</u> | <u>Grade J</u> | <u>Grade K</u> | <u>Grade L</u> | <u>Grade M</u> | <u>Grade N</u> |
| \$5,117 | \$5,702 | \$5,936 | \$6,179 | \$6,422 | \$6,656 | \$6,899 | \$7,142 | \$7,376 | \$7,619 | \$7,853 | \$8,096 | \$8,339 | \$8,573 | \$8,987 |

Oliver Tandem Options

Arm Cap Options

STANDARD Stainless Steel Arms No Upcharge

4201PEA Polyester Arm Cap - Specify Color (only 200) \$339 pair

4201SSA LG Solid Surface arm caps (only 201) - Artic White or Marta Gray

Contact Customer Service

Leg Options

STANDARD Heavy gauge steel frame - Silver Metallic No Upcharge
4000CPF Custom powdercoat finish upcharge per color - NET \$164

Oliver Tandem

| Produ | ıct Code | St | yle | Ту | rpe | | Description | | | | Dime | nsions | | Weight Cap. |
|-----------------------|---------------------------|---------------------------|---------------------------|---------------------------|---------------------------|---------------------------|---------------------------|---------------------------|---------------------------|---------------------------|---------------------------|---------------------------|---------------------------|---------------------------|
| 201AC | AOACA | Oli | iver | Tan | dem | Fully Lipholet | ered Chair - Ot | toman Chair | | Ov | erall | Spe | cific | 350 lbs. |
| | | COM require | ment : 9 yds e | each no repeat | S. | Fully Opnoist | erea Criair - Oi | .toman - Chair | | 32.5h x 60 | Ow x 26d | SW: 20 | each seat | |
| <u>COM</u> \$5,504 | <u>Grade A</u> \$6,089 | <u>Grade B</u> \$6,323 | <u>Grade C</u> \$6,566 | <u>Grade D</u> \$6,809 | <u>Grade E</u> \$7,043 | <u>Grade F</u> \$7,286 | <u>Grade G</u> \$7,529 | <u>Grade H</u> \$7,763 | <u>Grade I</u> \$8,006 | <u>Grade J</u> \$8,240 | <u>Grade K</u> \$8,483 | <u>Grade L</u> \$8,726 | <u>Grade M</u> \$8,960 | <u>Grade N</u> \$9,374 |
| | ıct Code | | yle | | \$7,043 'pe | \$7,286 | Description | \$7,765 | \$8,006 | \$8,240 | | nsions | \$8,960 | \$9,574 Weight Cap. |
| 201 | 000 | Oli | iver | Ber | nch | | | | | 01/ | erall | Sno | cific | Z5∩ lbe |



COM requirement: 4 yds each no repeats.

60 wide Bench

Overall each seat SW: 60 sh:17.5 18h x 60w x 26d



| <u>COM</u> | Grade A | <u>Grade B</u> | <u>Grade C</u> | Grade D | <u>Grade E</u> | <u>Grade F</u> | <u>Grade G</u> | Grade H | <u>Grade I</u> | <u>Grade J</u> | Grade K | <u>Grade L</u> | Grade M | <u>Grade N</u> |
|------------|---------|----------------|----------------|---------|----------------|----------------|----------------|---------|----------------|----------------|---------|----------------|---------|----------------|
| \$3,176 | \$3,436 | \$3,540 | \$3,648 | \$3,756 | \$3,860 | \$3,968 | \$4,076 | \$4,180 | \$4,288 | \$4,392 | \$4,500 | \$4,608 | \$4,712 | \$4,896 |

Product Code Style Туре Description Dimensions Weight Cap.



201-t

List Price Contact Customer Service Table

Tandem Side Table

Overall 17.5 h x 21.5 w x 21.5 d Specific N/A

N/A

Oliver Tandem Options

Arm Cap Options

STANDARD Stainless Steel Arms

No Upcharge

4201PEA Polyester Arm Cap - Specify Color (only 200)

\$339 pair

4201SSA LG Solid Surface arm caps (only 201) - Artic White or Marta Gray

Oliver

Contact Customer Service

Leg Options

STANDARD Heavy gauge steel frame - Silver Metallic

No Upcharge

4000CPF Custom powdercoat finish upcharge per color - NET

\$164

Table Options

LAMINATE STANDARD: standard IOA laminates

No Charge

4000CLC Custom Wilsonart laminate upcharge per color - NET

\$324

SOLID SURFACE STANDARD: Arctic White

Contact Customer Service

4000CSC Custom LG Solid Surface upcharge per color - NET

Contact Customer Service

Paola Tandem

| Product Code | S | tyle | rle Type Description | | | | | | | Dime | nsions | | Weight Cap. |
|-----------------|-------------|----------------|----------------------|----------------|----------------|----------------|----------------|----------------|-------------------|----------------|----------------|----------------|-------------------|
| 303 | Pa | aola | Tand | dem | Low F | Back Open Arm | n Chair | | Ove | erall | Spe | ecific | — 350 lbs. |
| | COM require | ment : 2 yds e | each no repeat | s. | LOW L | ack open Am | r Gridii | | 32h x 24 | w x 23.5d | Seat: 18 | 8h x 20w | 330 lbs. |
| COM Grade | A Grade B | <u>Grade C</u> | <u>Grade D</u> | <u>Grade E</u> | <u>Grade F</u> | <u>Grade G</u> | <u>Grade H</u> | <u>Grade I</u> | <u>Grade J</u> | <u>Grade K</u> | <u>Grade L</u> | <u>Grade M</u> | <u>Grade N</u> |
| \$1,386 \$1,516 | \$1,568 | \$1,622 | \$1,676 | \$1,728 | \$1,782 | \$1,836 | \$1,888 | \$1,942 | \$1,994 | \$2,048 | \$2,102 | \$2,154 | \$2,246 |
| Product Code | S | tyle | Ту | ре | | Description | | | | Dime | nsions | | Weight Cap. |
| 303A | Pá | aola | Tand | dem | Low Book Or | on Arm Chair | Add-On Chair | | Ov | erall | Spe | ecific | — 350 lbs. |
| | COM require | ment : 2 yds e | each no repeat | s. | LOW BACK OF | en Arm Chair | Add-On Chair | | 32h x 20w x 23.5d | | Seat: 18 | 8h x 20w | — 350 lbs. |
| COM Grade | A Grade B | <u>Grade C</u> | <u>Grade D</u> | <u>Grade E</u> | <u>Grade F</u> | <u>Grade G</u> | <u>Grade H</u> | <u>Grade I</u> | <u>Grade J</u> | <u>Grade K</u> | <u>Grade L</u> | <u>Grade M</u> | <u>Grade N</u> |

\$1,633

\$1,685

\$1,739

\$1,579

Paola Tandem Options

\$1,313

\$1,365

Arm Cap Options

STANDARD Wood arm caps - Must specify Finish

No Upcharge

4303PEA Polyester Arm Caps - Must specify IOA standard color

\$339 pair

\$1,419

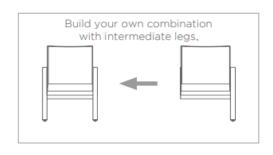
\$1,473

\$1,525

Base Options

\$1,183

STANDARD Heavy gauge steel frame - Silver Metallic No Upcharge
4000CPF Custom powdercoat finish upcharge per color - NET \$164



\$1,791

\$1,845

\$1,899

\$1,951

*Applies to all tandem chairs

Back to Index

\$2,043

Paola Tandem

| Produc | ct Code | St | yle | Ту | pe | | Description | | | | Dime | nsions | | Weight Cap. |
|------------|----------------|----------------|----------------|----------------|----------------|----------------|-----------------|----------------|----------------|----------------|----------------|----------------|----------------|----------------|
| 303- | -650 | Pa | ola | Tand | dem | Lava Da alai | Davistuia Ossas | A Cla a in | | Ove | erall | Spe | ecific | CEO II |
| | | COM requirer | ment : 3 yds e | ach no repeat | s. | Low Back I | Bariatric Open | Arm Chair | | 32h x 32\ | w x 23.5d | Seat: 18 | 8h x 28w | – 650 lbs. |
| COM | <u>Grade A</u> | <u>Grade B</u> | Grade C | Grade D | <u>Grade E</u> | <u>Grade F</u> | Grade G | <u>Grade H</u> | <u>Grade I</u> | Grade J | <u>Grade K</u> | <u>Grade L</u> | <u>Grade M</u> | Grade N |
| \$1,558 | \$1,753 | \$1,831 | \$1,912 | \$1,993 | \$2,071 | \$2,152 | \$2,233 | \$2,311 | \$2,392 | \$2,470 | \$2,551 | \$2,632 | \$2,710 | \$2,848 |
| Produc | ct Code | St | yle | Ту | ре | | Description | | | | Dime | nsions | | Weight Cap. |
| 303-6 | 650A | Pa | ola | Tand | dem | Low Back | Open Arm Ch | air Add-On | | Ove | erall | Spe | ecific | CEO II |
| | | COM requirer | ment : 3 yds e | ach no repeat | s. | | Bariatric Chair | | | 32h x 30v | w x 23.5d | Seat: 18 | 8h x 28w | – 650 lbs. |
| <u>COM</u> | <u>Grade A</u> | <u>Grade B</u> | <u>Grade C</u> | <u>Grade D</u> | <u>Grade E</u> | <u>Grade F</u> | <u>Grade G</u> | <u>Grade H</u> | <u>Grade I</u> | <u>Grade J</u> | <u>Grade K</u> | <u>Grade L</u> | <u>Grade M</u> | <u>Grade N</u> |
| \$1,393 | \$1,588 | \$1,666 | \$1,747 | \$1,828 | \$1,906 | \$1,987 | \$2,068 | \$2,146 | \$2,227 | \$2,305 | \$2,386 | \$2,467 | \$2,545 | \$2,683 |

Paola Tandem Options

Arm Cap Options

STANDARD Wood arm caps - Must specify Finish


No Upcharge

4303PEA Polyester Arm Caps - Must specify IOA standard color

\$339 pair

Base Options

STANDARD Heavy gauge steel frame - Silver Metallic No Upcharge
4000CPF Custom powdercoat finish upcharge per color - NET \$164



*Applies to all tandem chairs

Paola Tandem

| Product Code | St | yle | Ty | ре | | Description | | | | Dime | nsions | | Weight Cap. |
|--|-------------|---------------------------|---------------------------|---------------------------|---------------------------|---------------------------|---------------------------|---------------------------|----------|-----------|---------------------------|---------------------------|------------------------|
| 303/2 | Pa | ola | Tan | dem | Two Seater | Open Arm Ch | nair Without | | Ove | erall | Spe | cific | 350 lbs. |
| | COM require | ment : 3 yds e | each no repeat | S. | Inte | mediate Open | Arm | | 32h x 46 | w x 23.5d | Seat: 18 | h x 40w | each seat |
| <u>COM</u> <u>Grade A</u> \$2,221 \$2,416 | | <u>Grade C</u> \$2,575 | <u>Grade D</u> \$2,656 | <u>Grade E</u> \$2,734 | <u>Grade F</u> \$2,815 | <u>Grade G</u> \$2,896 | <u>Grade H</u> \$2,974 | <u>Grade I</u> \$3,055 | Grade J | Grade K | <u>Grade L</u> \$3,295 | <u>Grade M</u> \$3,373 | Grade N |
| \$2,221 \$2,410 | \$2,494 | \$2,575 yle | | \$2,734 rpe | ⊅∠,815 | Description | ΦΖ,974 | φο,USS | \$3,133 | \$3,214 | nsions | Φ3,373 | \$3,511 Weight Cap. |

| Product Code | Style | Type | Description | Dimer | nsions | Weight Cap. |
|--------------|----------------------------|-----------------|-------------------------------------|-------------------|-----------------|-------------|
| 303/3 | Paola | Tandem | Three Seater Open Arm Chair Without | Overall | Specific | 350 lbs. |
| | COM requirement : 5 yds ea | ach no repeats. | Intermediate Open Arms | 32h x 68w x 23.5d | Seat: 18h x 60w | each seat |

| <u>COM</u> | <u>Grade A</u> | <u>Grade B</u> | <u>Grade C</u> | <u>Grade D</u> | <u>Grade E</u> | <u>Grade F</u> | <u>Grade G</u> | <u>Grade H</u> | <u>Grade I</u> | <u>Grade J</u> | <u>Grade K</u> | <u>Grade L</u> | <u>Grade M</u> | <u>Grade N</u> |
|------------|----------------|----------------|----------------|----------------|----------------|----------------|----------------|----------------|----------------|----------------|----------------|----------------|----------------|----------------|
| \$3,293 | \$3,618 | \$3,748 | \$3,883 | \$4,018 | \$4,148 | \$4,283 | \$4,418 | \$4,548 | \$4,683 | \$4,813 | \$4,948 | \$5,083 | \$5,213 | \$5,443 |

Paola Tandem Options

Arm Cap Options

STANDARD Wood arm caps - Must specify Finish

No Upcharge

4303PEA Polyester Arm Caps - Must specify IOA standard color

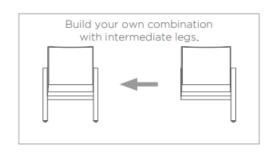
\$339 pair

Base Options

STANDARD Heavy gauge steel frame - Silver Metallic

No Upcharge
4000CPF Custom powdercoat finish upcharge per color - NET

\$164



*Applies to all tandem chairs

Paola Tandem

| Produ | uct Code | St | yle | Ту | pe | | Description | | | | Dime | nsions | | Weight Cap. |
|---------|----------------|----------------|----------------|----------------|----------------|----------------|----------------|----------------|----------------|----------------|----------------|----------------|----------------|-------------------|
| 303 | ЗНВ | Pa | ola | Tan | dem | High Back | Open Arm Cha | air (Single / | | Ove | erall | Spe | ecific | — 350 lbs. |
| | | COM require | ment : 2 yds e | ach no repeat | S. | | Starter) | | | 39h x 24v | w x 23.5d | Seat: 18 | 3h x 20w | — 350 lbs. |
| F | | | | | | | | | | | | • | | |
| COM | <u>Grade A</u> | Grade B | <u>Grade C</u> | <u>Grade D</u> | <u>Grade E</u> | <u>Grade F</u> | <u>Grade G</u> | <u>Grade H</u> | <u>Grade I</u> | <u>Grade J</u> | <u>Grade K</u> | <u>Grade L</u> | <u>Grade M</u> | Grade N |
| \$1,650 | \$1,780 | \$1,832 | \$1,886 | \$1,940 | \$1,992 | \$2,046 | \$2,100 | \$2,152 | \$2,206 | \$2,258 | \$2,312 | \$2,366 | \$2,418 | \$2,510 |
| Produ | uct Code | St | yle | Ту | pe | | Description | | | | Dime | nsions | | Weight Cap. |
| 303 | 3НВА | Pa | ola | Tan | dem | High Back C | hair Open Arn | n Chair - Add | | Ove | erall | Spe | ecific | — 350 lbs. |
| | | COM require | ment : 2 yds e | each no repeat | s. | | On | | | 39h x 22 | w x 23.5d | Seat: 18 | 3h x 20w | — 350 IDS. |
| COM | <u>Grade A</u> | <u>Grade B</u> | <u>Grade C</u> | <u>Grade D</u> | <u>Grade E</u> | <u>Grade F</u> | Grade G | <u>Grade H</u> | <u>Grade I</u> | <u>Grade J</u> | <u>Grade K</u> | <u>Grade L</u> | <u>Grade M</u> | <u>Grade N</u> |
| \$1,325 | \$1,455 | \$1.507 | \$1.561 | \$1.615 | \$1.667 | \$1,721 | \$1,775 | \$1.827 | \$1,881 | \$1.933 | \$1.987 | \$2.041 | \$2.093 | \$2.185 |

Paola Tandem Options

Arm Cap Options

STANDARD Wood arm caps - Must specify Finish

No Upcharge

4303PEA Polyester Arm Caps - Must specify IOA standard color

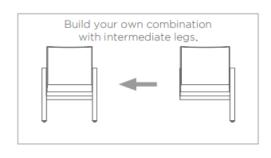
\$339 pair

Base Options

STANDARD Heavy gauge steel frame - Silver Metallic

No Upcharge
4000CPF Custom powdercoat finish upcharge per color - NET

\$164



*Applies to all tandem chairs

Paola Tandem

| Produ | ct Code | St | yle | Ту | pe | | Description | | | | Dime | nsions | | Weight Cap. |
|-----------------------|---------------------------|---------------------------|---------------------------|---------------------------|---------------------------|---------------------------|---------------------------|---------------------------|---------------------------|---------------------------|---------------------------|---------------------------|---------------------------|---------------------------|
| 303H | IB-650 | Pa | ola | Tand | dem | Lligh Book | Pariatria Ona | o Arm Chair | | Ove | erall | Spe | ecific | SEO Ibs |
| | | COM requirer | ment : 3 yds e | ach no repeat | s. | High Back | Bariatric Ope | n Arm Chair | | 39h x 32.5 | w x 23.5d | Seat: 18 | 8h x 28w | - 650 lbs. |
| <u>COM</u> | <u>Grade A</u> | <u>Grade B</u> | <u>Grade C</u> | <u>Grade D</u> | <u>Grade E</u> | <u>Grade F</u> | <u>Grade G</u> | <u>Grade H</u> | <u>Grade I</u> | <u>Grade J</u> | <u>Grade K</u> | <u>Grade L</u> | <u>Grade M</u> | <u>Grade N</u> |
| \$1,906 | \$2,101 | \$2,179 | \$2,260 | \$2,341 | \$2,419 | \$2,500 | \$2,581 | \$2,659 | \$2,740 | \$2,818 | \$2,899 | \$2,980 | \$3,058 | \$3,196 |
| Produ | ıct Code | St | yle | Ту | pe | | Description | | | | Dime | nsions | | Weight Cap. |
| 303HE | 3-650A | Pa | ola | Tand | dem | High Back Ba | riatric Open A | Arm Chair Add- | | Ove | erall | Spe | ecific | – 650 lbs. |
| | | COM requirer | ment : 3 yds e | ach no repeat | s. | | On | | | 39h x 30 | w x 23.5d | Seat: 18 | 8h x 28w | – 630 lbs. |
| <u>COM</u> \$1,509 | Grade A \$1,704 | <u>Grade B</u> \$1,782 | <u>Grade C</u> \$1,863 | <u>Grade D</u> \$1,944 | <u>Grade E</u> \$2,022 | <u>Grade F</u> \$2,103 | <u>Grade G</u> \$2,184 | <u>Grade H</u> \$2,262 | <u>Grade I</u> \$2,343 | <u>Grade J</u> \$2,421 | <u>Grade K</u> \$2,502 | <u>Grade L</u> \$2,583 | <u>Grade M</u> \$2,661 | <u>Grade N</u> \$2,799 |

Paola Tandem Options

Arm Cap Options

STANDARD Wood arm caps - Must specify Finish


No Upcharge

4303PEA Polyester Arm Caps - Must specify IOA standard color

\$339 pair

Base Options

STANDARD Heavy gauge steel frame - Silver Metallic No Upcharge
4000CPF Custom powdercoat finish upcharge per color - NET \$164



*Applies to all tandem chairs

Paola Tandem

| Produ | ct Code | St | yle | Ту | ре | | Description | | | | Dime | nsions | | Weight Cap. |
|---------|------------------|----------------|-----------------------|---------|----------------|----------------|----------------------------------|--------------|----------------|------------------------|----------------|----------------|-------------------|-----------------------|
| 3031 | HB/2 | | ola ment : 3 vds e | Tand | dem s. | | wo Seater Ope Intermediate C | | | Ove 39h x 46 | w x 23.5d | · | ecific h x 40w | 350 lbs. each seat |
| | | · | Š | · | | | | | | | | I | | |
| COM | <u>Grade A</u> | <u>Grade B</u> | <u>Grade C</u> | Grade D | <u>Grade E</u> | <u>Grade F</u> | <u>Grade G</u> | Grade H | <u>Grade I</u> | <u>Grade J</u> | <u>Grade K</u> | <u>Grade L</u> | <u>Grade M</u> | <u>Grade N</u> |
| \$2,310 | \$2,505 | \$2,583 | \$2,664 | \$2,745 | \$2,823 | \$2,904 | \$2,985 | \$3,063 | \$3,144 | \$3,222 | \$3,303 | \$3,384 | \$3,462 | \$3,600 |
| | | | | | | | | | | | | | | |
| Produ | ct Code | St | yle | Ту | pe | | Description | | | | Dime | nsions | | Weight Cap. |
| | nct Code HB/3 | | yle ola | | pe dem | High Back T | Description hree Seat Ope | en Arm Chair | | Ove | | | ecific | Weight Cap. 350 lbs. |
| | | Pa | ola | | dem | • | | | | | | Spe | h x 60w | |
| | | Pa | ola | Tand | dem | • | hree Seat Ope | | Grade I | | erall | Spe | | 350 lbs. |

Paola Tandem Options

Arm Cap Options

STANDARD Wood arm caps - Must specify Finish

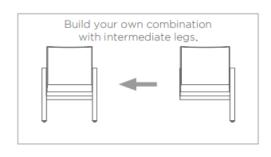
No Upcharge

4303PEA Polyester Arm Caps - Must specify IOA standard color

\$339 pair

Base Options

STANDARD Heavy gauge steel frame - Silver Metallic No Upcharge
4000CPF Custom powdercoat finish upcharge per color - NET \$164



*Applies to all tandem chairs

4000CPF Custom powdercoat finish upcharge per color - NET

Paola Tandem

| 70700 | St | yle | Ту | pe | | Description | | | | Dime | nsions | | Weight Cap. | |
|--------------------------------|---------------------------|---------------------------|---------------------------|---------------------------|---------------------------|-----------------------------------|---------------------------|---------------------------|---------------------------|---------------------------|---------------------------|---------------------------|---------------------------------|--|
| 303BC | Pa | ola | Tand | dem | Sina | le Ottoman/Be | ench | | Ove | erall | Spe | cific | 3 50 lbs. | |
| | COM require | ment : 1 yds ea | ach no repeats | i. | 5.119 | ie ottomary Be | in Gi | | 18h x 24v | w x 23.5d | N, | /A | | |
| COM Grade A | <u>Grade B</u> | <u>Grade C</u> | <u>Grade D</u> | <u>Grade E</u> | <u>Grade F</u> | <u>Grade G</u> | <u>Grade H</u> | <u>Grade I</u> | <u>Grade J</u> | <u>Grade K</u> | <u>Grade L</u> | <u>Grade M</u> | <u>Grade N</u> | |
| \$1,035 \$1,100 | \$1,126 | \$1,153 | \$1,180 | \$1,206 | \$1,233 | \$1,260 | \$1,286 | \$1,313 | \$1,339 | \$1,366 | \$1,393 | \$1,419 | \$1,465 | |
| Product Code | St | yle | Ту | pe | | Description | | | | Dimensions | | | | |
| 303BC2 | Pa | ola | Tand | dem | т | wo Seat Bencl | | | Overall Specific | | | cific | 350 lbs. | |
| | COM require | ment : 2 yds e | ach no repeat | s. | ' | wo seat Benef | | | 18h x 48\ | w x 23.5d | N, | /A | each seat | |
| COM Grade A \$1,348 \$1,478 | <u>Grade B</u> \$1,530 | <u>Grade C</u> \$1,584 | <u>Grade D</u> \$1,638 | <u>Grade E</u> \$1,690 | <u>Grade F</u> \$1,744 | <u>Grade G</u> \$1,798 | <u>Grade H</u> \$1,850 | <u>Grade I</u> \$1,904 | <u>Grade J</u> \$1,956 | <u>Grade K</u> \$2,010 | <u>Grade L</u> \$2,064 | <u>Grade M</u> \$2,116 | <u>Grade N</u> \$2,208 | |
| | | | | | | | | | | | | | | |
| Product Code | St | مار | Tv | ne | | Description | | | | Dimensions | | | Weight Can | |
| Product Code 303BC3 | | yle Iola | Ty Tand | | | Description | | | Ove | | | cific | | |
| | Pa | ola | | dem | ТІ | Description nree Seat Benc | h | | Ove 18h x 72v | erall | Spe | ecific /A | Weight Cap. 350 lbs. each seat | |

\$164

Paola Tandem

| FTOGG | ct Code | St | yle | Ту | pe | | Description | | | | Dime | nsions | | Weight Cap. |
|-------------------------|---------------------------|----------------------------------|------------------------------|---------------------------|-----------------------------|---------------------------|---------------------------|---------------------------|---------------------------|---------------------------|---------------------------|---------------------------|---------------------------|---------------------------|
| 303-6 | 650BC | Pa | ola | Tand | dem | Bariat | ric Single Seat | Bench | | Ove | erall | Spe | ecific | – 650 lbs. |
| | T | COM requirer | ment : 1 yds ea | ach no repeats | 5. | Jana. | 6 | 36.161. | | 18h x 24v | w x 23.5d | N, | /A | 000 100. |
| COM | <u>Grade A</u> | <u>Grade B</u> | <u>Grade C</u> | <u>Grade D</u> | <u>Grade E</u> | <u>Grade F</u> | <u>Grade G</u> | <u>Grade H</u> | <u>Grade I</u> | <u>Grade J</u> | <u>Grade K</u> | <u>Grade L</u> | <u>Grade M</u> | Grade N |
| \$1,218 | \$1,283 | \$1,309 | \$1,336 | \$1,363 | \$1,389 | \$1,416 | \$1,443 | \$1,469 | \$1,496 | \$1,522 | \$1,549 | \$1,576 | \$1,602 | \$1,648 |
| Produ | ct Code | St | yle | Ту | pe | | Description | | | | Dime | nsions | | Weight Cap. |
| 303-6 | 50BC2 | Pa | ola | Tand | dem | Dari | iatric 2-Seat Be | nch | | Ove | erall | Spe | ecific | – 650 lbs. |
| | | COM requirer | ment : 2 yds e | ach no repeat | s. | Buri | atric 2 deat be | inen | | 18h x 48\ | w x 23.5d | N | /A | _ 030 183. |
| | | | | | | | | | | | | | | |
| <u>COM</u> \$1,462 | <u>Grade A</u> \$1,592 | <u>Grade B</u> \$1,644 | <u>Grade C</u> \$1,698 | <u>Grade D</u> \$1,752 | <u>Grade E</u> \$1,804 | <u>Grade F</u> \$1,858 | <u>Grade G</u> \$1,912 | <u>Grade H</u> \$1,964 | <u>Grade I</u> \$2,018 | <u>Grade J</u> \$2,070 | <u>Grade K</u> \$2,124 | <u>Grade L</u> \$2,178 | <u>Grade M</u> \$2,230 | <u>Grade N</u> \$2,322 |
| \$1,462 | | \$1,644 | | | \$1,804 | | | | | | \$2,124 | | | \$2,322 |
| \$1,462 Produ | \$1,592 | \$1,644 | \$1,698 | \$1,752 | \$1,804 pe | \$1,858 | \$1,912 Description | \$1,964 | | \$2,070 | \$2,124 | \$2,178 nsions | | \$2,322 Weight Cap |
| \$1,462 Produ | \$1,592 ct Code | \$1,644 St ; | \$1,698 yle ola | \$1,752 Ty | \$1,804 pe dem | \$1,858 | \$1,912 | \$1,964 | | \$2,070 | \$2,124 Dime | \$2,178 nsions Spe | \$2,230 | |

STANDARD Heavy gauge steel frame - Silver Metallic

No Upcharge

4000CPF Custom powdercoat finish upcharge per color - NET

\$164



Recliners

Annina Recliner

| Produ | uct Code | St | yle | Ту | pe | | Description | | | | Dime | nsions | | Weight Cap. |
|-----------------------|---------------------------|---------------------------|---------------------------|---------------------------|---------------------------|----------------------------------|---------------------------|---------------------------|---------------------------|----------------------------------|----------------------------------|----------------------------------|----------------------------------|---------------------------|
| 40 |)8-17 | Anı | nina | Rec | liner | Failsafe Recli | ner with Self-I | Rising Footrest | | Ov | erall | Spe | ecific | – 350 lbs. |
| | | COM require | ment : 7 yds e | each no repeat | S. | | on Wood Leg | gs | | 29w x 33, | /61d x 42h | sh: 18 | SW: 22 | – 350 lbs. |
| <u>COM</u> \$5,311 | Grade A \$5,766 | <u>Grade B</u> \$5,948 | Grade C \$6,137 | <u>Grade D</u> \$6,326 | <u>Grade E</u> \$6,508 | <u>Grade F</u> \$6,697 | <u>Grade G</u> \$6,886 | <u>Grade H</u> \$7,068 | <u>Grade I</u> \$7,257 | <u>Grade J</u> \$7,439 | <u>Grade K</u> \$7,628 | <u>Grade L</u> \$7,817 | <u>Grade M</u> \$7,999 | Grade N \$8,321 |
| Produ | uct Code | St | yle | Ту | pe | Description Dime Overall | | | | | | nsions | | Weight Cap. |
| 408 | -64ng | Anı | nina | Rec | liner | Pacli | ner with Caste | ar Basa | | ecific | – 350 lbs. | | | |
| | | COM require | ment : 7 yds e | ach no repeat | s. | rtee | ner with east. | S. Buse | | 29w x 34, | /39d x 40h | sh: 18 | SW: 22 | 330 163. |
| COM \$4,020 | Grade A \$4,475 | Grade B \$4,657 | <u>Grade C</u> \$4,846 | Grade D \$5,035 | Grade E \$5,217 | <u>Grade F</u> \$5,406 | <u>Grade G</u> \$5,595 | <u>Grade H</u> \$5,777 | <u>Grade I</u> \$5,966 | Grade J \$6,148 | Grade K \$6,337 | <u>Grade L</u> \$6,526 | Grade M \$6,708 | <u>Grade N</u> \$7,030 |
| Annina I | Recliner (| Options | | | | | | | | | | | | |
| Arm Cap | Options | | | | | | | Casters O | ptions | | | | | |
| STANDARD |) Upholstered | Arm Caps | | | | No Upcharge | | STANDARD | 2 front fixed o | casters and 2 s | wivel locking r | ear casters | No Upcharg | е |
| STANDARD |) Wood Arm (| Caps In Ioa Stan | dard Finish - S | pecify Finish C | olor | No Upcharge | | 4611cls-3 | 11 style mech | not PR with 3 | 5" cl | | \$1,51 | 7 |
| 4408PEA | Polyester Arı | m Caps - Specif | fy Color | | | \$339 | pair | | | | | | | |
| 4408PSS | S Solid Surface | e Arm Caps - Ar | tic White Or G | irey (New Style | e) Cont | act Customer S | Service | Leg Optio | ONS - only on 4 | 108-17 models | | | | |
| | | | | | | | | STANDARD | Wood legs - | IOA standard 1 | finishes - Spec | cify Color | No Upcharg | е |
| Footrest | Lever Option | ons | | | | | | 4408AL | Aluminum leg | gs | | | \$31 | 5 |
| STANDARD | Steel Footres | st Lever - Stanc | lard IOA Finish | (Standard Lev | ver) | No Upcharge | | | | | | | | |
| 4000PFL | Polyester lev | er standard col | or | | | \$246 | | | | | | | | |
| 4000PFL | Polyester lev | er custom colo | r | | | \$410 | ' | | | | | | | |

Annina Recliner

4000PFL Polyester lever custom color

| Produ | ct Code | St | :yle | Ту | pe | | Description | | | | Dime | nsions | | Weight Cap. |
|------------|----------------|-----------------|-----------------|-----------------|----------------|----------------|----------------|----------------|-----------------|------------------|------------------|----------------|----------------|----------------|
| 408-17- | -P4-500 | Anı | nina | Rec | liner | Multi-Lock | Recliner with | n Self-Rising | | Ov | erall | Spe | ecific | FFO lbs |
| | | COM require | ment : 7 yds e | ach no repeat | s. | Footrest | on Casters, P | lus 4 width | | 33w x 33, | /61d x 42h | sh: 18 | SW: 26 | - 550 lbs. |
| <u>COM</u> | <u>Grade A</u> | <u>Grade B</u> | <u>Grade C</u> | <u>Grade D</u> | <u>Grade E</u> | <u>Grade F</u> | <u>Grade G</u> | <u>Grade H</u> | <u>Grade I</u> | <u>Grade J</u> | <u>Grade K</u> | <u>Grade L</u> | <u>Grade M</u> | <u>Grade N</u> |
| \$5,624 | \$6,079 | \$6,261 | \$6,450 | \$6,639 | \$6,821 | \$7,010 | \$7,199 | \$7,381 | \$7,570 | \$7,752 | \$7,941 | \$8,130 | \$8,312 | \$8,634 |
| Annina F | Recliner C | Options | | | | | | | | | | | | |
| Arm Cap | Options | | | | | | 1 | Casters O | ptions | | | | | |
| STANDARD | Upholstered / | Arm Caps | | | | No Upcharge | | STANDARD | 2 front fixed o | casters and 2 s | wivel locking re | ear casters | No Upcharge |) |
| STANDARD | Wood Arm C | aps In Ioa Stan | dard Finish - S | pecify Finish C | olor | No Upcharge | | | More Caster o | options availble | e | | | |
| 4408PEA | Polyester Arr | n Caps - Specif | fy Color | | | \$339 | pair | | | | | | | |
| 4408PSS | Solid Surface | Arm Caps - Ar | tic White Or G | rey (New Style | e) Conta | act Customer S | Service | Leg Optio | ONS - only on 4 | 108-17 models | | | | |
| | | | | | | | | STANDARD | Wood legs - | IOA standard 1 | finishes - Spec | ify Color | No Upcharge |) |
| Footrest | Lever Optic | ns | | | | | | 4408AL | Aluminum leg | js | | | \$315 | |
| STANDARD | Steel Footres | t Lever - Stanc | dard IOA Finish | (Standard Lev | ver) | No Upcharge | | | | | | | | |
| 4000PFL | Polyester leve | er standard col | or | | | \$246 | | | | | | | | |

\$410

Cama Recliner

| Produ | ct Code | St | yle | Ту | ре | | Description | | | | Dime | nsions | | Weight Cap. |
|-----------------------|----------------------------------|---------------------------|---------------------------|---------------------------|---------------------------|----------------------------------|---------------------------|---------------------------|----------------------------------|---------------------------|---------------------------|---------------------------|---------------------------|---------------------------|
| 108 | 3-NL | Са | ma | Recl | iner | Padeida Chair | No Vortica | al Column Lift | | Ove | erall | Spe | cific | – 350 lbs. |
| 5 | | COM requirer | ment : 6 yds e | each no repeat | s. | Bedside Chail | - NO Vertica | a Column Liit | | 27w x 34/ | 63d x 45h | sh: 18/21 | ah: 24/27 | - 330 lbs. |
| COM \$4,139 | <u>Grade A</u> \$4,529 | <u>Grade B</u> \$4,685 | <u>Grade C</u> \$4,847 | <u>Grade D</u> \$5,009 | Grade E \$5,165 | <u>Grade F</u> \$5,327 | <u>Grade G</u> \$5,489 | <u>Grade H</u> \$5,645 | <u>Grade I</u> \$5,807 | <u>Grade J</u> \$5,963 | <u>Grade K</u> \$6,125 | <u>Grade L</u> \$6,287 | <u>Grade M</u> \$6,443 | <u>Grade N</u> \$6,719 |
| Produ | ct Code | St | yle | Ту | ре | | Description | | | | Dime | nsions | | Weight Cap. |
| 108 | 3-56 | Ca | ma | Recl | iner | Infinite-Lock | ing Back Recli | ner with Lay | | Ove | erall | Spe | cific | EEO llee |
| | | COM requirer | ment : 7 yds e | ach no repeat | s. | | Flat Feature | | | 32w x 37/ | 72d x 45h | sh: 24" | w x 18"h | - 550 lbs |
| <u>COM</u> | <u>Grade A</u> | <u>Grade B</u> | <u>Grade C</u> | <u>Grade D</u> | <u>Grade E</u> | <u>Grade F</u> | <u>Grade G</u> | <u>Grade H</u> | <u>Grade I</u> | <u>Grade J</u> | <u>Grade K</u> | <u>Grade L</u> | <u>Grade M</u> | <u>Grade N</u> |
| \$5,525 | \$5,980 | \$6,162 | \$6,351 | \$6,540 | \$6,722 | \$6,911 | \$7,100 | \$7,282 | \$7,471 | \$7,653 | \$7,842 | \$8,031 | \$8,213 | \$8,535 |
| Cama Re | ecliner O | ptions | | | | | ĺ | | | | | | | |

Arm Cap Options

STANDARD Upholstered

4000-108P Polyester Arm Caps - Specify Color

4108SSA Solid Surface Arm Caps - Artic White

No Upcharge \$339 pair

Contact Customer Service

Caster / Base Options

STANDARD Polyester "H" base color must be specified. (108-stationary)
40817cls annina 408-17 central lock back of chair only 3" wheel

Back to Index

No Upcharge

\$887

Eva Recliners

| Produc | t Code | St | yle | Ту | ре | | Description | | | | Dime | nsions | | Weight Cap. |
|----------------------|---------------------------|---------------------------|---------------------------|---------------------------|---------------------------|---------------------------|---------------------------|---------------------------|---------------------------|---------------------------|---------------------------|---------------------------|---------------------------|---------------------------|
| 483- | U10 | E | va | Recli | iners | Push on th | ne arm recliner | with three | | Ove | erall | Spe | ecific | — 350 lbs. |
| | | COM require | ment : 5 yds e | ach no repeat | S. | | positions | | | 27w x 32/ | 64d x 42h | sh:18 | Specific sh:18 sd:20 | |
| <u>COM</u> §3,564 | <u>Grade A</u> \$3,889 | <u>Grade B</u> \$4,019 | <u>Grade C</u> \$4,154 | <u>Grade D</u> \$4,289 | <u>Grade E</u> \$4,419 | <u>Grade F</u> \$4,554 | <u>Grade G</u> \$4,689 | <u>Grade H</u> \$4,819 | <u>Grade I</u> \$4,954 | <u>Grade J</u> \$5,084 | <u>Grade K</u> \$5,219 | <u>Grade L</u> \$5,354 | <u>Grade M</u> \$5,484 | <u>Grade N</u> \$5,714 |

Eva Recliners Options

| Arm Cap Options | | |
|---|--------------------------|------|
| STANDARD Wood Arm Caps in standard IOA finish - must specify cold | No Upcharge | |
| 4483PEA Polyester Arm Caps - Specify Color | \$339 | pair |
| 4483SS-A Solid Surface Arm Caps - Artic White | Contact Customer Service | |
| 4483UPA Upholstered Arm Caps | \$199 | pair |

Leg Options

| STANDARD Hard maple legs in IoA standard finish - Specify Finish Color | No Upcharge |
|--|-------------|
| 4000CWF Custom wood finish per color - NET | \$315 |
| | |
| STANDARD Stainless steel legs | No Upcharge |
| STANDARD Metal Legs powdercoated | No Upcharge |
| 4000CPF Custom powder coated finish upcharge per color - NET | \$164 |

Eva Recliners

| Produ | ct Code | St | yle | Ту | pe | | Description | | | | Dime | nsions | | Weight Cap. |
|-----------------------|---------------------------|----------------------------------|---------------------------|---------------------------|---------------------------|---------------------------|---------------------------|---------------------------|---------------------------|---------------------------|---------------------------|---------------------------|---------------------------|---------------------------|
| 483 | 3-15 | E | va . | Recl | ners | M | ulti-Lock Recli | | | Ov | erall | | | – 350 lbs. |
| | | COM require | ment : 7 yds e | ach no repeat | s. | 141 | uiti-Lock Recii | ner | | 29w x 32/ | /64d x 42h | sh:18 sc | d:20 sw:19 | – 550 lbs. |
| <u>COM</u> \$4,663 | Grade A \$5,118 | <u>Grade B</u> \$5,300 | <u>Grade C</u> \$5,489 | <u>Grade D</u> \$5,678 | <u>Grade E</u> \$5,860 | Grade F \$6,049 | <u>Grade G</u> \$6,238 | <u>Grade H</u> \$6,420 | <u>Grade I</u> \$6,609 | <u>Grade J</u> \$6,791 | <u>Grade K</u> \$6,980 | <u>Grade L</u> \$7,169 | Grade M \$7,351 | <u>Grade N</u> \$7,673 |
| Produ | ct Code | St | yle | Ту | pe | | Description | | | | Dime | nsions | | Weight Cap. |
| 483 | 3-50 | E | va . | Recl | ners | NA. JE: | Look Cloopor | Doolines | | Ov | erall | cific | EEO Ilaa | |
| | | COM require | ment : 7 yds e | ach no repeat | s. | Multi- | Lock Sleeper | Recliner | | 31w x 32/ | 64d x 42h | :20 sw:22 | – 550 lbs. | |
| | | | | | | | | | | | | • | | |
| <u>COM</u> \$5,464 | <u>Grade A</u> \$5,919 | Grade B \$6,101 | <u>Grade C</u> \$6,290 | <u>Grade D</u> \$6,479 | <u>Grade E</u> \$6,661 | <u>Grade F</u> \$6,850 | <u>Grade G</u> \$7,039 | <u>Grade H</u> \$7,221 | <u>Grade I</u> \$7,410 | <u>Grade J</u> \$7,592 | Grade K \$7,781 | <u>Grade L</u> \$7,970 | <u>Grade M</u> \$8,152 | <u>Grade N</u> \$8,474 |
| Eva Rec | liners Op | tions | | | | | | | | | | | | |
| Arm Cap | Options | | | | | | | Leg Optio | ons | | | | | |
| STANDARD | Wood Arm C | aps in standard | I IOA finish - m | nust specify col | or | No Upcharge | | STANDARD | Hard maple le | gs in IoA stand | dard finish - Sp | ecify Finish Co | olor No | Upcharge |
| 4483PEA | Polyester Arr | m Caps - Specif | y Color | | | \$339 | pair | 4000CWF | Custom wood | d finish per col | or - NET | | | \$315 |
| 4483SS-A | Solid Surface | Arm Caps - Ar | tic White | | Contact Cus | tomer Service | | | | | | | | |
| 4483UPA | Upholstered . | Arm Caps | | | | \$199 | pair | STANDARD | Stainless stee | l legs | | | No | Upcharge |
| | | | | | | | | STANDARD | Metal Legs po | wdercoated | | | No | Upcharge |
| Footrest | Lever Optic | ons | | | | | | 4000CPF | Custom powo | der coated finis | sh upcharge pe | er color - NET | | \$164 |
| STANDARD | Steel Footres | t Lever - Stand | ard IOA Finish | (Standard Lev | er) | No Upcharge | | | | | | | | |
| | | | gray, toast, co | | | \$246 | | | | | | | | |

\$410

4000PFL Polyester lever custom color

Ivy Recliner

| Produ | uct Code | St | tyle | Ту | pe | | Description | | | | Dime | nsions | | Weight Cap. |
|-----------------------|---------------------------|---------------------------|--------------------------------------|----------------------------|----------------------------|----------------------------|----------------------------|----------------------------|----------------------------|----------------------------|----------------------------|----------------------------|----------------------------|----------------------------|
| 813 | -27W | Iv | vy | Rec | liner | ١. | Wing Back Cha | air | | Ov | erall | Spe | ecific | _ 350 lbs. |
| | | COM requirer | ment : 10 yds e | each no repea | ts. | v | WING BACK CIR | aii | | 31w x 36/ | 72d x 42h | SW: 24 | 4 sh: 18 | – 330 lbs. |
| COM | <u>Grade A</u> | <u>Grade B</u> | <u>Grade C</u> | <u>Grade D</u> | <u>Grade E</u> | <u>Grade F</u> | <u>Grade G</u> | <u>Grade H</u> | <u>Grade I</u> | <u>Grade J</u> | <u>Grade K</u> | <u>Grade L</u> | <u>Grade M</u> | <u>Grade N</u> |
| \$4,013 | \$4,663 | \$4,923 | \$5,193 | \$5,463 | \$5,723 | \$5,993 | \$6,263 | \$6,523 | \$6,793 | \$7,053 | \$7,323 | \$7,593 | \$7,853 | \$8,313 |
| Produ | uct Code | St | tyle | Ту | pe | | Description | | | | Dime | nsions | | Weight Cap. |
| 813-2 | 27w-2T | I\ | vy | Rec | liner | _ | k Chair With In | | | Ov | erall | Spe | ecific | 350 lbs. |
| | | COM requirer | equirement : 16 yds each no repeats. | | | | Laminate Tabl | le | | 77w x 36, | /72d x 42h | SW: 24 s | sh: 18 each | each seat |
| COM \$7,401 | <u>Grade A</u> \$8,441 | <u>Grade B</u> \$8,857 | <u>Grade C</u> \$9,289 | <u>Grade D</u> \$9,721 | <u>Grade E</u> \$10,137 | <u>Grade F</u> \$10,569 | <u>Grade G</u> \$11,001 | <u>Grade H</u> \$11,417 | <u>Grade I</u> \$11,849 | <u>Grade J</u> \$12,265 | <u>Grade K</u> \$12,697 | <u>Grade L</u> \$13,129 | <u>Grade M</u> \$13,545 | <u>Grade N</u> \$14,281 |
| | uct Code | | tyle | | pe | 4.0,000 | Description | 411,117 | Ψ11,010 | ,200 | | nsions | Ψ10,010 | Weight Cap. |
| | 27w-2T | | vy | Rec | | Wing Back | Chair With S | olid Surface | | Ov | erall | | ecific | 350 lbs. |
| | | COM require | ment : 16 yds e | each no repea | ts. | ln | termediate Ta | able | | 77w x 36, | /72d x 42h | SW: 24 s | sh: 18 each | each seat |
| COM \$7,973 | Grade A \$9,013 | <u>Grade B</u> \$9,429 | <u>Grade C</u> \$9,861 | <u>Grade D</u> \$10,293 | Grade E \$10,709 | <u>Grade F</u> \$11,141 | <u>Grade G</u> \$11,573 | <u>Grade H</u> \$11,989 | <u>Grade I</u> \$12,421 | <u>Grade J</u> \$12,837 | <u>Grade K</u> \$13,269 | <u>Grade L</u> \$13,701 | <u>Grade M</u> \$14,117 | <u>Grade N</u> \$14,853 |
| v Recl | iner Opti | ons | | | | | | | | | | | | |
| • | Options | | | | | | 1 | Leg Optio | ons | | | | | |
| Standard | Fully Uphols | tered Arms | | | | No Upcharge | | STANDARD | Wood legs in | IoA standard f | inish - Specify | Finish Color | | No Upcharg |
| 4483PEA | Polyester Ar | m Caps - Specif | fy Color | | | \$339 | pair | 4000CWF | Custom wood | d finish per col | or - NET | | | \$31 |
| 4483MPA | Wood Arm (| Caps In Ioa Stan | dard Finish - S | pecify Finish C | olor | \$418 | pair | 4813ALG | Aluminum leg | gs | | | | \$69 |
| 4483SS-A | Short Solid S | Surface Arm Cap | os - Artic White | e | Contact Cu | stomer Service | | | | | | | | |
| | | | | | | | | Table Opt | tions | | | | | |
| Footrest | Lever Option | ons | | | | | | LAMINATE ST | TANDARD: sta | andard IOA lan | ninates | | | No Charg |
| | Dalvastavlas | oh on steel foot | rest lever in st | andard IOA co | lor | No Upcharge | | 4000CLC | Custom Wilso | nart laminate | upcharge per d | color - NET | | \$32 |
| TANDARD | Polyester kni | 00 011 31661 1001 | | | | | | 4000CLC | Cascolli vviisc | orial charring lace | aponal go por c | ,0101 1121 | | |
| | - | on steel footres | | dard IOA color | | No Upcharge | | 400002 | | ACE STANDAF | | | Contact Cu | stomer Servic |

Kangaroo Recliner

| | ıct Code | St | :yle | Ty | уре | | Description | | | | Dime | nsions | | Weight Cap. |
|---|---|---|---|----------------------------------|----------------------------------|---|-----------------------------------|---|--|---|---|--|-----------------------------------|---|
| 52 | 3-10 | Kang | garoo | Rec | liner | Thre | ee Position Red | olinar | | Ove | erall | Spe | ecific | – 350 lbs. |
| | | COM require | ment : 9 yds e | each no repeat | ts. | 11116 | se rosition Net | Cili lei | | 29w x 39/ | 70 d x 44h | Seat: 24w | x 18h x 20d | _ 330 lbs. |
| <u>COM</u> \$3,947 | <u>Grade A</u> \$4,532 | <u>Grade B</u> \$4,766 | <u>Grade C</u> \$5,009 | <u>Grade D</u> \$5,252 | <u>Grade E</u> \$5,486 | <u>Grade F</u> \$5,729 | <u>Grade G</u> \$5,972 | <u>Grade H</u> \$6,206 | <u>Grade I</u> \$6,449 | <u>Grade J</u> \$6,683 | <u>Grade K</u> \$6,926 | <u>Grade L</u> \$7,169 | <u>Grade M</u> \$7,403 | <u>Grade N</u> \$7,817 |
| Produ | ıct Code | St | :yle | Ту | уре | | Description | | | | Dime | nsions | | Weight Cap. |
| 52 | 3-15 | Kang | garoo | Rec | cliner | Mult | i-lock Back Re | olinor | | Ove | erall | Spe | ecific | 350 lbs./ |
| | | COM require | ment : 9 yds e | ach no repeat | ts. | Mult | FIOCK BACK RE | CiliTel | | 33w x 36/ | '68d x 48h | Seat: 23w | x 18h x 20d | 550 lbs. |
| <u>COM</u> \$4,956 | Grade A \$5,541 | Grade B \$5,775 | <u>Grade C</u> \$6,018 | Grade D \$6,261 | <u>Grade E</u> \$6,495 | Grade F \$6,738 | <u>Grade G</u> \$6,981 | <u>Grade H</u> \$7,215 | <u>Grade I</u> \$7,458 | <u>Grade J</u> \$7,692 | <u>Grade K</u> \$7,935 | <u>Grade L</u> \$8,178 | Grade M \$8,412 | <u>Grade N</u> \$8,826 |
| Produ | ıct Code | St | уре | | Description | | | | Dime | nsions | | Weight Cap. | | |
| 523- | 15-650 | Kang | garoo | Rec | cliner | | k Back Bariatri 650 lbs capaci | | | Ov | erall | Spe | ecific | – 650 lbs. |
| 1 | | | | | | | | | | | | | | |
| COM | Grade A | <u>Grade B</u> | <u>Grade C</u> | <u>Grade D</u> | <u>Grade E</u> | <u>Grade F</u> | <u>Grade G</u> | <u>Grade H</u> | <u>Grade I</u> | <u>Grade J</u> | <u>Grade K</u> | <u>Grade L</u> | <u>Grade M</u> | <u>Grade N</u> |
| \$6,412 | \$7,062 | \$7,322 | \$7,592 | <u>Grade D</u> \$7,862 | <u>Grade E</u> \$8,122 | Grade F \$8,392 | <u>Grade G</u> \$8,662 | <u>Grade H</u> \$8,922 | Grade I \$9,192 | Grade J \$9,452 | <u>Grade K</u> \$9,722 | <u>Grade L</u> \$9,992 | <u>Grade M</u> \$10,252 | <u>Grade N</u> \$10,712 |
| \$6,412 Kangaro | \$7,062 oo Recline | | \$7,592 | | | | | \$8,922 Casters | \$9,192 | \$9,452 | | | | |
| \$6,412 | \$7,062 oo Recline | \$7,322 | \$7,592 | | | | | \$8,922 Casters | | \$9,452 | | | \$10,252 | |
| \$6,412 Kangaro Arm Cap | \$7,062 oo Recline | \$7,322 er Options | \$7,592 | | | | \$8,662 | \$8,922 Casters STANDARD | \$9,192 3" Swivel Loc | \$9,452 | \$9,722 | | \$10,252 | \$10,712 |
| \$6,412 Kangaro Arm Cap STANDARD | \$7,062 OO Recline Options Options | \$7,322 er Options | \$7,592 | \$7,862 | | \$8,392 | \$8,662 | \$8,922 Casters STANDARD 4056cbl-3 | \$9,192 3" Swivel Loc cable locking | \$9,452 king Casters | \$9,722 | | \$10,252 | \$10,712 No Upcharge |
| \$6,412 Kangaro Arm Cap STANDARD STANDARD | \$7,062 O Recline Options Options Upholstered | \$7,322 er Options Arm Caps | \$7,592 S dard Finish - S | \$7,862 | | \$8,392 No Upcharge | \$8,662 | \$8,922 Casters STANDARD 4056cbl-3 4009cls | \$9,192 3" Swivel Loc cable locking 09 central loc | \$9,452 king Casters system for 108 | \$9,722 56 style | \$9,992 | \$10,252 1 | \$10,712 No Upcharge \$552 |
| \$6,412 Sangaro Arm Cap STANDARD STANDARD 4523PEA | \$7,062 O Recline Options Options Options Wood Arm C | \$7,322 Pr Options Arm Caps Caps In Ioa Stan | \$7,592 S dard Finish - S fy Color | \$7,862 | | \$8,392 No Upcharge No Upcharge | \$8,662 | \$8,922 Casters STANDARD 4056cbl-3 4009cls 4015cls3 | \$9,192 3" Swivel Loc cable locking 09 central loc | \$9,452 king Casters system for 108 k kit 3" wheel king caster Sta | \$9,722 56 style | \$9,992 | \$10,252 1 | \$10,712 No Upcharge \$552 \$1,618 |
| \$6,412 Sangaro Arm Cap STANDARD STANDARD 4523PEA | \$7,062 O Recline Options Upholstered Wood Arm C Polyester Arr Solid Surface | \$7,322 er Options Arm Caps Caps In Ioa Stan m Caps - Specif | \$7,592 S dard Finish - S fy Color | \$7,862 | | \$8,392 No Upcharge No Upcharge \$339 | \$8,662 | \$8,922 Casters STANDARD 4056cbl-3 4009cls 4015cls3 Fall Prevent | \$9,192 3" Swivel Loc cable locking 09 central loc 3" central loc ention Syste Fall Prevention | \$9,452 king Casters system for 108 sk kit 3" wheel king caster Sta em on System - Tip | \$9,722 56 style ndard 15's and | \$9,992 483-15 483-5 | \$10,252 1 | \$10,712 No Upcharge \$552 \$1,618 \$1,560 |
| \$6,412 Angarc Arm Cap STANDARE STANDARE 4523PEA 4523SSA Head Bo | \$7,062 O Recline Options Upholstered Wood Arm C Polyester Arr Solid Surface | \$7,322 Per Options Arm Caps Caps In Ioa Stan m Caps - Specif e Arm Caps - Ar | \$7,592 S dard Finish - S fy Color | \$7,862 | | \$8,392 No Upcharge No Upcharge \$339 | \$8,662 pair pair | \$8,922 Casters STANDARD 4056cbl-3 4009cls 4015cls3 Fall Prevent | \$9,192 3" Swivel Loc cable locking 09 central loc 3" central loc ention Syste | \$9,452 king Casters system for 108 sk kit 3" wheel king caster Sta em on System - Tip | \$9,722 56 style ndard 15's and | \$9,992 483-15 483-5 | \$10,252 1 | \$10,712 No Upcharge \$552 \$1,618 \$1,560 |
| \$6,412 Angarc Arm Cap STANDARE STANDARE 4523PEA 4523SSA Head Bo | \$7,062 O Recline Options O Upholstered . O Wood Arm C Polyester Arr Solid Surface Ister | \$7,322 Per Options Arm Caps Caps In Ioa Stan m Caps - Specif e Arm Caps - Ar | \$7,592 S dard Finish - S fy Color | \$7,862 | | \$8,392 No Upcharge No Upcharge \$339 \$734 | \$8,662 pair pair | \$8,922 Casters STANDARD 4056cbl-3 4009cls 4015cls3 Fall Prevents 4000FPX | \$9,192 3" Swivel Loc cable locking 09 central loc 3" central loc ention Syste Fall Prevention | \$9,452 king Casters system for 108 ck kit 3" wheel king caster Sta em on System - Tip 15, 15-650) | \$9,722 56 style ndard 15's and | \$9,992 483-15 483-5 | \$10,252 1 | \$10,712 No Upcharge \$552 \$1,618 \$1,560 |
| \$6,412 Kangaro Arm Cap STANDARO 4523PEA 4523SSA Head Bo STANDARO Footrest | \$7,062 O Recline Options Upholstered Wood Arm C Polyester Arr Solid Surface elster Adjustable he | \$7,322 Per Options Arm Caps Caps In Ioa Stan m Caps - Specif e Arm Caps - Ar | \$7,592 S dard Finish - S fy Color rtic White | \$7,862 | \$8,122 | \$8,392 No Upcharge No Upcharge \$339 \$734 | \$8,662 | \$8,922 Casters STANDARD 4056cbl-3 4009cls 4015cls3 Fall Preve 4000FPX Continuous | \$9,192 3" Swivel Loc cable locking 09 central loc antion Syste Fall Preventic (Available on | \$9,452 king Casters system for 108 ck kit 3" wheel king caster Sta em on System - Tip 15, 15-650) | \$9,722 56 style ndard 15's and Resistant with | \$9,992 483-15 483-5 non-breaking | \$10,252 | \$10,712 No Upcharge \$552 \$1,618 \$1,560 |
| \$6,412 Angarc Arm Cap STANDARE 4523PEA 4523SSA Head Bo STANDARE Footrest STANDARE | \$7,062 OO Recline Options O Upholstered A O Wood Arm C O Polyester Arm O Solid Surface Ister O Adjustable he Lever O Steel Footres | \$7,322 er Options Arm Caps Caps In Ioa Stan m Caps - Specif e Arm Caps - Ar ead bolster | \$7,592 dard Finish - S fy Color rtic White | \$7,862 | \$8,122 | \$8,392 No Upcharge No Upcharge \$339 \$734 No Upcharge | \$8,662 pair pair | \$8,922 Casters STANDARD 4056cbl-3 4009cls 4015cls3 Fall Preve 4000FPX Continuous STANDARD | \$9,192 3" Swivel Loc cable locking O9 central loc 3" central loc ention System Fall Prevention (Available on us Footrest No Continuous | \$9,452 king Casters system for 108 ck kit 3" wheel king caster Sta em on System - Tip 15, 15-650) Option | \$9,722 -56 style ndard 15's and Resistant with | \$9,992 483-15 483-5 non-breaking at and footres | \$10,252 | \$10,712 No Upcharge \$552 \$1,618 \$1,560 o \$899 |
| \$6,412 Angarc Arm Cap STANDARE 4523PEA 4523SSA Head Bo STANDARE Footrest STANDARE | \$7,062 O Recline Options O Upholstered A O Wood Arm C Polyester Arr Solid Surface Ister Adjustable he Lever Steel Footres Polyester leve | \$7,322 er Options Arm Caps Caps In Ioa Stan m Caps - Specif e Arm Caps - Ar ead bolster st Lever - Stand | \$7,592 dard Finish - S fy Color rtic White dard IOA Finish or | \$7,862 | \$8,122 | \$8,392 No Upcharge No Upcharge \$339 \$734 No Upcharge No Upcharge | \$8,662 pair pair | \$8,922 Casters STANDARD 4056cbl-3 4009cls 4015cls3 Fall Preve 4000FPX Continuous STANDARD | \$9,192 3" Swivel Loc cable locking 09 central loc 3" central loc ention Syste Fall Preventic (Available on us Footrest No Continuous for | king Casters system for 108 sk kit 3" wheel king caster Sta m on System - Tip 15, 15-650) Option us footrest - (G | \$9,722 -56 style ndard 15's and Resistant with | \$9,992 483-15 483-5 non-breaking at and footres | \$10,252 | \$10,712 No Upcharge \$552 \$1,618 \$1,560 o \$899 |
| \$6,412 Angarc Arm Cap STANDARE 4523PEA 4523SSA Head Bo STANDARE Footrest STANDARE | \$7,062 O Recline Options O Upholstered A O Wood Arm C Polyester Arr Solid Surface Ister Adjustable he Lever Steel Footres Polyester leve | \$7,322 er Options Arm Caps Caps In Ioa Stan m Caps - Specif e Arm Caps - Ar ead bolster st Lever - Stand er standard col | \$7,592 dard Finish - S fy Color rtic White dard IOA Finish or | \$7,862 | \$8,122 | \$8,392 No Upcharge No Upcharge \$339 \$734 No Upcharge No Upcharge \$246 | \$8,662 pair pair | \$8,922 Casters STANDARD 4056cbl-3 4009cls 4015cls3 Fall Preve 4000FPX Continuous STANDARD 4000CFR Heated So | \$9,192 3" Swivel Loc cable locking 09 central loc antion Syste Fall Preventio (Available on us Footrest No Continuous for | king Casters system for 108 sk kit 3" wheel king caster Sta m on System - Tip 15, 15-650) Option us footrest - (G | \$9,722 -56 style ndard 15's and Resistant with ap between se | \$9,992 483-15 483-5 non-breaking at and footres | \$10,252 | \$10,712 No Upcharge \$552 \$1,618 \$1,560 o \$899 |

| Produ | ıct Code | St | yle | Ту | /pe | | Description | | | | Dime | nsions | | Weight Cap. |
|-----------------------|----------------------------------|----------------------------------|---------------------------|---------------------------|---------------------------|---------------------------|---------------------------|---------------------------|----------------------------|----------------------------|----------------------------|----------------------------|----------------------------|----------------------------|
| 523- | 15-750 | Kang | garoo | Rec | liner | Multi-loc | k Back Bariatri | c Recliner | | Ov | erall | Spe | cific | 750 !! |
| | | COM require | ment : 10 yds (| each no repea | its. | · | 750 lbs capaci | ty | | 37w x 38.5 | 5/67d x 45h | Seat: 28w | x 18h x 20d | – 750 lbs. |
| <u>COM</u> \$6,049 | <u>Grade A</u> \$6,699 | <u>Grade B</u> \$6,959 | <u>Grade C</u> \$7,229 | <u>Grade D</u> \$7,499 | <u>Grade E</u> \$7,759 | <u>Grade F</u> \$8,029 | Grade G \$8,299 | Grade H \$8,559 | <u>Grade I</u> \$8,829 | <u>Grade J</u> \$9,089 | <u>Grade K</u> \$9,359 | <u>Grade L</u> \$9,629 | Grade M \$9,889 | <u>Grade N</u> \$10,349 |
| | ıct Code | St | yle | | /pe | | Description | | | | Dime | nsions | | Weight Cap. |
| 523 | 3-20 | Kang | garoo | Rec | liner | \\ | /allsaver Reclir | ner | | Ov | erall | Spe | cific | – 350 lbs. |
| | | COM require | ment : 9 yds e | ach no repeat | es. | · | ansaver reem | | | 47h x 33w | x 39/69d | Seat: 19h x | 23 w x 20d | 000 100. |
| COM \$4,491 | <u>Grade A</u> \$5,076 | <u>Grade B</u> \$5,310 | <u>Grade C</u> \$5,553 | <u>Grade D</u> \$5,796 | <u>Grade E</u> \$6,030 | <u>Grade F</u> \$6,273 | Grade G \$6,516 | <u>Grade H</u> \$6,750 | <u>Grade I</u> \$6,993 | <u>Grade J</u> \$7,227 | <u>Grade K</u> \$7,470 | <u>Grade L</u> \$7,713 | <u>Grade M</u> \$7,947 | <u>Grade N</u> \$8,361 |
| Produ | ıct Code | St | yle | Ту | /pe | | Description | | | | Dime | nsions | | Weight Cap. |
| 523 | -25M | Kang | garoo | Rec | liner | Motorized | Recliner With | Patient Lift | | Ov | erall | Spe | cific | – 350 lbs. |
| | A | COM require | ment : 10 yds (| each no repea | its. | | Assist | | | 4/n x 30v | v x 39/69d | Seat: 24w | x 20d x 19h | |
| COM \$7,299 | <u>Grade A</u> \$7,949 | Grade B \$8,209 | <u>Grade C</u> \$8,479 | <u>Grade D</u> \$8,749 | <u>Grade E</u> \$9,009 | <u>Grade F</u> \$9,279 | <u>Grade G</u> \$9,549 | <u>Grade H</u> \$9,809 | <u>Grade I</u> \$10,079 | <u>Grade J</u> \$10,339 | <u>Grade K</u> \$10,609 | <u>Grade L</u> \$10,879 | <u>Grade M</u> \$11,139 | <u>Grade N</u> \$11,599 |
| angard | o Recline | er Options | 5 | | | | | | | | | | | |
| Arm Cap | Options | | | | | | | Casters | | | | | | |
| TANDARD | Upholstered | Arm Caps | | | | No Upcharge | | STANDARD | 3" Swivel Loc | king Casters | | | I | No Upcharge |
| TANDARD | Wood Arm C | Caps In Ioa Stan | dard Finish - S | pecify Color | | No Upcharge | | 4015cls3 | 3" central loci | king caster Sta | ndard 15's and | 483-15 483-5 | 0 | \$1,560 |
| 4523PEA | Polyester Arı | m Caps - Specif | y Color | | | \$339 | pair | 4052hl-cls3 | HL-52 central | lock 3" and 4" | wheels | | | \$1,357 |
| 4523SSA | Solid Surface | e Arm Caps - Ar | tic White | | | \$734 | pair | Fall Preve | ention Syste | m | | | | |
| Head Bol | ster | | | | | | | 4000FPX | Fall Prevention | n System - Tip | Resistant with | non-breaking | footrest up t | o \$899 |
| TANDARD | Adjustable h | ead bolster | | | | No Upcharge | | | (Available on | 15, 15-650) | | | | |
| ootrest | Lever | | | | | | | Continuo | us Footrest | Option | | | | |
| TANDARD | Steel Footres | st Lever - Stand | lard IOA Finish | (Standard Lev | /er) | No Upcharge | | STANDARD | No Continuou | ıs footrest - (G | ap between se | at and footres | t) I | No Upcharge |
| 4000PFL | . Polyester lev | er standard col | or | | | \$246 | | 4000CFR | Continuous fo | ootrest - 10 - 4 | 5 and 60 mech | | | \$297 |
| 4000PFL | . Polyester lev | er custom colo | r | | | \$410 | | Heated Se | eat | | | | | |
| | | | | | | | 1 | | | | | | | |

Kangaroo Recliner

| | uct Code | St | yle | Ту | pe | | Description | | | | Dime | nsions | | Weight Cap. |
|--|---|---|----------------------------|---------------------------|--|-------------------------------|----------------------------------|---|---|--|--------------------------------|---------------------------|---------------------------|---------------------------|
| 52 | 3-30 | Kang | garoo | Rec | liner | - | Rocker Recline | or. | | Ove | erall | Spe | cific | - 350 lbs. |
| | | COM require | ment : 9 yds e | ach no repeat | S. | , | ROCKET RECITIE | ei | | 32w x 39/ | 66 d x 44h | Seat: 19h x | 23 w x 20d | - 330 lbs. |
| <u>COM</u> \$4,976 | <u>Grade A</u> \$5,561 | <u>Grade B</u> \$5,795 | <u>Grade C</u> \$6,038 | <u>Grade D</u> \$6,281 | <u>Grade E</u> \$6,515 | <u>Grade F</u> \$6,758 | <u>Grade G</u> \$7,001 | <u>Grade H</u> \$7,235 | <u>Grade I</u> \$7,478 | <u>Grade J</u> \$7,712 | <u>Grade K</u> \$7,955 | <u>Grade L</u> \$8,198 | <u>Grade M</u> \$8,432 | <u>Grade N</u> \$8,846 |
| | uct Code | St | yle | Ту | pe | | Description | | | | Dime | nsions | | Weight Cap. |
| 52 | 23-35 | Kang | garoo | Rec | liner | | Glider Recline | ar | | Ove | erall | Spe | cific | - 350 lbs. |
| (| COM requirement : 9 yds each no repeats Grade A | | S. | | | | | 32w x 39/ | 66 d x 44h | Seat: 19h x | 23 w x 20d | | | |
| COM \$5,176 | Grade A \$5,761 | <u>Grade B</u> \$5,995 | <u>Grade C</u> \$6,238 | Grade D \$6,481 | \$6,481 \$6,715 \$6,958 \$7,201 \$7,435 \$7,67 Type Description | | | | | Grade J \$7,912 | <u>Grade K</u> \$8,155 | <u>Grade L</u> \$8,398 | Grade M \$8,632 | <u>Grade N</u> \$9,046 |
| | | | | | | | Description | | | | Dime | nsions | | Weight Cap. |
| 52 | 23-45 | Kang | garoo | Rec | liner | | ck sleeper Rec enburg with F | | | Ove | erall | Spe | cific | = 350 lbs. |
| | | CONTEQUIRE | ment. 9 yas e | ach no repeat | .s. | | | | | 47h x 34w | x 33/ 03 u | Scat. 1511 X | 23 w x 20d | |
| <u>COM</u> \$4,164 | <u>Grade A</u> \$4,749 | <u>Grade B</u> \$4,983 | <u>Grade C</u> \$5,226 | <u>Grade D</u> \$5,469 | <u>Grade E</u> \$5,703 | <u>Grade F</u> \$5,946 | <u>Grade G</u> \$6,189 | <u>Grade H</u> \$6,423 | <u>Grade I</u> \$6,666 | <u>Grade J</u> \$6,900 | <u>Grade K</u> \$7,143 | <u>Grade L</u> \$7,386 | <u>Grade M</u> \$7,620 | <u>Grade N</u> \$8,034 |
| Kangard | oo Recline | er Options | 5 | | | | | | | | | | | |
| Arm Car | Options | | | | | | | Casters | | | | | | |
| STANDARI |) Upholstered | Arm Caps | | | | No Upcharge | | STANDARD | 3" Swivel Loc | king Casters | | | 1 | No Upcharge |
| |) Wood Arm (| Caps In Ioa Stan | dard Finish - S | pecify Color | | No Upcharge | | 4040cls-3 | 40 style chair | 3" | | | | \$1,575 |
| | | | v Color | | | \$339 | nair | | | | | | | |
| STANDARE | A Polyester Arı | SPEA Polyester Arm Caps - Specify Color SSSA Solid Surface Arm Caps - Artic White | | | | | Pull | | | | | | | |
| STANDARE 4523PE | - | | - | | | \$734 | | Fall Preve | ention Syste | m | | | | |
| STANDARE 4523PE | Solid Surface | | - | | | \$734 | | | • | m n System - Tip | Resistant with | non-breaking | footrest up to | \$899 |
| STANDARE 4523PEA 4523SSA Head Bo | Solid Surface | e Arm Caps - Ar | - | | | \$734 No Upcharge | | | • | n System - Tip | Resistant with | non-breaking | footrest up to | \$899 |
| STANDARE 4523PEA 4523SSA Head Bo | A Solid Surface Ister D Adjustable h | e Arm Caps - Ar | - | | | | | 4000FPX | Fall Preventic | n System - Tip 15, 15-650) | Resistant with | non-breaking | footrest up to | \$899 |
| 4523PEA 4523SSA Head Bo STANDARE Footrest | A Solid Surface Ister D Adjustable h | e Arm Caps - Ar | tic White | (Standard Lev | ver) | | | 4000FPX Continuo | Fall Preventic (Available on us Footrest | n System - Tip 15, 15-650) | | | | s \$899 |
| STANDARE 4523PEA 4523SSA Head Bo STANDARE Footrest STANDARE | A Solid Surface Ister Adjustable h Lever Steel Footres | e Arm Caps - Ar | tic White Iard IOA Finish | (Standard Lev | ver) | No Upcharge | | 4000FPX Continuous STANDARD | Fall Preventic (Available on us Footrest No Continuo | n System - Tip 15, 15-650) Option | ap between se | at and footres | | |
| 4523PEA 4523SSA Head Bo STANDARE Footrest STANDARE 4000PFI | A Solid Surface Ister O Adjustable h Lever O Steel Footres Polyester lev | e Arm Caps - Ar ead bolster st Lever - Stand | tic White Hard IOA Finish | (Standard Lev | ver) | No Upcharge | | 4000FPX Continuous STANDARD | Fall Preventic (Available on us Footrest No Continuou Continuous fo | n System - Tip 15, 15-650) Option us footrest - (G | ap between se | at and footres | | No Upcharge |
| 4523PEA 4523SSA Head Bo STANDARE Footrest STANDARE 4000PFI | A Solid Surface Ister O Adjustable h Lever O Steel Footres Polyester lev | e Arm Caps - Ar ead bolster st Lever - Stand ver standard col | tic White Hard IOA Finish | (Standard Lev | ver) | No Upcharge No Upcharge \$246 | | Continuou STANDARD 4000CFR Heated Se | Fall Preventic (Available on us Footrest No Continuou Continuous fo | n System - Tip 15, 15-650) Option us footrest - (G | ap between se 5 and 60 mech | at and footres | t) N | No Upcharge |

Kangaraa Dadinar

| | iroo Re | CIII ICI | | | | | | | | | | | | |
|---|---|----------------------------------|---------------------------|---------------------------|----------------------------------|----------------------------------|---------------------------|----------------------------------|---|--|---------------------------|---------------------------|---------------------------|---------------------------|
| | uct Code | | yle | | 'pe | | Description | | | | Dime | nsions | | Weight Cap. |
| 52 | 23-51 | Kang | garoo | Rec | liner | | Sleeper Recli | | | Ove | erall | Spe | ecific | - 550 lbs. |
| | | COM require | ment : 9 yds e | ach no repeat | S. | wit | h Lay Flat Fe | eature | | 34w x 35/ | 71d x 48h | Seat: 24w x | x 20d x 19h | 330 183. |
| <u>COM</u> \$5,509 | <u>Grade A</u> \$6,094 | <u>Grade B</u> \$6,328 | <u>Grade C</u> \$6,571 | <u>Grade D</u> \$6,814 | <u>Grade E</u> \$7,048 | <u>Grade F</u> \$7,291 | <u>Grade G</u> \$7,534 | <u>Grade H</u> \$7,768 | <u>Grade I</u> \$8,011 | <u>Grade J</u> \$8,245 | <u>Grade K</u> \$8,488 | <u>Grade L</u> \$8,731 | <u>Grade M</u> \$8,965 | <u>Grade N</u> \$9,379 |
| Produ | uct Code | St | yle | Ту | pe | | Description | | | | Dime | nsions | | Weight Cap. |
| 52 | 3-52 | Kang | garoo | Rec | liner | Sleener Re | cliner with Tr | rendelenburg | | Ove | erall | Spe | ecific | - 550 lbs. |
| | | COM require | ment : 9 yds e | ach no repeat | cs. | Sieepei Ne | Cililei Witti II | i endelenburg | | 33w x 36, | /71d x 48h | Seat: 24w | x 20d x 19h | - 330 ibs. |
| <u>COM</u> \$6,108 | Grade A \$6,693 | <u>Grade B</u> \$6,927 | <u>Grade C</u> \$7,170 | Grade D \$7,413 | <u>Grade E</u> \$7,647 | <u>Grade F</u> \$7,890 | Grade G \$8,133 | <u>Grade H</u> \$8,367 | <u>Grade I</u> \$8,610 | <u>Grade J</u> \$8,844 | Grade K \$9,087 | <u>Grade L</u> \$9,330 | <u>Grade M</u> \$9,564 | <u>Grade N</u> \$9,978 |
| Produ | uct Code | St | yle | Ту | pe | | Description | | | | Dime | nsions | | Weight Cap. |
| 52 | 3-53 | Kang | garoo | Rec | liner | Glider Sleep | er Recliner w Back | vith Multi-Lock | | Ove | erall | Spe | ecific | - 550 lbs. |
| | | COM require | ment : 9 yds e | ach no repeat | s. | Gl | ide lock inclu | uded | | 33w x 36, | /71d x 48h | Seat: 24w | x 20d x 19h | |
| COM \$6,024 | <u>Grade A</u> \$6,609 | <u>Grade B</u> \$6,843 | <u>Grade C</u> \$7,086 | <u>Grade D</u> \$7,329 | <u>Grade E</u> \$7,563 | <u>Grade F</u> \$7,806 | <u>Grade G</u> \$8,049 | <u>Grade H</u> \$8,283 | <u>Grade I</u> \$8,526 | Grade J \$8,760 | <u>Grade K</u> \$9,003 | Grade L \$9,246 | Grade M \$9,480 | <u>Grade N</u> \$9,894 |
| Kangarc | oo Recline | er Options | 3 | | | | | | | | | | | |
| Arm Cap | Options | | | | | | | Casters | | | | | | |
| STANDARD |) Upholstered | Arm Caps | | | | No Upcharge | | STANDARI | 3" Swivel Loc | king Casters | | | ١ | No Upcharge |
| STANDARD |) Wood Arm (| Caps In Ioa Stan | dard Finish - S | pecify Color | | No Upcharge | | 4015-750cls | -3 <i>3" cl for 15-65</i> | 0 and 15-750 | | | | \$1,645 |
| 4523PEA | Polyester Ar | m Caps - Specif | y Color | | | \$339 | pair | 4051cls3 | 51 central lock | 3" and 4" whe | eels | | | \$1,552 |
| | | | tic \M/bito | | | \$734 | pair | 4052cls3 | 52 central loc | k 3" and 4" wh | eels | | | \$1,552 |
| 4523SSA | Solid Surface | e Arm Caps - Ar | tic write | | | | | - " - | ention Syste | m | | | | |
| 4523SSA Head Bo l | | e Arm Caps - Ar | tic write | | | | | Fall Prev | rention syste | 111 | | | | |
| Head Bol | | | tic write | | | No Upcharge | | | Fall Prevention | | Resistant with | n non-breaking | footrest up to | \$899 |
| Head Bol | lster) Adjustable h | | tic writte | | | No Upcharge | | | - | n System - Tip | Resistant with | n non-breaking | footrest up to | \$899 |
| Head Bol STANDARD Footrest | lster Adjustable h Lever | | | (Standard Lev | /er) | No Upcharge | | 4000FPX | Fall Preventio | n System - Tip 15, 15-650) | Resistant with | n non-breaking | ı footrest up to | \$899 |
| Head Bol STANDARD Footrest STANDARD | Ister Adjustable h Lever Steel Footre | ead bolster | lard IOA Finish | (Standard Lev | ver) | | | 4000FPX | Fall Preventio (Available on | n System - Tip 15, 15-650) Option | | | · | s \$899 No Upcharge |
| Head Bol STANDARD Footrest STANDARD 4000PFL | Ister Adjustable h Lever Steel Footre: Polyester lev | ead bolster st Lever - Stanc | lard IOA Finish or | (Standard Lev | ver) | No Upcharge | | 4000FPX Continuo STANDARI | Fall Preventio (Available on ous Footrest | n System - Tip 15, 15-650) Option Is footrest - (G | ap between se | eat and footres | · | |

4523HS Heated seat only (Heated Back **NOT** offered on Kangaroo)

\$1,359

Suspend Recliner

| \$3,80 \$3,80 \$3,817 \$4,006 \$4,195 \$4,377 \$4,566 \$4,755 \$4,937 \$5,126 \$5,308 \$5,497 \$5,686 \$5,868 \$6,190 \$ \$ \$ \$ \$ \$ \$ \$ \$ \$ \$ \$ \$ \$ \$ \$ \$ \$ \$ | Produ | uct Code | St | :yle | Ту | pe | | Description | 1 | | | Dime | nsions | | Weight Cap. |
|---|------------|----------------|------------------|-----------------|------------------|----------------|----------------|----------------|--------------------|----------------|-----------------------|----------------|----------------|----------------|-------------------|
| COM | 628 | 8s-10 | Sus | pend | Recl | iner | Throa Daniti | on Doolinas | Straight Dagle | | Ov | erall | Spe | ecific | ZEO Iba |
| \$\ \ \ \ \ \ \ \ \ \ \ \ \ \ \ \ \ \ \ | | - | COM require | ment : 7 yds e | ach no repeats | S. | Tiffee Positi | on Recliner | - Straight back | | 27w x 35/ | 64d x 44h | sh:18.5 | 5 sw:22 | - 330 lbs. |
| \$\ \ \ \ \ \ \ \ \ \ \ \ \ \ \ \ \ \ \ | | | | | | | | | | | | | • | | |
| Product Code | COM | Grade A | <u>Grade B</u> | <u>Grade C</u> | <u>Grade D</u> | <u>Grade E</u> | <u>Grade F</u> | <u>Grade G</u> | <u>Grade H</u> | <u>Grade I</u> | <u>Grade J</u> | <u>Grade K</u> | <u>Grade L</u> | <u>Grade M</u> | <u>Grade N</u> |
| Substant | \$3,180 | \$3,635 | \$3,817 | \$4,006 | \$4,195 | \$4,377 | \$4,566 | \$4,755 | \$4,937 | \$5,126 | \$5,308 | \$5,497 | \$5,686 | \$5,868 | \$6,190 |
| COM requirement : 7 yds each no repeats Back Back Grade Single | Produ | uct Code | St | :yle | Туј | ре | | Description | ı | | | Dime | nsions | | Weight Cap. |
| COM Grade A Grade B Grade C Grade D Grade E Grade E Grade G Grade H Grade H Grade D Grade D Grade D Grade H Grade D | 62 | 8s-11 | Sus | pend | Recl | iner | Three Position | • | ecliner - Straight | | Ov | erall | Spe | ecific | 350 lbs. |
| \$\pmath\$ \ \ \ \ \ \ \ \ \ \ \ \ \ \ \ \ \ \ \ | | | COM require | ment : 7 yds e | ach no repeats | s. | | Back | | | 30w x 39/ | '68d x 44h | sh:19 | sw:24 | _ |
| \$\pmath\$ \ \ \ \ \ \ \ \ \ \ \ \ \ \ \ \ \ \ \ | | | | | | | | | | | | | | | |
| Product Code Style Suspend Recliner Three Position Behavior Health Sleeper Recliner - Straight Back Suspend Recliner - Straight Back Suspen | <u>COM</u> | Grade A | <u>Grade B</u> | Grade C | <u>Grade D</u> | <u>Grade E</u> | Grade F | Grade G | Grade H | <u>Grade I</u> | <u>Grade J</u> | <u>Grade K</u> | <u>Grade L</u> | Grade M | <u>Grade N</u> |
| 628s-1IPR Suspend Recliner COM requirement : 7 yds each no repeats. Three Position Behavior Health Sleeper Recliner - Straight Back Grade A Grade B Grade C Grade D Grade E Grade E Grade G Grade H Grade I Grade J Grade J Grade K Grade L Grade M Grade N \$6,6004 \$6,459 \$6,641 \$6,830 \$7,019 \$7,201 \$7,390 \$7,579 \$7,761 \$7,950 \$8,132 \$8,321 \$8,510 \$8,692 \$9,014 Uspend Recliner Options TANDARD Upholstered Arm Caps TANDARD Upholstered Arm Caps TANDARD Upholstered Arm Caps In loa Standard Finish - Specify Color A628PEA Polyester Arm Caps - Specify Color 4628PEA Polyester Arm Caps - Artic White \$734 pair TANDARD No Continuous Footrest Option TANDARD No Continuous footrest - (Gap between seat and footrest) No Upcharge 4600CFR Continuous footrest - 10 - 45 and 60 mech (unavailable on IIPR) \$297 4000AHB Adjustable head bolster Three Position Behavior Health Sleeper Recliner - Straight Back \$30w x 39/68d x 44h \$8h:18 sw:24 \$30w x 39/68d x 44h \$8h:18 sw:24 \$461 | \$4,749 | \$5,204 | \$5,386 | \$5,575 | \$5,764 | \$5,946 | \$6,135 | \$6,324 | \$6,506 | \$6,695 | \$6,877 | \$7,066 | \$7,255 | \$7,437 | \$7,759 |
| COM requirement : 7 yds each no repeats. Recliner - Straight Back Re | Produ | uct Code | St | :yle | Туј | ре | | Description | า | | | Dime | nsions | | Weight Cap. |
| COM Grade A Grade B Grade C Grade D Grade E Grade F Grade G Grade H Grade I Grade J Grade K Grade L Grade M Grade N \$6,004 \$6,459 \$6,641 \$6,830 \$7,019 \$7,201 \$7,390 \$7,579 \$7,761 \$7,950 \$8,132 \$8,321 \$8,321 \$8,510 \$8,692 \$9,014 Uspend Recliner Options The Cap Options TANDARD Upholstered Arm Caps TANDARD Upholstered Arm Caps TANDARD Wood Arm Caps In loa Standard Finish - Specify Color A628PEA Polyester Arm Caps - Specify Color A628SA Solid Surface Arm Caps - Artic White TANDARD No Continuous Footrest - (Gap between seat and footrest) TANDARD No Continuous footrest - (Gap between seat and footrest) No Upcharge Head Boster 30W X337 800 X 4441 Grade K Grade L Grade M | 628 | s-11PR | · | | | | | | | | | | Spe | ecific | 550 lbs. |
| \$6,004 \$6,459 \$6,641 \$6,830 \$7,019 \$7,201 \$7,390 \$7,579 \$7,761 \$7,950 \$8,132 \$8,321 \$8,321 \$8,510 \$8,692 \$9,014 \$1,000 \$1 | | | COM require | ment : 7 yds e | each no repeat | S. | recii | ner Straigi | nt Back | | 30w x 39 _/ | '68d x 44h | sh:18 | sw:24 | |
| USPEND RECliner Options TANDARD Upholstered Arm Caps TANDARD Wood Arm Caps In Ioa Standard Finish - Specify Color 4628PEA Polyester Arm Caps - Specify Color 4628SSA Solid Surface Arm Caps - Artic White TANDARD Wood Continuous Footrest Option TANDARD No Continuous footrest - (Gap between seat and footrest) 4000CFR Continuous footrest - 10 - 45 and 60 mech (unavailable on 1IPR) Caster Options STANDARD 3" Swivel Locking Casters No Upcharge 4610cls-3 3"cl for 628s-10 or any 10 mech chair \$1,540 4611cls-3 11 style mech not PR with 3" cl \$1,517 Back Style Option STANDARD Straight back option STANDARD Straight back option *Note - Flare back not available on PR models \$189 Head Boster 4000AHB Adjustable head bolster \$123 | | | | | | | | | | | | | | | <u>Grade N</u> |
| TANDARD Upholstered Arm Caps TANDARD Wood Arm Caps In loa Standard Finish - Specify Color A628PEA Polyester Arm Caps - Specify Color A628SSA Solid Surface Arm Caps - Artic White TANDARD No Continuous footrest - (Gap between seat and footrest) No Upcharge A610cls-3 3" Swivel Locking Casters A610cls-3 3" Cl for 628s-10 or any 10 mech chair \$1,540 A610cls-3 3" Cl for 628s-10 or any 10 mech chair \$1,540 A610cls-3 3" Cl for 628s-10 or any 10 mech chair \$1,540 A610cls-3 3" Swivel Locking Casters A610cls-3 3" Cl for 628s-10 or any 10 mech chair \$1,540 A610cls-3 3" Swivel Locking Casters A610cls-3 3" Cl for 628s-10 or any 10 mech chair \$1,540 A610cls-3 3" Swivel Locking Casters A610cls-3 3" Cl for 628s-10 or any 10 mech chair \$1,540 A610cls-3 3" Cl for 628s-10 or any 10 mech chair \$1,540 A610cls-3 3" Swivel Locking Casters A610cls-3 3" Cl for 628s-10 or any 10 mech chair \$1,540 A610cls-3 3" Swivel Locking Casters A610cls-3 3" Cl for 628s-10 or any 10 mech chair \$1,540 A610cls-3 3" Swivel Locking Casters A610cls-3 3" Cl for 628s-10 or any 10 mech chair \$1,540 A610cls-3 3" Swivel Locking Casters A610cls-3 3" Swivel Locking Caste | \$6,004 | \$6,459 | \$6,641 | \$6,830 | \$7,019 | \$7,201 | \$7,390 | \$7,579 | \$7,761 | \$7,950 | \$8,132 | \$8,321 | \$8,510 | \$8,692 | \$9,014 |
| TANDARD Upholstered Arm Caps No Upcharge A610cls-3 3"cl for 628s-10 or any 10 mech chair \$1,540 4611cls-3 1" style mech not PR with 3" cl \$1,517 4628PEA Polyester Arm Caps - Specify Color 4628SSA Solid Surface Arm Caps - Artic White STANDARD Straight back option TANDARD No Continuous footrest - (Gap between seat and footrest) No Upcharge Mo Upcharge \$1,540 \$1,517 Back Style Option STANDARD Straight back option A628F Flare back option *Note - Flare back not available on PR models \$189 Head Boster 4000CFR Continuous footrest - 10 - 45 and 60 mech (unavailable on 11PR) \$297 \$1,540 \$4610cls-3 3"cl for 628s-10 or any 10 mech chair \$1,540 \$4611cls-3 1" style mech not PR with 3" cl \$1,517 Back Style Option STANDARD Straight back option No Upcharge Head Boster \$189 | Suspend | d Recline | r Options | | | | | | Caster Option | ons | | | | | |
| TANDARD Wood Arm Caps In loa Standard Finish - Specify Color 4628PEA Polyester Arm Caps - Specify Color 4628SSA Solid Surface Arm Caps - Artic White 5734 pair TANDARD No Continuous footrest - (Gap between seat and footrest) 4000CFR Continuous footrest - 10 - 45 and 60 mech (unavailable on 11PR) No Upcharge 4611cls-3 11 style mech not PR with 3" cl \$1,517 Back Style Option STANDARD Straight back option STANDARD Straight back option *Note - Flare back not available on PR models \$1,817 \$1,517 \$297 \$339 pair \$1,517 \$297 \$339 pair \$1,517 \$297 \$339 pair \$1,517 \$297 \$339 pair \$290 \$339 pair \$339 pair \$3400ARD Straight back option \$3400ARD Straight back option *Note - Flare back not available on PR models \$3400ARD Straight back option \$4000ARD Straight back option *Note - Flare back not available on PR models \$4000ARD Straight back option *Note - Flare back not available on PR models \$4000ARD Straight back option *Note - Flare back not available on PR models \$4000ARD Straight back option *Note - Flare back not available on PR models \$4000ARD Straight back option *Note - Flare back not available on PR models \$4000ARD Straight back option \$4000ARD Straight back option \$4000ARD Straight back option *Note - Flare back not available on PR models \$4000ARD Straight back option *Note - Flare back not available on PR models \$4000ARD Straight back option *Note - Flare back not available on PR models \$4000ARD Straight back option *Note - Flare back not available on PR models \$4000ARD Straight back option *Note - Flare back not available on PR models \$4000ARD Straight back option *Note - Flare back not available on PR models \$4000ARD Straight back option *Note - Flare back not available on PR models \$4000ARD Straight back option *Note - Flare back not available on PR models \$4000ARD Straight back option *Note - Flare back not available on PR models \$4000ARD Straight back option *Note - Flare back not available on PR models \$4000ARD Straight back option *Note - Flare back not availabl | Arm Cap C | Options | | | | | | | STANDARD | 3" Swivel Loc | king Casters | | | 1 | No Upcharge |
| 4628PEA Polyester Arm Caps - Specify Color \$339 pair 4628SSA Solid Surface Arm Caps - Artic White \$734 pair STANDARD Straight back option No Upcharge 4628F Flare back option *Note - Flare back not available on PR models \$189 Head Boster 4000CFR Continuous footrest - 10 - 45 and 60 mech (unavailable on 11PR) \$297 **TANDARD No Continuous footrest - 10 - 45 and 60 mech (unavailable on 11PR) \$297 | STANDARD |) Upholstered | Arm Caps | | | | No Upcharge | | 4610cls-3 | 3"cl for 628s- | 10 or any 10 m | ech chair | | | \$1,540 |
| 4628SSA Solid Surface Arm Caps - Artic White \$734 pair STANDARD Straight back option No Upcharge Africable on PR models \$189 No Continuous footrest - (Gap between seat and footrest) No Upcharge 4000CFR Continuous footrest - 10 - 45 and 60 mech (unavailable on 11PR) \$297 4000AHB Adjustable head bolster \$123 | STANDARD |) Wood Arm (| Caps In Ioa Stan | dard Finish - S | pecify Color | | No Upcharge | | 4611cls-3 | 11 style mech | not PR with 3 | " cl | | | \$1,517 |
| Address Option 4628F Flare back option *Note - Flare back not available on PR models TANDARD No Continuous footrest - (Gap between seat and footrest) No Upcharge 4000CFR Continuous footrest - 10 - 45 and 60 mech (unavailable on 11PR) \$297 4000AHB Adjustable head bolster \$123 | 4628PEA | Polyester Ar | m Caps - Speci | fy Color | | | \$339 | pair | Back Style (| Option | | | | | |
| TANDARD No Continuous footrest - (Gap between seat and footrest) No Upcharge Head Boster 4000CFR Continuous footrest - 10 - 45 and 60 mech (unavailable on 11PR) \$297 4000AHB Adjustable head bolster \$123 | 4628SSA | Solid Surface | e Arm Caps - A | rtic White | | | \$734 | pair | STANDARD | Straight back | option | | | 1 | No Upcharge |
| 4000CFR Continuous footrest - 10 - 45 and 60 mech (unavailable on 11PR) \$297 4000AHB Adjustable head bolster \$123 | Continuou | s Footrest (| Option | | | | | | 4628F | Flare back op | tion *Note - Fl | are back not a | vailable on PR | models | \$189 |
| | STANDARD | No Continuo | us footrest - (G | iap between se | eat and footrest | :) | No Upcharge | | Head Bost | er | | | | | |
| Back to Inde | 4000CFF | R Continuous f | ootrest - 10 - 4 | 5 and 60 mech | ı (unavailable o | n 11PR) | \$297 | | 4000AHB | Adjustable he | ead bolster | | | | \$123 |
| Buon to make | | | | | | | | | | | | | | Вас | k to Index |

Suspend Recliner

| Produ | ct Code | St | yle | Ту | pe | | Description | n | | | Dime | nsions | | Weight Cap. |
|-----------------------|---------------------------|------------------------------------|----------------------------------|---------------------------|---------------------------|---------------------------|----------------------------------|---------------------------|---------------------------|----------------------------------|---------------------------|----------------------------------|---------------------------|---------------------------|
| 628 | 3s-15 | Sus | pend | Rec | liner | Multi-lock B | ack Daclinar | - Straight Back | | Ov | erall | Spe | ecific | – 550 lbs. |
| | | COM require | ment : 7 yds e | ach no repeat | S. | Muiti-lock Be | ack Recliner | - Straight Back | | 32w x 37, | [/] 67d x 45h | sh:18 | sw:24 | – 550 lbs. |
| <u>COM</u> \$4,653 | Grade A \$5,108 | <u>Grade B</u> \$5,290 | <u>Grade C</u> \$5,479 | <u>Grade D</u> \$5,668 | <u>Grade E</u> \$5,850 | <u>Grade F</u> \$6,039 | <u>Grade G</u> \$6,228 | Grade H \$6,410 | <u>Grade I</u> \$6,599 | <u>Grade J</u> \$6,781 | Grade K \$6,970 | Grade L \$7,159 | Grade M \$7,341 | <u>Grade N</u> \$7,663 |
| Produ | ct Code | St | yle | Ту | pe | | Description | | | | Dime | nsions | | Weight Cap. |
| 628s- | 15-650 | Sus | oend | Rec | liner | Bariatric N | ulti-lock Baع Straight Ba | ck Recliner - | | Ov | erall | Spe | ecific | – 650 lbs. |
| | | COM require | ment : 8 yds e | each no repeat | s. | - | 650 lbs cap | | | 35w x 38.5 | 5/67d x 45h | sh:18 | sw:28 | – 030 lbs. |
| <u>COM</u> \$5,243 | Grade A \$5,763 | <u>Grade B</u> \$5,971 | <u>Grade C</u> \$6,187 | <u>Grade D</u> \$6,403 | Grade E \$6,611 | <u>Grade F</u> \$6,827 | <u>Grade G</u> \$7,043 | <u>Grade H</u> \$7,251 | <u>Grade I</u> \$7,467 | <u>Grade J</u> \$7,675 | <u>Grade K</u> \$7,891 | <u>Grade L</u> \$8,107 | <u>Grade M</u> \$8,315 | <u>Grade N</u> \$8,683 |
| Suspend | l Recliner | Options | | | | | 1 | Caster Opti | ons | | | | | |
| Arm Cap O | ptions | | | | | | | STANDARD | 3" Swivel Loc | king Casters | | | I | No Upcharge |
| STANDARD | Upholstered | Arm Caps | | | | No Upcharge | | 4015cls3 | 3" central loc | king caster Sta | ndard 15's and | 483-15 483-5 | 0 | \$1,560 |
| STANDARD | Wood Arm C | aps In Ioa Stan | dard Finish - S | pecify Color | | No Upcharge | | 4015-750cls-3 | 3" cl for 15-65 | 50 and 15-750 | | | | \$1,645 |
| 4628PEA | Polyester Arr | n Caps - Specif | fy Color | | | \$339 | pair | Back Style (| Option | | | | | |
| 4628SSA | Solid Surface | Arm Caps - Ar | tic White | | | \$734 | pair | STANDARD | Straight back | option | | | 1 | No Upcharge |
| Footrest Le | ever | | | | | | | 4628F | Flare back op | otion *Note - Fl | are back not a | vailable on PR | models | \$189 |
| STANDARD | Steel Footres | t Lever - Stanc | lard IOA Finish | (Standard Lev | ver) | No Upcharge | | Continuous | Footrest C | ption | | | | |
| 4000PFL | Polyester lev | er standard col | or | | | \$246 | | STANDARD | No Continuo | us footrest - (G | ap between se | eat and footres | t) I | No Upcharge |
| 4000PFL | Polyester lev | er custom colo | r | | | \$410 | | 4000CFR | Continuous fo | ootrest - 10 - 4 | 5 and 60 mech | 1 | | \$297 |
| Fall Preven | tion System | ١ | | | | | | Head Bos | ter | | | | | |
| 4000FPX | | on System - Tip 25M, 15-650, 19 | | n non-breaking | footrest up t | o \$899 | | 4000AHB | Adjustable he | ead bolster | | | | \$123 |

Suspend Recliner

| | <u>nd Rec</u> | | | | | | 5 1 | | | | D: | | | |
|-----------------------|---------------------------|----------------------------------|---------------------------|----------------------------------|---------------------------|---------------------------|-------------------------------|---------------------------|----------------------------------|---------------------------|----------------------------|----------------------------|----------------------------|----------------------------|
| | uct Code -15-750 | | yle oend | Ty Recl | | Bariatric N | Description // Aulti-lock Ba | n ick Recliner - | | | | nsions | | Weight Cap. |
| 0285 | -13-730 | | | | | 24.141101 | Straight Ba | | | | erall | · | ecific | – 750 lbs. |
| | | COM require | ment : 8 yds e | ach no repeat | s. | - | 750 lbs capa | acity | | 35w x 38.5 | i/67d x 45h | sh:18 | sw:28 | |
| <u>COM</u> \$5,406 | <u>Grade A</u> \$5,926 | <u>Grade B</u> \$6,134 | <u>Grade C</u> \$6,350 | <u>Grade D</u> \$6,566 | <u>Grade E</u> \$6,774 | <u>Grade F</u> \$6,990 | <u>Grade G</u> \$7,206 | <u>Grade H</u> \$7,414 | <u>Grade I</u> \$7,630 | <u>Grade J</u> \$7,838 | <u>Grade K</u> \$8,054 | <u>Grade L</u> \$8,270 | <u>Grade M</u> \$8,478 | <u>Grade N</u> \$8,846 |
| Produ | uct Code | St | yle | Ту | pe | | Description | า | | | Dime | nsions | | Weight Cap. |
| 628 | 3s-20 | Susp | pend | Recl | iner | Wallsayor | Doclinor C | traight Back | | Ov | erall | Spe | ecific | – 350 lbs. |
| | | COM require | ment : 8 yds e | ach no repeat | s. | wansavei | Recliner - 3 | Traight Back | | 32w x 36, | /62d x 41h | sh:18 | sw:24 | – 330 lbs. |
| <u>COM</u> \$4,333 | <u>Grade A</u> \$4,853 | Grade B \$5,061 | <u>Grade C</u> \$5,277 | <u>Grade D</u> \$5,493 | Grade E \$5,701 | Grade F \$5,917 | <u>Grade G</u> \$6,133 | Grade H \$6,341 | <u>Grade I</u> \$6,557 | <u>Grade J</u> \$6,765 | <u>Grade K</u> \$6,981 | <u>Grade L</u> \$7,197 | <u>Grade M</u> \$7,405 | <u>Grade N</u> \$7,773 |
| Produ | ıct Code | St | yle | Ту | ре | | Description | า | | | Dime | nsions | | Weight Cap. |
| 628 | s-25M | Susp | pend | Recl | iner | Motorized Re | ecliner with F | Patient Assisted | | Ov | erall | Spe | ecific | – 350 lbs. |
| | | COM require | ment : 8 yds e | ach no repeat | s. | Lit | ft - Straight I | Back | | 31w x 37/7 | 72.5d x 45h | | sw:23.5 ight:32 | – 330 lbs. |
| <u>COM</u> \$7,493 | Grade A \$8,013 | <u>Grade B</u> \$8,221 | <u>Grade C</u> \$8,437 | <u>Grade D</u> \$8,653 | Grade E \$8,861 | <u>Grade F</u> \$9,077 | <u>Grade G</u> \$9,293 | Grade H \$9,501 | <u>Grade I</u> \$9,717 | <u>Grade J</u> \$9,925 | Grade K \$10,141 | Grade L \$10,357 | Grade M \$10,565 | <u>Grade N</u> \$10,933 |
| Suspend | d Recline | r Options | | | | | 1 | Caster Opti | ons | | | | | |
| Arm Cap C | Options | | | | | | | STANDARD | 3" Swivel Loc | king Casters | | | 1 | No Upcharge |
| STANDARD | Upholstered | Arm Caps | | | | No Upcharge | | 4015-750cls-3 | 3" cl for 15-65 | 0 and 15-750 | | | | \$1,645 |
| STANDARD |) Wood Arm (| Caps In Ioa Stan | dard Finish - S | pecify Color | | No Upcharge | | 4020CL-KIT | 20 style chair | -not motorized | d 3" wheel | | | \$1,741 |
| 4628PEA | Polyester Ar | m Caps - Specif | y Color | | | \$339 | pair | Back Style (| Option | | | | | |
| 4628SSA | Solid Surface | e Arm Caps - Ar | tic White | | | \$734 | pair | STANDARD | Straight back | option | | | 1 | No Upcharge |
| Footrest L | | • | | | | | | | | tion *Note - Fl | are back not av | vailable on PR | | \$189 |
| | | st Lever - Stand | lard IOA Finish | (Standard Lev | er) | No Upcharge | | Continuous | · | | | | | |
| 4000PFL | Polyester lev | er standard col | or | | | \$246 | | STANDARD | No Continuo | us footrest - (G | ap between se | eat and footres | t) 1 | No Upcharge |
| 4000PFL | Polyester lev | ver custom colo | r | | | \$410 | | 4000CFR | Continuous fo | ootrest - 10 - 4 | 5 and 60 mech | | | \$297 |
| Fall Prever | ntion Systen | n | | | | | | Head Bos | ter | | | | | |
| | - | on System - Tip | Resistant with | non-breakina | footrest up t | o \$899 | | 4000AHB | | Adjustable he | ad bolster | | | \$123 |
| | | n 25M, 15-650, 15 | | | | , | | | | , | | | Rac | ck to Index |
| | | | | | | | | | | | | | שמכ | A CO HIGGA |

Suspend Recliner

| Suspend Recliner IOA Exam Chair - Motorized Lift - Straight Back Sak | \$12,993 Weight Cap. 650 lbs. |
|--|-------------------------------|
| COM Grade A Grade B Grade C Grade D Grade E Grade G Grade H Grade I Grade J Grade K Grade L Grade Sp.,553 \$10,073 \$10,281 \$10,497 \$10,713 \$10,921 \$11,137 \$11,353 \$11,561 \$11,777 \$11,985 \$12,201 \$12,417 \$12,62 \$12,417 | Meight Cap. 650 lbs. |
| \$9,553 \$10,073 \$10,281 \$10,497 \$10,713 \$10,921 \$11,137 \$11,353 \$11,561 \$11,777 \$11,985 \$12,201 \$12,417 \$12,625 \$12,000 \$10,497 \$10,713 \$10,921 \$11,137 \$11,353 \$11,561 \$11,777 \$11,985 \$12,201 \$12,417 \$12,625 \$12,201 \$12,201 \$12,201 \$12,201 \$12,201 \$12,201 \$12,201 \$12,201 \$12,201 \$12,201 \$12,201 | \$12,993 Weight Cap. 650 lbs. |
| 628s-29M-T Suspend Recliner IOA Exam Chair - Motorized Lift with Trendelenburg - Straight Back Straight Back Straight Back COM Grade B Grade C Grade D Grade E Grade F Grade G Grade H Grade I Grade J Grade K Grade L Grade L Grade C Grade D Grade E Grade F Grade G Grade H Grade I Grade J Grade K Grade L Grade C Grade D Grade E Grade F Grade G Grade H Grade I Grade J Grade K Grade L Grade C Grade D Grade E Grade F Grade G Grade H Grade I Grade J Grade K Grade L Grade C Grade D Grade F Grade G Grade H Grade I Grade J Grade K Grade L Grade C Grade D Grade F Grade G Grade H Grade I Grade J Grade K Grade L Grade C Grade D Grade F Grade G Grade H Grade I Grade J Grade K Grade L Grade C Grade D Grade F Grade G Grade H Grade I Grade J Grade K Grade L Grade C Grade D Grade F Grade G Grade H Grade I Grade J Grade K Grade L Grade C Grade D Grade F Grade G Grade H Grade I Grade J Grade K Grade L Grade C Grade D Grade F Grade G Grade H Grade I Grade J Grade K Grade L Grade G Grade F Grade G Grade H Grade I Grade J Grade K Grade L Grade G Grade F Grade G Grade H Grade I Grade G Grade F Grade G G Grade F G G G G G G G G G G G G G G G G G G | — 650 lbs. |
| Trendelenburg - Straight Back COM requirement: 8 yds each no repeats. COM Grade A Grade B Grade C Grade D Grade E Grade F Grade G Grade H Grade I Grade J Grade K Grade L Grade C Grade D Grade E Grade F Grade G Grade H Grade I Grade J Grade K Grade L Grade C Grade D Grade E Grade F Grade G Grade H Grade I Grade J Grade K Grade L Grade C Grade D Grade F Grade G Grade H Grade I Grade J Grade K Grade L Grade C Grade D Grade F Grade G Grade H Grade I Grade J Grade K Grade L Grade C Grade D Grade F Grade G Grade H Grade I Grade J Grade K Grade L Grade C Grade D Grade F Grade G Grade H Grade I Grade J Grade K Grade L Grade C Grade D Grade F Grade G Grade H Grade I Grade J Grade K Grade L Grade C Grade D Grade F Grade G Grade H Grade I Grade J Grade K Grade L Grade C Grade D Grade F Grade G Grade H Grade I Grade J Grade K Grade L Grade C Grade D Grade F Grade G Grade H Grade I Grade J Grade K Grade L Grade G Grade D Grade F Grade G Grade H Grade I Grade J Grade K Grade L Grade G Grade D Grade F Grade G Grade H Grade J Grade G Grade H Grade J Grade G Grade H Grade J Grade G Grade G Grade H Grade J Grade G Grade H Grade J Grade G G Grade H Grade J Grade G G Grade H G Grade G G Grade H G Grade G G G G G G G G G G G G G G G G G G G | |
| COM requirement : 8 yds each no repeats. - Straight Back - Straight Back 33w x 40/72d x 45h sh:20.5 sw:23.5 sd:2: exam height:32 COM Grade A Grade B Grade C Grade D Grade E Grade F Grade G Grade H Grade I Grade J Grade K Grade L Grade | |
| | 1 Crada N |
| | |
| Product Code Style Type Description Dimensions | Weight Cap. |
| 628s-30 Suspend Recliner Rocker Recliner - Staionary base with Overall Specific nylon glides 32 5w x 37/65d x 42h shi19 5 swr33 5 | 350 lbs. |
| COM requirement : 7 yds each no repeats. Sh:19.5 sw:23.5 COM Grade A Grade B Grade C Grade D Grade E Grade F Grade G Grade H Grade I Grade J Grade K Grade L Grade C Grade D Grade E Grade F Grade G Grade H Grade J Grade K Grade L Grade C Grade D Grade E Grade F Grade G Grade H Grade J Grade K Grade L Grade D Grade B Grade D Grade E Grade F Grade G Grade H Grade J Grade K Grade L Grade D Grade B G G G G G G G G G G G G G G G G G G | 4 Grada N |
| COM Grade A Grade B Grade C Grade D Grade E Grade F Grade G Grade H Grade I Grade J Grade K Grade L Grade L Grade S \$4,053 \$4,508 \$4,690 \$4,879 \$5,068 \$5,250 \$5,439 \$5,628 \$5,810 \$5,999 \$6,181 \$6,370 \$6,559 \$6,74 | |
| Suspend Recliner Options Caster Options | |
| Arm Cap Options STANDARD 3" Swivel Locking Casters | No Upcharge |
| STANDARD Upholstered Arm Caps No Upcharge 4629cls3 29m central lock 3" wheel | \$1,548 |
| STANDARD Wood Arm Caps In Ioa Standard Finish - Specify Color No Upcharge Back Style Option | |
| 4628PEA Polyester Arm Caps - Specify Color \$339 pair STANDARD Straight back option | No Upcharge |
| 4628SSA Solid Surface Arm Caps - Artic White \$734 pair 4628F Flare back option *Note - Flare back not available on PR models | \$189 |
| Footrest Lever * NOTE: footrest lever not motorized Continuous Footrest Option | |
| STANDARD Steel Footrest Lever - Standard IOA Finish (Standard Lever) No Upcharge STANDARD No Continuous footrest - (Gap between seat and footrest) | No Upcharge |
| 4000PFL Polyester lever IOA standard colors - Specify Color \$246 4000CFR Continuous footrest - 10 - 45 and 60 mech | \$297 |
| 4000PFL Polyester lever custom color - Specify Color \$410 Fall Prevention System | |
| Stirrups 4000FPX Fall Prevention System - Tip Resistant with non-breaking footrest of | o to \$899 |
| 4629OB1 OB Stirrups - Standard 90 degrees (628-29M only) \$2,591 (Available on 29M, 29M-T) | |
| 4629OB2 OB Stirrups - Standard 180 degrees (628-29M only) \$2,591 Head Boster | |
| | \$123 |

| 0.0 | nd Rec | mer | | | | | | | | | | | | |
|-----------------------|---------------------------|-----------------------------------|---------------------------|---------------------------|----------------------------------|----------------------------------|---------------------------|---------------------------|----------------------------------|---------------------------|---------------------------|---------------------------|---------------------------|---------------------------|
| Prod | uct Code | St | yle | Ту | pe | | Description | | | | Dime | nsions | | Weight Cap. |
| 62 | 8s-35 | Susp | oend | Rec | liner | Glider Recl | liner - Staiona | ary base with | | Ov | erall | Spe | ecific | - 350 lbs. |
| | | COM require | ment : 7 yds e | ach no repeat | S. | | nylon glide: | s | | 32.5w x 37 | /65d x 42h | sh:19.5 | sw:23.5 | - 330 ibs. |
| COM \$3,881 | <u>Grade A</u> \$4,336 | <u>Grade B</u> \$4,518 | <u>Grade C</u> \$4,707 | <u>Grade D</u> \$4,896 | <u>Grade E</u> \$5,078 | <u>Grade F</u> \$5,267 | <u>Grade G</u> \$5,456 | <u>Grade H</u> \$5,638 | <u>Grade I</u> \$5,827 | <u>Grade J</u> \$6,009 | <u>Grade K</u> \$6,198 | <u>Grade L</u> \$6,387 | <u>Grade M</u> \$6,569 | <u>Grade N</u> \$6,891 |
| | uct Code | | yle | Ту | | | Description | | | | Dime | nsions | | Weight Cap. |
| 62 | Bs-45 | Susp | oend | Rec | liner | | nburg Recline | | | Ov | erall | Spe | ecific | 3 50 lbs. |
| | | COM require | ment : 7 yds e | ach no repeat | S. | Opera | ation - Straig | ht Back | | 35w x 39, | '67d x 45h | sh:19 | sw:22 | 330 153. |
| <u>COM</u> \$4,887 | <u>Grade A</u> \$5,342 | <u>Grade B</u> \$5,524 | <u>Grade C</u> \$5,713 | <u>Grade D</u> \$5,902 | <u>Grade E</u> \$6,084 | <u>Grade F</u> \$6,273 | <u>Grade G</u> \$6,462 | <u>Grade H</u> \$6,644 | <u>Grade I</u> \$6,833 | <u>Grade J</u> \$7,015 | <u>Grade K</u> \$7,204 | <u>Grade L</u> \$7,393 | <u>Grade M</u> \$7,575 | <u>Grade N</u> \$7,897 |
| Prod | uct Code | St | yle | Ту | pe | | Description | l | | | Dime | nsions | | Weight Cap. |
| 62 | 8s-51 | Susp | oend | Rec | liner | Sleeper Recl | iner with Lay | Flat Feature - | | Ov | erall | Spe | ecific | - 550 lbs. |
| | | COM require | ment : 7 yds e | ach no repeat | s. | | Straight Bac | CK | | 32w x 38, | /72d x 45h | sh:20.5 sw | /:23.5 sd:22 | |
| <u>COM</u> \$5,509 | Grade A \$5,964 | Grade B \$6,146 | <u>Grade C</u> \$6,335 | Grade D \$6,524 | <u>Grade E</u> \$6,706 | <u>Grade F</u> \$6,895 | Grade G \$7,084 | Grade H \$7,266 | <u>Grade I</u> \$7,455 | Grade J \$7,637 | Grade K \$7,826 | Grade L \$8,015 | Grade M \$8,197 | <u>Grade N</u> \$8,519 |
| Suspend | d Recline | r Options | | | | | | | | | | | | |
| Arm Cap (| Options | | | | | | | Caster Opti | ions | | | | | |
| STANDARI |) Upholstered | Arm Caps | | | | No Upcharge | | STANDARD | 3" Swivel Loc | king Casters | | | 1 | No Upcharge |
| STANDARI |) Wood Arm (| Caps In Ioa Stan | dard Finish - S | pecify Color | | No Upcharge | | 4040cls-3 | 40 style chair | 3" | | | | \$1,575 |
| 4628PE | A Polyester Arı | m Caps - Specif | fy Color | | | \$339 | pair | 4051cls3 | 51 central lock | x 3" and 4" whe | eels | | | \$1,552 |
| 4628SS | Solid Surface | e Arm Caps - Ar | tic White | | | \$734 | pair | Back Style (| Option | | | | | |
| Footrest L | .ever | | | | | | | STANDARD | Straight back | option | | | 1 | No Upcharge |
| STANDARI | Steel Footres | st Lever - Stand | lard IOA Finish | (Standard Lev | ver) | No Upcharge | | 4628F | Flare back op | tion *Note - Fl | are back not av | ailable on PR | models | \$189 |
| 4000PFI | _ Polyester lev | er IOA standard | d colors - Spec | ify Color | | \$246 | | Fall Preve | ention Syste | m | | | | |
| 4000PFI | _ Polyester lev | er custom colo | r - Specify Cold | or | | \$410 | | 4000FPX | Fall Prevention | n System - Tip | Resistant with | non-breaking | footrest up to | \$899 |
| | | | | | | | | | | | | | | |
| Continuou | s Footrest C | Option | | | | | | | (Available on | 51) | | | | |
| | | Option us footrest - (G | ap between se | at and footrest | t) | No Upcharge | | Head Bos | | 51) | | | | |

4000CFR5 Continuous footrest - 50 - 53 mech

\$297

| | uct Code | L Suspend Recliner Sleeper Recliner with Hydraulic Lift - Overall Specific | | | | | | | Weight Cap. | | | | | |
|---|--|--|---|-----------------------------------|----------------------------|---|----------------------------|---|---|--|---|----------------------------|----------------------------|--|
| 628 | s-51HL | Susp | end | Recl | iner | Sleeper Re | cliner with Hy | /draulic Lift - | | Ove | erall | Spe | cific | - 550 lbs. |
| | | COM requirer | ment : 7 yds ea | ach no repeat | S. | | Straight Bac | k | | 33w x 36/ | 74d x 46h | sh:20 sw: exam he | 23.5 sd:22 eight:32 | - 550 lbs. |
| COM \$7,981 | <u>Grade A</u> \$8,436 | <u>Grade B</u> \$8,618 | <u>Grade C</u> \$8,807 | <u>Grade D</u> \$8,996 | Grade E \$9,178 | <u>Grade F</u> \$9,367 | <u>Grade G</u> \$9,556 | <u>Grade H</u> \$9,738 | <u>Grade I</u> \$9,927 | <u>Grade J</u> \$10,109 | <u>Grade K</u> \$10,298 | <u>Grade L</u> \$10,487 | <u>Grade M</u> \$10,669 | <u>Grade N</u> \$10,991 |
| Prod | uct Code | St | yle | Ту | ре | | Description | | | | Dimer | nsions | | Weight Cap. |
| 628 | 3s-51m | Susp | pend | Recl | iner | Motorized | Sleeper - St | raight Back | | Ove | erall | Spe | cific | - 550 lbs. |
| | | COM requirer | ment : 7 yds ea | ach no repeat | s. | T lotonized | , oleopei – oe | raight Back | | 32w x 38/ | 72d x 45h | sh:20.5 sw | r:23.5 sd:22 | 330 183. |
| <u>COM</u> \$6,823 | Grade A \$7,278 | Grade B \$7,460 | <u>Grade C</u> \$7,649 | <u>Grade D</u> \$7,838 | Grade E \$8,020 | <u>Grade F</u> \$8,209 | <u>Grade G</u> \$8,398 | <u>Grade H</u> \$8,580 | <u>Grade I</u> \$8,769 | <u>Grade J</u> \$8,951 | Grade K \$9,140 | <u>Grade L</u> \$9,329 | Grade M \$9,511 | <u>Grade N</u> \$9,833 |
| Prod | uct Code | St | yle | Ту | ре | | Description | | | | Dimer | nsions | | Weight Cap. |
| 628s- | 51m-swb | Susp | Suspend Recliner Helios Motorized Recliner with swivel Overall Specific requirement: 7 vds each no repeats. Base - Straight Back 30w x 38/76d x 46h sh:20.5 sw:23.5 sd:22 | | | | | - 550 lbs. | | | | | | |
| | | Corregance | ment : 7 yds ea | | | | | | | 30 W X 33, | , | 5 <u>2</u> 0.0 5.v | .20.0 04.22 | |
| <u>COM</u> \$9,004 | <u>Grade A</u> \$9,459 | Grade B \$9,641 | <u>Grade C</u> \$9,830 | <u>Grade D</u> \$10,019 | <u>Grade E</u> \$10,201 | <u>Grade F</u> \$10,390 | <u>Grade G</u> \$10,579 | Grade H \$10,761 | <u>Grade I</u> \$10,950 | <u>Grade J</u> \$11,132 | <u>Grade K</u> \$11,321 | <u>Grade L</u> \$11,510 | <u>Grade M</u> \$11,692 | <u>Grade N</u> \$12,014 |
| | d Recline | r Options | | | | | | | | | | | | |
| suspend | | | | | | | | | | | | | | |
| Suspend Arm Cap (| Options | | | | | | 1 | Caster Opti | ons | | | | | |
| rm Cap (| Options Opholstered | Arm Caps | | | | No Upcharge | | • | ons 3" Swivel Locl | king Casters | | | ١ | lo Upcharge |
| rm Cap (STANDARI | D Upholstered | Arm Caps Caps In Ioa Stand | dard Finish - Sp | pecify Color | | No Upcharge | | STANDARD | | = | wheels | | 1 | No Upcharge \$1,357 |
| Arm Cap (STANDARI STANDARI | D Upholstered D Wood Arm (| • | | oecify Color | | | pair | STANDARD 4051hl-cls3 | 3" Swivel Locl | ock 3" and 4" | | | ١ | |
| STANDARI STANDARI STANDARI 4628PE | Upholstered Wood Arm (Polyester Ar | Caps In Ioa Stan | y Color | pecify Color | | No Upcharge | | STANDARD 4051hl-cls3 | 3" Swivel Lock HL-51 central 51 central lock | ock 3" and 4" 3" and 4" whe | | | ١ | \$1,357 |
| STANDARI STANDARI STANDARI 4628PEA 4628SSA | Upholstered Wood Arm (Polyester Ar Solid Surface | Caps In Ioa Stan m Caps - Specif | y Color | oecify Color | | No Upcharge \$339 | | STANDARD 4051hl-cls3 4051cls3 Continuous | 3" Swivel Loci HL-51 central 51 central lock Footrest O | ock 3" and 4" .3" and 4" whe | | at and footresi | | \$1,357 |
| STANDARE STANDARE 4628PE4 4628SSA | Upholstered Wood Arm (A Polyester Ar A Solid Surface | Caps In Ioa Stan m Caps - Specif | y Color tic White | · | er) | No Upcharge \$339 | | STANDARD 4051hl-cls3 4051cls3 Continuous STANDARD | 3" Swivel Loci HL-51 central 51 central lock Footrest O | ock 3" and 4" 3" and 4" whe ption s footrest - (G | eels ap between se | at and footres! | | \$1,357 \$1,552 |
| Arm Cap (STANDARE STANDARE 4628PE 4628SSA Cootrest L STANDARE | Upholstered Wood Arm (A Polyester Ar A Solid Surface ever C Steel Footre | Caps In Ioa Stand m Caps - Specif e Arm Caps - Ar | iy Color tic White lard IOA Finish | (Standard Lev | er) | No Upcharge \$339 \$734 | | STANDARD 4051hl-cls3 4051cls3 Continuous STANDARD 4000CFR5 | 3" Swivel Lock HL-51 central 51 central lock Footrest O No Continuou | ock 3" and 4" 3" and 4" whe ption s footrest - (G otrest - 50 - 5 | eels ap between se | at and footres! | | \$1,357 \$1,552 No Upcharge |
| STANDARI 4628PE4 4628SSA 500trest L STANDARI 4000PFI | Upholstered Wood Arm (A Polyester Ar Solid Surface ever Steel Footre Polyester lev | Caps In Ioa Stand m Caps - Specif e Arm Caps - Ar st Lever - Stand | y Color tic White lard IOA Finish d colors - Speci | (Standard Lev | er) | No Upcharge \$339 \$734 No Upcharge | | STANDARD 4051hl-cls3 4051cls3 Continuous STANDARD 4000CFR5 Fall Preve | 3" Swivel Lock HL-51 central 51 central lock Footrest O No Continuou Continuous fo | ock 3" and 4" 3" and 4" whe ption s footrest - (G otrest - 50 - 5 | eels ap between se | | t) N | \$1,357 \$1,552 No Upcharge \$297 |
| Arm Cap (STANDARI STANDARI 4628PEA 4628SSA Cootrest L STANDARI 4000PFI 4000PFI | D Upholstered D Wood Arm (A Polyester Ar A Solid Surface Lever D Steel Footre Polyester lev Polyester lev | Caps In Ioa Stand m Caps - Specif e Arm Caps - Ar st Lever - Stand ver IOA standard | y Color tic White lard IOA Finish d colors - Speci | (Standard Lev | er) | No Upcharge \$339 \$734 No Upcharge \$246 | | STANDARD 4051hl-cls3 4051cls3 Continuous STANDARD 4000CFR5 Fall Preve | 3" Swivel Lock HL-51 central 51 central lock Footrest O No Continuou Continuous fo | ock 3" and 4" 3" and 4" whe ption s footrest - (G otrest - 50 - 5 m n System - Tip | eels ap between se 3 mech Resistant with | | t) N | \$1,357 \$1,552 No Upcharge \$297 |
| Arm Cap (STANDARE STANDARE 4628PE 4628SS FOOTrest L STANDARE 4000PFE 4000PFE | D Upholstered D Wood Arm (A Polyester Ar A Solid Surface Lever D Steel Footre Polyester lev Polyester lev | Caps In Ioa Stand m Caps - Specifie Arm Caps - Ar st Lever - Stand ver IOA standard ver custom color | y Color tic White lard IOA Finish d colors - Speci | (Standard Lev | er) | No Upcharge \$339 \$734 No Upcharge \$246 | | STANDARD 4051hl-cls3 4051cls3 Continuous STANDARD 4000CFR5 Fall Preve | 3" Swivel Lock HL-51 central 51 central lock Footrest O No Continuou Continuous for Intion Syste Fall Preventio (Available on | ock 3" and 4" 3" and 4" whe ption s footrest - (G otrest - 50 - 5 m n System - Tip | eels ap between se 3 mech Resistant with | | t) N | \$1,357 \$1,552 No Upcharge \$297 |

| | nd Rec | | | | | | | | | | | | | |
|-----------------------|---------------------------|---------------------------|---------------------------|---------------------------|---------------------------|---------------------------|---------------------------------|---------------------------|---------------------------|---------------------------|---------------------------|---------------------------|---------------------------|----------------------------|
| | uct Code 8s-52 | | yle oend | Ty Recl | | | Description | | | | | nsions | | Weight Cap. |
| 020 | 05-32 | • | | | | Sleeper Red | cliner with Tre Straight Bac | endelenburg - | | | erall | · | ecific | _ 550 lbs. |
| | | COM require | ment : 7 yds e | ach no repeat | s. | | Straight bac | .K | | 32w x 37, | /72d x 45h | sh:18 sw: | 23.5 sd:22 | |
| <u>COM</u> | <u>Grade A</u> | <u>Grade B</u> | <u>Grade C</u> | <u>Grade D</u> | <u>Grade E</u> | <u>Grade F</u> | <u>Grade G</u> | <u>Grade H</u> | <u>Grade I</u> | <u>Grade J</u> | <u>Grade K</u> | <u>Grade L</u> | <u>Grade M</u> | <u>Grade N</u> |
| \$6,108 | \$6,563 | \$6,745 | \$6,934 | \$7,123 | \$7,305 | \$7,494 | \$7,683 | \$7,865 | \$8,054 | \$8,236 | \$8,425 | \$8,614 | \$8,796 | \$9,118 |
| Produ | uct Code | St | yle | Ту | pe | | Description | | | | Dime | nsions | | Weight Cap. |
| 6289 | s-52HL | Sus | pend | Recl | liner | · | liner with Hyd and Trendele | draulic Vertical | | Ov | erall | Spe | ecific | – 550 lbs. |
| | | COM require | ment : 8 yds e | each no repeat | s. | | - Straight Ba | | | 32.55w x 3 | 9/74d x 48h | | v:23.5 sd:22 neight:32 | – 550 lbs. |
| <u>COM</u> | Grade A | <u>Grade B</u> | Grade C | <u>Grade D</u> | <u>Grade E</u> | <u>Grade F</u> | <u>Grade G</u> | <u>Grade H</u> | <u>Grade I</u> | <u>Grade J</u> | <u>Grade K</u> | <u>Grade L</u> | <u>Grade M</u> | <u>Grade N</u> |
| \$9,751 | \$10,271 | \$10,479 | \$10,695 | \$10,911 | \$11,119 | \$11,335 | \$11,551 | \$11,759 | \$11,975 | \$12,183 | \$12,399 | \$12,615 | \$12,823 | \$13,191 |
| Produ | uct Code | St | yle | Ту | pe | | Description | | | | Dime | nsions | | Weight Cap. |
| 628 | s-52m | Sus | pend | Recl | liner | Motorize | ed Sleeper Re | cliner with | | Ov | erall | Spe | ecific | _ 550 lbs. |
| | | COM require | ment : / yds e | ach no repeat | S. | Trender | enburg - Stra | agir Duck | | 32W X 37, | /72d x 45h | sn:18 sw: | 23.5 sd:22 | |
| COM \$7,183 | Grade A \$7,638 | Grade B \$7,820 | Grade C \$8,009 | Grade D \$8,198 | <u>Grade E</u> \$8,380 | Grade F \$8,569 | Grade G \$8,758 | <u>Grade H</u> \$8,940 | Grade I \$9,129 | Grade J \$9,311 | <u>Grade K</u> \$9,500 | <u>Grade L</u> \$9,689 | Grade M \$9,871 | <u>Grade N</u> \$10,193 |
| Suspend | d Recline | r Options | | | | | | | | | | | | |
| Arm Cap C | Options | | | | | | | Caster Opt | ions | | | | | |
| STANDARD |) Upholstered | Arm Caps | | | | No Upcharge | | STANDARD | 3" Swivel Loc | king Casters | | | | No Upcharge |
| STANDARD |) Wood Arm (| Caps In Ioa Stan | dard Finish - S | pecify Color | | No Upcharge | | 4052cls3 | 52 central loc | k 3" and 4" wh | eels | | | \$1,552 |
| 4628PEA | A Polyester Ar | m Caps - Specit | fy Color | | | \$339 | pair | 4052hl-cls3 | HL-52 centra | lock 3" and 4' | wheels | | | \$1,357 |
| 4628SSA | Solid Surface | e Arm Caps - Ar | rtic White | | | \$734 | pair | Back Style | Option | | | | | |
| ootrest L | .ever | | | | | | | STANDARD | Straight back | option | | | | No Upcharge |
| STANDARD | Steel Footre | st Lever - Stanc | lard IOA Finish | (Standard Lev | er) | No Upcharge | | 4628F | Flare back op | tion *Note - FI | are back not a | vailable on PR | models | \$189 |
| 4000PFL | _ Polyester lev | er IOA standar | d colors - Spec | ify Color | | \$246 | | Fall Preve | ention Syste | m | | | | |
| 4000PFL | _ Polyester lev | er custom colo | r - Specify Col | or | | \$410 | | 4000FPX | Fall Prevention | n System - Tip | Resistant with | non-breaking | footrest up t | o \$899 |
| Continuou | s Footrest (| Option | | | | | | | (Available on | 52, 52m, 52HL |) | | | |
| STANDARD | No Continuc | us footrest - (G | ap between se | eat and footrest | t) | No Upcharge | | Head Bos | ster | | | | | |
| 40000000 | - 0 1: | | 7 1 | | | ¢007 | | 40004110 | A 1: 1 1 1 1 | | | | | ¢107 |

Back to Index

4000CFR5 Continuous footrest - 50 - 53 mech

4000AHB Adjustable head bolster

Suspend Recliner

| Produ | ct Code | St | yle | Ту | pe | | Description | | | | Dime | nsions | | Weight Cap. |
|------------|----------------|----------------|----------------|----------------|----------------|----------------|-------------------------------------|----------------|----------------|------------------|----------------|----------------|----------------|-------------------|
| 628 | 8s-53 | Sus | pend | Rec | iner | Cliday Claar | er Recliner - S | tuoisibt Dool | | Ove | erall | Spe | cific | – 550 lbs. |
| | | COM require | ment : 7 yds e | ach no repeat | s. | Glider Sieer | er Recliner - 3 | traight back | | 32w x 37/ | 72d x 46h | sh:18 sw | :24 sd:22 | – 550 lbs. |
| <u>COM</u> | <u>Grade A</u> | <u>Grade B</u> | <u>Grade C</u> | <u>Grade D</u> | <u>Grade E</u> | <u>Grade F</u> | <u>Grade G</u> | <u>Grade H</u> | <u>Grade I</u> | <u>Grade J</u> | <u>Grade K</u> | <u>Grade L</u> | <u>Grade M</u> | <u>Grade N</u> |
| \$6,024 | \$6,479 | \$6,661 | \$6,850 | \$7,039 | \$7,221 | \$7,410 | \$7,599 | \$7,781 | \$7,970 | \$8,152 | \$8,341 | \$8,530 | \$8,712 | \$9,034 |
| Produ | ct Code | St | yle | Ту | ре | | Description | | | | Dime | nsions | | Weight Cap. |
| 628s-0 | 9M-750 | Sus | pend | Rec | iner | | riatric Assist T - Straight Back | | | Ove | erall | Spe | cific | – 750 lbs. |
| | | COM require | ment : 9 yds e | ach no repeat | s. | | - 750 lb capcit | | | 34.5w x 37 | /76d x 46h | sh:18 s | w:28.25 | 750 lb3. |
| | | | | | | | | , | *Can not | : have duel folc | ling arms | lift he | ght:32 | |
| <u>COM</u> | Grade A | <u>Grade B</u> | <u>Grade C</u> | <u>Grade D</u> | <u>Grade E</u> | <u>Grade F</u> | <u>Grade G</u> | <u>Grade H</u> | <u>Grade I</u> | <u>Grade J</u> | <u>Grade K</u> | <u>Grade L</u> | <u>Grade M</u> | <u>Grade N</u> |
| \$8,959 | \$9,544 | \$9,778 | \$10,021 | \$10,264 | \$10,498 | \$10,741 | \$10,984 | \$11,218 | \$11,461 | \$11,695 | \$11,938 | \$12,181 | \$12,415 | \$12,829 |
| <u> </u> | - D - I: | O 1: | | | | | | | | | | | | |

Suspend Recliner Options

| Arm Cap Options Caster Options | |
|--|---------|
| STANDARD Upholstered Arm Caps No Upcharge STANDARD 3" Swivel Locking Casters No Upc | harge |
| STANDARD Wood Arm Caps In Ioa Standard Finish - Specify Color No Upcharge 4053cls3 53 central lock 3" and 4" wheels | \$1,125 |
| 4628PEA Polyester Arm Caps - Specify Color \$339 pair 4009cls 09 central lock kit 3" wheel | \$1,618 |
| 4628SSA Solid Surface Arm Caps - Artic White \$734 pair Back Style Option | |
| Footrest Lever STANDARD Straight back option No Upc | harge |
| STANDARD Steel Footrest Lever - Standard IOA Finish (Standard Lever) No Upcharge 4628F Flare back option *Note - Flare back not available on PR models | \$189 |
| 4000PFL Polyester lever IOA standard colors - Specify Color \$246 Fall Prevention System | |
| 4000PFL Polyester lever custom color - Specify Color \$410 4000FPX Fall Prevention System - Tip Resistant with non-breaking footrest up to | \$899 |
| Continuous Footrest Option (Available on 53) | |
| STANDARD No Continuous footrest - (Gap between seat and footrest) No Upcharge Head Boster | |
| 4000CFR5 Continuous footrest - 50 - 53 mech \$297 4000AHB Adjustable head bolster | \$123 |



Gliders

Annina Glider

| Annina Glider Annina Glider Annina Glider Specification Base COM requirement : 7 yds each no repeats. | 350 lbs |
|--|--|
| COM requirement : 7 yds each no repeats. 43h x 28w x 31d sh: 18 SV COM Grade A Grade B Grade C Grade D Grade E Grade F Grade G Grade H Grade I Grade J Grade K Grade L \$2,844 \$3,299 \$3,481 \$3,670 \$3,859 \$4,041 \$4,230 \$4,419 \$4,601 \$4,790 \$4,972 \$5,161 \$5,350 Product Code Style Type Description Dimensions 408-60SB Annina Glider Glider with Swivel Base | Grade M Grade N \$5,532 \$5,854 Weight Cap fic 350 lbs |
| \$2,844 \$3,299 \$3,481 \$3,670 \$3,859 \$4,041 \$4,230 \$4,419 \$4,601 \$4,790 \$4,972 \$5,161 \$5,350 Product Code Style Type Description Dimensions 408-60SB Annina Glider Glider with Swivel Base | \$5,532 \$5,854 Weight Cap fic 350 lbs |
| 408-60SB Annina Glider Glider with Swivel Base Overall Specification of the Control of the Contr | fic 350 lbs |
| Glider with Swivel Base | 350 lbs |
| | |
| | |
| COM Grade A Grade B Grade C Grade D Grade E Grade F Grade G Grade H Grade I Grade J Grade K Grade L | Grade M Grade N |
| \$3,033 \$3,488 \$3,670 \$3,859 \$4,048 \$4,230 \$4,419 \$4,608 \$4,790 \$4,979 \$5,161 \$5,350 \$5,539 | \$5,721 \$6,043 |
| Product Code Style Type Description Dimensions | Weight Car |
| 408-63 Annina Glider Glider with Multi-Lock Back - Stationary Overall Specific | fic 350 lbs |
| COM requirement : 7 yds each no repeats. Base 43h x 28w x 31d sh: 18 SV | |
| COM Grade A Grade B Grade C Grade D Grade E Grade F Grade G Grade H Grade I Grade J Grade K Grade L \$3,177 \$3,632 \$3,814 \$4,003 \$4,192 \$4,374 \$4,563 \$4,752 \$4,934 \$5,123 \$5,305 \$5,494 \$5,683 | Grade M Grade N \$5,865 \$6,187 |
| Annina Glider Options | |
| | |
| Arm Cap Options Powdercoat Color | and Special G ₁ No Upcha |
| Arm Cap Options STANDARD Upholstered Arm Caps No Upcharge STANDARD Powder coated base in standard colors: Black, White, Silver Metallic, | |
| | NET \$4 |
| STANDARD Upholstered Arm Caps No Upcharge STANDARD Powder coated base in standard colors: Black, White, Silver Metallic, | NET \$2 |
| STANDARD Upholstered Arm Caps No Upcharge 4408MPA Wood Arm Caps In loa Standard Finish - Specify Finish Color No Upcharge No Upcharge 4000CPF 4000CPF Custom powdercoat finish upcharge per color - No Upcharge | NET \$2 |
| STANDARD Upholstered Arm Caps 4408MPA Wood Arm Caps In loa Standard Finish - Specify Finish Color 4408PEA Polyester Arm Caps - Specify Color No Upcharge No Upcharge No Upcharge No Upcharge 4000CPF 4000CPF Custom powdercoat finish upcharge per color - No Upcharge \$339 pair | NET \$2 |

Back to Index

\$231

Base Options

STANDARD Stationary Base w/ Nylon Glides (Excluding SWB)

No Upcharge

4063GLO Glider lock-out (stops glider motion)

Annina Glider

| Produ | ıct Code | St | yle | Туј | е | | Description | | | Dimensions Overall Specific | | | | | |
|-----------------------|---------------------------|---------------------------|---------------------------|---------------------------|----------------------------------|---------------------------|---------------------------|---------------------------|---------------------------|------------------------------|---------------------------|---------------------------|---------------------------|---------------------------|--|
| 40 | 8-64 | Anr | nina | Glic | er | Glidar D | ecliner with Ca | octor Paca | | Ov | erall | Spe | ecific | - 350 lbs. | |
| | | COM requirer | ment : 7 yds e | ach no repeats | 5. | Glider Re | ecimer with Ca | aster base | | 29w x 34/ | /39d x 40h | sh: 18 | SW: 22 | - 330 lbs. | |
| <u>COM</u> \$4,020 | <u>Grade A</u> \$4,475 | <u>Grade B</u> \$4,657 | <u>Grade C</u> \$4,846 | <u>Grade D</u> \$5,035 | <u>Grade E</u> \$5,217 | <u>Grade F</u> \$5,406 | <u>Grade G</u> \$5,595 | <u>Grade H</u> \$5,777 | <u>Grade I</u> \$5,966 | <u>Grade J</u> \$6,148 | <u>Grade K</u> \$6,337 | <u>Grade L</u> \$6,526 | <u>Grade M</u> \$6,708 | <u>Grade N</u> \$7,030 | |
| Annina | Glider Op | tions | | | | | | | | | | | | | |
| Arm Cap | Options | | | | | | | Powderco | oat Color | | | | | | |
| STANDARD | Upholstered A | Arm Caps | | | | No Upcharge | | STANDARD | Powder coated | base in standard | colors: Black, W | hite, Silver Metal | lic, and Special (| No Upcharge | |
| 4408MPA | Wood Arm C | aps In Ioa Stan | dard Finish - S | pecify Finish Co | olor | No Upcharge | | 4000CPF | 4000CPF Cu | stom powderc | oat finish upch | arge per color | - NET | \$443 | |
| 4408PEA | Polyester Arn | n Caps - Specif | y Color | | | \$339 | pair | Base Opt | ions | | | | | | |
| 4408SSA | Flat Solid Sur | face Arm Caps | - Artic White | | Conta | act Customer S | Service | STANDARD | Stationary Ba | se w/ Nylon G | lides (Excludin | g SWB) | | No Upcharge | |
| 4408PSS | Solid Surface | Arm Caps - Ar | tic White Or G | rey (New Style |) Conta | act Customer S | Service | Glider Lo | ck out Optic | on | | | | | |
| Footrest L | ever | | | | | | | 4060GLO | Glider lock-ou | ıt (stops glide | r motion) | | | \$162 | |
| STANDARD | Steel Footres | t Lever - Stand | lard IOA Finish | (Standard Lev | er) | No Upcharge | | | | | | | | | |
| 4000PFL | . Polyester leve | er IOA standard | d colors - Spec | ify Color | | \$246 | | | | | | | | | |
| 4000PFL | . Polyester leve | er custom colo | r - Specify Cold | or | | \$410 | | | E | | | | | | |

Cama Glider

| Produ | ıct Code | St | yle | Ту | pe | | Description | | | Dimensions | | | | Weight Cap. |
|-----------------------|---------------------------|---------------------------|---------------------------|---------------------------|---------------------------|---------------------------|---------------------------|---------------------------|---------------------------|---------------------------|---------------------------|---------------------------|---------------------------|---------------------------|
| 108 | 3-60 | Ca | ma | Gli | der | | Glider | | | Ove | erall | Spe | ecific | – 350 lbs. |
| | | COM require | ment : 6 yds e | ach no repeat | s. | | Gilder | | | 25.5w x 3 | 31d x 44h | sh: 18 | SW: 22 | <u> </u> |
| \$ | R | | | | | | | | | | | | | |
| <u>COM</u> | <u>Grade A</u> | <u>Grade B</u> | <u>Grade C</u> | <u>Grade D</u> | <u>Grade E</u> | <u>Grade F</u> | <u>Grade G</u> | <u>Grade H</u> | <u>Grade I</u> | <u>Grade J</u> | <u>Grade K</u> | <u>Grade L</u> | <u>Grade M</u> | <u>Grade N</u> |
| \$3,679 | \$4,069 | \$4,225 | \$4,387 | \$4,549 | \$4,705 | \$4,867 | \$5,029 | \$5,185 | \$5,347 | \$5,503 | \$5,665 | \$5,827 | \$5,983 | \$6,259 |
| 108- | -60ot | Ca | ma | Otto | man | Ottoman - N | 1etal Legs stan | ıdard Powder | | Ove | erall | Spe | ecific | – 350 lbs. |
| | <i>2</i> 20 | COM require | ment : 1 yds ea | ach no repeat | S. | | Coated | | | 16 w x 22 | 2 d x 15 h | N | /A | |
| F-17 | == | | | | | | | | | | | • | | |
| <u>COM</u> | <u>Grade A</u> | <u>Grade B</u> | <u>Grade C</u> | <u>Grade D</u> | <u>Grade E</u> | <u>Grade F</u> | <u>Grade G</u> | <u>Grade H</u> | <u>Grade I</u> | <u>Grade J</u> | <u>Grade K</u> | <u>Grade L</u> | <u>Grade M</u> | <u>Grade N</u> |
| \$1,619 | \$1,684 | \$1,710 | \$1,737 | \$1,764 | \$1,790 | \$1,817 | \$1,844 | \$1,870 | \$1,897 | \$1,923 | \$1,950 | \$1,977 | \$2,003 | \$2,049 |
| 108-60 | ot-wood | Са | ma | Otto | man | Ottoman | \/a a d a a a ata | adard finiahaa | | Ove | erall | Spe | ecific | 750 lb a |
| / | | COM require | ment : 1 yds ea | ach no repeat | 5. | Ottoman - v | Vood Legs star | idard linishes | | 16 w x 22 | 2 d x 15 h | N, | /A | — 350 lbs. |
| | | | | | | | | | | | | 1 | | |
| COM \$1,829 | <u>Grade A</u> \$1,894 | <u>Grade B</u> \$1,920 | <u>Grade C</u> \$1,947 | <u>Grade D</u> \$1,974 | <u>Grade E</u> \$2,000 | <u>Grade F</u> \$2,027 | <u>Grade G</u> \$2,054 | <u>Grade H</u> \$2,080 | <u>Grade I</u> \$2,107 | Grade J \$2,133 | <u>Grade K</u> \$2,160 | Grade L \$2,187 | <u>Grade M</u> \$2,213 | <u>Grade N</u> \$2,259 |
| Cama G | lider Opt | ions | | | | | | | | | | | | |

Cama Glider Options

Arm Cap Options

No Upcharge STANDARD Fully Upholstered Arms 4000-108P Polyester Arm Caps - Specify Color \$339 pair 4108MPA Wood Arm Caps In Ioa Standard Finish - Specify Finish Color \$405 pair Contact Customer Service 4108SSA Solid Surface Arm Caps - Artic White

Leg Options

STANDARD Powder coated base in standard IOA colors - must specify finish No Upcharge 4000CPF Custom powdercoat finish upcharge per color - NET \$164 STANDARD Wood legs in IoA standard finish - Must Specify Finish No Upcharge 4000CWF Custom wood finish per color - NET \$315

Kangaroo Glider

| Produ | ıct Code | St | yle | Ту | rpe | | Description | | | | Dime | nsions | | Weight Cap. |
|----------|----------------|------------------|-----------------|----------------|----------------|----------------|-----------------|----------------|----------------|------------------|-----------------------|-------------------|----------------|-------------------|
| 523 | 3-60 | Kanç | garoo | Gli | der | _ | ilider - No rec | lino | | Ov | erall | Spec | ific | - 350 lbs. |
| | | COM require | ment : 8 yds e | ach no repeat | cs. | G | nider - No rec | ille | | 26w x 3 | ild x 46h | 22sw x 20 | sd x 19sh | - 330 lbs. |
| COM | <u>Grade A</u> | <u>Grade B</u> | <u>Grade C</u> | <u>Grade D</u> | <u>Grade E</u> | <u>Grade F</u> | <u>Grade G</u> | <u>Grade H</u> | <u>Grade I</u> | <u>Grade J</u> | <u>Grade K</u> | <u>Grade L</u> | <u>Grade M</u> | <u>Grade N</u> |
| \$3,307 | \$3,827 | \$4,035 | \$4,251 | \$4,467 | \$4,675 | \$4,891 | \$5,107 | \$5,315 | \$5,531 | \$5,739 | \$5,955 | \$6,171 | \$6,379 | \$6,747 |
| Kangard | o Glider | Options | | | | | | | | | | | | |
| Arm Cap | Options | | | | | | | Casters | | | | | | |
| STANDARD | Upholstered . | Arm Caps | | | | No Upcharge | | STANDARD | | ١ | No Upcharge | | | |
| STANDARD | Wood Arm C | Caps In Ioa Stan | dard Finish - S | pecify Color | | No Upcharge | | | More Caster o | options availab | le in Options / | Accessories | | |
| 4523PEA | Polyester Arr | m Caps - Specit | fy Color | | | \$339 | pair | | | | | | | |
| 4523SSA | Solid Surface | Arm Caps - Ar | rtic White | | Contact Cus | stomer Service | | Continuo | us Footrest | Option | | | | |
| | | | | | | | | STANDARD | No Continuou | us footrest - (G | ap between se | eat and footrest) |) \ | No Upcharge |
| Head Bol | ster | | | | | | | 4000CFR | Continuous fo | ootrest - 10 - 4 | 5 and 60 mech | 1 | | \$297 |
| STANDARD | Adjustable he | ead bolster | | | | No Upcharge | | | | | | | | |
| | | | | | | | | Heated S | eat | | | | | |
| | | | | | | | | 4523HS | Heated seat o | only (Heated B | ack NOT offere | ed on Kangaroo |) | \$1,359 |
| | | | | | | | | | | | | | Вас | k to Index |



Sleeper Sofas and Chairs

Stay 88 Sleeper

| | uct Code | • | yle | Ту | rpe | | Description | | | | Dimer | nsions | | Weight Cap. |
|-----------------------|---------------------------|----------------------------------|---------------------------|---------------------------|---------------------------|---------------------------|---------------------------|----------------------------------|---------------------------|---------------------------|----------------------------|----------------------------|------------------------------------|----------------------------|
| 570 |)n-88 | Sta | y 88 | Slee | eper | | Sleeper Chair | r | | Ov | erall | Spe | ecific | – 550 lbs. |
| | | COM require | ment : 7 yds e | ach no repeat | s. | | Sieeper Chair | ı | | 32.5w x 37 | 7/72d x 34h | | h:18h sd:18 epth: 74d | – 550 lbs. |
| <u>COM</u> | <u>Grade A</u> | <u>Grade B</u> | <u>Grade C</u> | <u>Grade D</u> | <u>Grade E</u> | <u>Grade F</u> | <u>Grade G</u> | <u>Grade H</u> | <u>Grade I</u> | <u>Grade J</u> | <u>Grade K</u> | <u>Grade L</u> | <u>Grade M</u> | <u>Grade N</u> |
| \$5,419 | \$5,874 | \$6,056 | \$6,245 | \$6,434 | \$6,616 | \$6,805 | \$6,994 | \$7,176 | \$7,365 | \$7,547 | \$7,736 | \$7,925 | \$8,107 | \$8,429 |
| | uct Code | | yle | Ту | | | Description | | | | Dimer | nsions | | Weight Cap. |
| 570r | n-88-2 | Sta | y 88 | Slee | eper | Sleen | er Chair - Two | Seater | | Ov | erall | • | ecific | 550 lbs. each |
| | | COM require | ment : 9 yds e | ach no repeat | S. | Зюер | er endir 1 we | , dedici | | 59.5 w x 3 | 36d x 38h | sleep De | h:18h sd:18 epth: 74d n seat | seat |
| <u>COM</u> | <u>Grade A</u> | <u>Grade B</u> | <u>Grade C</u> | <u>Grade D</u> | <u>Grade E</u> | <u>Grade F</u> | <u>Grade G</u> | <u>Grade H</u> | <u>Grade I</u> | <u>Grade J</u> | <u>Grade K</u> | <u>Grade L</u> | <u>Grade M</u> | Grade N |
| \$8,304 | \$8,889 | \$9,123 | \$9,366 | \$9,609 | \$9,843 | \$10,086 | \$10,329 | \$10,563 | \$10,806 | \$11,040 | \$11,283 | \$11,526 | \$11,760 | \$12,174 |
| Produ | uct Code | St | yle | Ту | pe | | Description | | | | Dimer | nsions | | Weight Cap. |
| 570n- | -88-P60 | Sta | y 88 | Slee | eper | | Sleeper Chair 6 | 5O | | Ov | erall | Spe | ecific | – 550 lbs. |
| | | COM require | ment : 10 yds | each no repea | ts. | ` | siceper ename | | | 60w x 3 | 6d x 38h | | h:18h sd:18 epth: 74d | 330 153. |
| COM \$6,809 | <u>Grade A</u> \$7,459 | <u>Grade B</u> \$7,719 | <u>Grade C</u> \$7,989 | <u>Grade D</u> \$8,259 | <u>Grade E</u> \$8,519 | Grade F \$8,789 | <u>Grade G</u> \$9,059 | <u>Grade H</u> \$9,319 | <u>Grade I</u> \$9,589 | <u>Grade J</u> \$9,849 | <u>Grade K</u> \$10,119 | <u>Grade L</u> \$10,389 | <u>Grade M</u> \$10,649 | <u>Grade N</u> \$11,109 |
| Stay 88 | Sleeper | Options | | | | | | | | | | | | |
| Arm Cap C | Options | | | | | | | Leg/Cast | er Options | | | | | |
| STANDARD | Fully Upholst | tered Arms | | | | No Upcharge | | STANDARD | Heavy Duty S | wivel-locking (| Casters | | No Upcharg | е |
| 4573PEA | Polyester Arı | m Caps - Specif | fy Color | | | \$339 | pair | 4088cls3 | central lock 5 | 70-88 and 570 | n-88 3" wheel | | \$2,24 | 5 |
| 4570SSA | Solid Surface | e Arm Caps - Ar | tic White | | Contact Cus | tomer Service | | | | | | | | |
| Front Pa | nel Options | | | | | | | | | | | | | |
| | Upholstered | Kick Panel (star | ndard) | | | No Upcharge | | | | | | | | |
| | Upholstered | Drawer each | | | Contact Cus | tomer Service | | | | | | | | |
| | Laminate Kic | ck Panel | | | Contact Cus | tomer Service | | | | | | | | |
| | Laminate Dra | awer each | | | Contact Cus | tomer Service | | | | | | | Bad | ck to Index |

Cama Sleeper

| Produ | ıct Code | St | yle | Ty | pe | | Description | | | | Dime | nsions | | Weight Cap. |
|-----------------------|---------------------------|----------------------------|----------------------------|---|----------------------------|----------------------------|----------------------------|---------------------------------|-----------------------------------|----------------------------|----------------------------|-----------------------------------|----------------------------|----------------------------|
| 1 | 10 | Ca | ma | Slee | eper | - | | ith rear shelf, the standard | | Ov | erall | Spe | ecific | – 1000 lbs. |
| | | COM require | ment : 13 yds | each no repea | ts. | | iminate color | | | 89w x 3 | 34d x 31h | sh: 18 SW: | 76 SS: 30d | .000.00. |
| <u>COM</u> \$8,980 | <u>Grade A</u> \$9,825 | <u>Grade B</u> \$10,163 | <u>Grade C</u> \$10,514 | <u>Grade D</u> \$10,865 | <u>Grade E</u> \$11,203 | <u>Grade F</u> \$11,554 | <u>Grade G</u> \$11,905 | <u>Grade H</u> \$12,243 | <u>Grade I</u> \$12,594 | <u>Grade J</u> \$12,932 | <u>Grade K</u> \$13,283 | <u>Grade L</u> \$13,634 | <u>Grade M</u> \$13,972 | <u>Grade N</u> \$14,570 |
| Produ | ıct Code | St | yle | Τζ | rpe | | Description | | | | Dime | nsions | | Weight Cap. |
| | 111 | Ca | ma | Slee | eper | Family Chais | se Sleeper w | th one Arm - | | Ov | erall | Spe | ecific | – 1000 lbs. |
| | | COM require | ment : 12 yds | each no repea | ts. | Must | specify right | or left | | 82w x 3 | 34d x 31h | sh: 18 SW: 76 SS: 30d | | – 1000 lbs. |
| COM \$9,076 | Grade A \$9,856 | <u>Grade B</u> \$10,168 | <u>Grade C</u> \$10,492 | <u>Grade D</u> \$10,816 | <u>Grade E</u> \$11,128 | <u>Grade F</u> \$11,452 | Grade G \$11,776 | <u>Grade H</u> \$12,088 | <u>Grade I</u> \$12,412 | <u>Grade J</u> \$12,724 | <u>Grade K</u> \$13,048 | <u>Grade L</u> \$13,372 | <u>Grade M</u> \$13,684 | <u>Grade N</u> \$14,236 |
| Cama SI | eeper Op | otions | | | | | 1 | | | | | | | |
| Leg/Caste | r Options | | | | | | | Front Kick | Panel Optio | ns | | | | |
| STANDARD | Steel legs Po | wder coated | | | | No Upcharge | | STANDARD | Upholstered | | | | | No Upcharge |
| STANDARD | 3" Swivel Lo | cking Casters | | | | No Upcharge | | 4110lam | Laminate Sur | face (IOA Stan | dard color) | | | \$351 |
| 4110cls | 110-111 centra | l lock 3" wheel | | | | \$1,450 | | | | | | | | |
| | | | | | | | | Rear Shelf | Options | | | | | |
| | | | | | | | | STANDARD | Laminate Sur | face (IOA Stan | dard color) | | | No Upcharge |
| | | | | STANDARD Laminate Surface (IOA Standard color) Solid Surface (IOA Standard color) | | | | | | | | | \$1,264 | |

Full House Sleeper

| Product Code Style Type Description 570-96 Full House Sleeper | | | | | | | | Dime | nsions | | Weight Cap. | | | | |
|---|--|---|---|---------------------------|---------------------------|----------------------------------|---------------------------|---------------------------|----------------------------|----------------------------------|----------------------------|----------------------------------|----------------------------|----------------------------|--|
| 570 | 0-96 | | | | | 40" Sleep | Depth Pull (| Out Sleeper | | | erall | | cific | - 1000 lbs. | |
| | 4 | COM require | ment : 11 yds e | each no repeat | S. | | | | | 83w x 3 | 3d x 36h | SW:76 sh | :18 SS:40d | | |
| <u>COM</u> \$5,827 | <u>Grade A</u> \$6,542 | <u>Grade B</u> \$6,828 | <u>Grade C</u> \$7,125 | <u>Grade D</u> \$7,422 | <u>Grade E</u> \$7,708 | <u>Grade F</u> \$8,005 | <u>Grade G</u> \$8,302 | <u>Grade H</u> \$8,588 | <u>Grade I</u> \$8,885 | <u>Grade J</u> \$9,171 | <u>Grade K</u> \$9,468 | <u>Grade L</u> \$9,765 | <u>Grade M</u> \$10,051 | <u>Grade N</u> \$10,557 | |
| Produ | ıct Code | St | yle | Ту | pe | | Description | | | | Dime | nsions | | Weight Cap. | |
| 570 | 0-97 | Full F | House | Slee | eper | EO" Cloop | Depth Pull (| Dut Claapar | | Ov | erall | Spe | cific | – 1000 lbs. | |
| | 1 | COM require | ment : 11 yds e | each no repeat | rs. | 50 Sieep | Deptil Pull | out sieeper | | | | | SW:76 sh:18 SS:50d | | |
| <u>COM</u> \$7,092 | Grade A \$7,807 | Grade B \$8,093 | <u>Grade C</u> \$8,390 | Grade D \$8,687 | Grade E \$8,973 | <u>Grade F</u> \$9,270 | Grade G \$9,567 | <u>Grade H</u> \$9,853 | <u>Grade I</u> \$10,150 | <u>Grade J</u> \$10,436 | <u>Grade K</u> \$10,733 | <u>Grade L</u> \$11,030 | Grade M \$11,316 | <u>Grade N</u> \$11,822 | |
| Full Hou | ise Sleepe | er Options | S | | | | 1 | | | | | | | | |
| Arm Cap C | ptions | | | | | | | Leg/Caster | Options | | | | | | |
| STANDARD | Fully Upholst | ered Arms | | | | No Upcharge | | STANDARD | Wood Legs - | standard IOA 1 | finish | | No Upcharge | 9 | |
| 4570PEA | Polyester Arr | n Caps In IOA s | standard colors | 5 | | \$339 | pair | STANDARD | Heavy Duty S | wivel-locking (| Casters (standa | ard) | No Upcharge | <u>;</u> | |
| 4570SSA | Solid Surface | Arm Caps - Ar | tic White | | Conta | act Customer S | ervice | 4000sofa1cls | central lock 5 | 70-92-96-97-9 | 917 2" wheel | | \$1,545 | 5 | |
| Front Kick | Panel Optio | ns | | | | | | Arm Style (| Options (char | nges product sty | vle number) | | | | |
| STANDARD | Upholstered (Laminated \$ Thermofoil \$ Thermofoil \$ Thermofoil \$ | 478 list 265 list quant 510 quant | ities 50 plus ities 25-549 ties 1-24. | | | No Upcharge | | STANDARD | 570 Armstyle | (Flat top arm) |) | | No Upcharge | | |
| 4000WDR | Two drawers | - Wilsonart lan | ninate fronts - | Fusion Maple | | \$760 | | | | | | | | | |

Horizon Sleeper

Product Code Style Туре Description Dimensions Weight Cap. 576-92at Horizon Sleeper Overall Horizon Sleep Bench w/Table -Solid Specific 1000 lbs. Surface SW:74 sd:20 sh:18 92.5w x 30d x 38h

COM

Contact Customer Service

| Product Code | Style | Type | Description | Dime | nsions | Weight Cap. |
|--------------|---------|---------|--|-----------------|-------------------|-------------|
| 576-92aa | Horizon | Sleeper | Horizon Sleep Sofa Bed -Solid Surface | Overall | Specific | — 1000 lbs. |
| | | | Florizon Sleep Sola Bed -Solid Surface | 82w x 30d x 38h | SW:78 sd:20 sh:18 | <u> </u> |
| | | | | | • | |

COM

Contact Customer Service

| Product Code | Style | Type | Description | Dimer | nsions | Weight Cap. |
|--------------|---------|---------|--|-------------------|------------------|-------------|
| 576-92at | Horizon | Sleeper | Horizon Sleep Bench w/Table - Laminate | Overall | Specific | — 1000 lbs. |
| | | | Honzon Sieep bench wy rabie - Laminate | 92.5w x 30d x 38h | SW:74 sd:20sh:18 | <u> </u> |
| | | | | | | |

COM

Contact Customer Service

| Product Code | Style | Type | Description | Dimer | nsions | Weight Cap. |
|--------------|---------|---------|-----------------------------------|-----------------|-------------------|-------------|
| 576-92aa | Horizon | Sleeper | Horizon Sleep Sofa Bed - Laminate | Overall | Specific | 1000 lbs. |
| | | | Tionzon Siccp Sora Bed Earninate | 82w x 30d x 38h | SW:78 sd:20 sh:18 | 1000 lbs. |

<u>COM</u>

Contact Customer Service

Horizon Sleeper Options

Lota Sleeper

| COM Grade A Grade B Grade C Grade D Grade E Grade F Grade G Grade H Grade I Grade J Grade J Sp. 473 Sp. 5170 \$6.015 \$6.353 \$6.704 \$7.055 \$7.393 \$7.744 \$8.095 \$8.433 \$8.784 \$9.122 \$9.473 \$9. 570-92BA Lota Sleeper Sleeper Sofa with One Arm and One Storage Arm | Specific V:76w sh:18h SS:32d ade L Grade M 9,824 \$10,162 Specific V:76w sh:18h SS:32d | Grade N \$10,760 Weight Cap. |
|--|--|------------------------------------|
| COM requirement : 13 yds each no repeats. 83w x 34d x 34h SW | ade L Grade M 9,824 \$10,162 Specific | Grade N \$10,760 Weight Cap. |
| \$5,170 \$6,015 \$6,353 \$6,704 \$7,055 \$7,393 \$7,744 \$8,095 \$8,433 \$8,784 \$9,122 \$9,473 \$9, | 9,824 \$10,162 Specific | \$10,760 Weight Cap. |
| Sleeper Sofa with One Arm and One Storage Arm COM requirement : 14 yds each no repeats. Sleeper Sofa with One Arm and One Storage Arm Must specify side of storage arm Must specify side of storage arm Sleeper Sofa with One Arm and One Storage Arm Must specify side of storage arm Swant Specify spe | Specific | |
| COM requirement: 14 yds each no repeats. COM requirement: 14 yds each no repeats. COM requirement: 14 yds each no repeats. COM Grade A Grade B Grade C Grade D Grade E Grade F Grade G Grade H Grade I Grade J Grade K Grade S Storage Arm S | <u> </u> | – 1000 lbs. |
| COM Grade A Grade B Grade C Grade D Grade E Grade F Grade G Grade H Grade I Grade J Grade K Grade S Store St | V:76w sh:18h SS:32d | – 1000 lbs. |
| \$5,372 \$6,282 \$6,646 \$7,024 \$7,402 \$7,766 \$8,144 \$8,522 \$8,886 \$9,264 \$9,628 \$10,006 \$10 Product Code Style Type Description Overall 570-92BB Lota Sleeper Sofa with Two Storage Arms COM requirement: 15 yds each no repeats. COM Grade A Grade B Grade C Grade D Grade E Grade F Grade G Grade H Grade I Grade J Grade K Grade K Grade I Grade J Grade K Grade K Grade I Grade J Grade J Grade K Grade I Grade J Grade K Grade I Grade J | | |
| Product Code Style Type Description Overall 570-92BB Lota Sleeper Sleeper Sofa with Two Storage Arms COM requirement: 15 yds each no repeats. COM Grade A Grade B Grade C Grade D Grade E Grade F Grade G Grade H Grade I Grade J Grade K Grade K Grade I Grade J Grade J Grade K Grade I Grade J Grade K Grade I Grade J Grade K Grade I Grade J Grade J Grade K Grade I Grade J Grade K Grade I Grade J G Grade J G Grade J G G G G G G G G G G G G G G G G G G | ade L Grade M | <u>Grade N</u> |
| 570-92BB Lota Sleeper Sofa with Two Storage Arms COM requirement: 15 yds each no repeats. COM Grade A Grade B Grade C Grade D Grade E Grade F Grade G Grade H Grade I Grade J Grade K Grade I Grade I Grade J Grade K Grade I Grade J Grade K Grade I Grade I Grade J Grade K Grade I Grade I Grade J Grade K Grade I Grade | 0,384 \$10,748 | \$11,392 |
| COM requirement : 15 yds each no repeats. Sleeper Sofa with Two Storage Arms 100w x 34d x 34h SW COM Grade A Grade B Grade C Grade D Grade E Grade F Grade G Grade H Grade J Grade K Grade K Grade F Grade G Grade H Grade J Grade K Grade K Grade F Grade G Grade H Grade J Grade K Grade K Grade F Grade G Grade H Grade J Grade K Grade K Grade F Grade G Grade H Grade J Grade K Grade K Grade F Grade F Grade G Grade H Grade J Grade K Grade K Grade F Grade F Grade G Grade H Grade J Grade K Grade K Grade F Grade F Grade G Grade H Grade J Grade K Grade F Grade F Grade F Grade G Grade H Grade J Grade K Grade F G G G G G G G G G G G G G G G G G G | | Weight Cap. |
| COM requirement : 15 yds each no repeats. 100w x 34d x 34h SW COM Grade A Grade B Grade C Grade D Grade E Grade F Grade G Grade H Grade I Grade J Grade K Grade G Grade H Grade I Grade J Grade K Grade G Grade H Grade I Grade J Grade K Grade G Grade H Grade I Grade J Grade K Grade G Grade H Grade J Grade K Grade G G Grade H G Grade G G G G G G G G G G G G G G G G G G G | Specific | – 1000 lbs. |
| | V:76w sh:18h SS:32d | |
| | ade L Grade M | <u>Grade N</u> |
| \$5,576 \$6,551 \$6,941 \$7,346 \$7,751 \$8,141 \$8,546 \$8,951 \$9,341 \$9,746 \$10,136 \$10,541 \$10 | 0,946 \$11,336 | \$12,026 |
| Lota Sleeper Options | | |
| Arm Cap Options Leg/Caster Options | | |
| STANDARD Fully Upholstered Arms No Upcharge STANDARD Steel Powder Coated legs In IOA standard colors | s No Upcharge | 9 |
| 4570MPA Wood arm caps in IoA standard finish - specify finish color \$335 pair STANDARD Heavy Duty Swivel-locking Casters | No Upcharge | 9 |
| 4570PEA Poly arm caps - specify color \$339 pair 4000sofa1cls central lock 570-92-96-97-917 2" wheel | \$1,545 | 5 |
| 4570PEA-BX Polyester Boxed Arm Cap - IOA standard colors \$339 | | |
| Front Panel Options | | |
| Upholstered Kick Panel (standard) No Upcharge | | |
| Upholstered Drawer each | | |
| Laminate Kick Panel | | |
| Laminate Drawer each | Bac | ck to Index |

Nook Sleeper

| Produ | uct Code | St | yle | Ту | pe | | Description | | | | Dime | nsions | | Weight Cap. |
|---------------------------------|---|----------------------------------|---------------------------|----------------------------|----------------------------|--------------------------------|----------------------------|----------------------------|----------------------------|----------------------------|----------------------------|----------------------------|---|----------------------------|
| 1 | 113 | No | ook | Slee | eper | Pull Out Slee | per -That is v | with standard | | Ov | erall | Spe | ecific | — 1000 lbs. |
| b - b | | COM require | ment : 16 yds | each no repea | ts. | caste | r and no arm | ı caps | | 77w x 2 | 4d x 36h | Sitting He Sleep He | idth:74"w eight: 18"h eight:14"h epth:44"d | — 1000 lbs. |
| <u>COM</u> \$7,936 | <u>Grade A</u> \$8,976 | <u>Grade B</u> \$9,392 | <u>Grade C</u> \$9,824 | <u>Grade D</u> \$10,256 | <u>Grade E</u> \$10,672 | <u>Grade F</u> \$11,104 | <u>Grade G</u> \$11,536 | <u>Grade H</u> \$11,952 | <u>Grade I</u> \$12,384 | <u>Grade J</u> \$12,800 | <u>Grade K</u> \$13,232 | <u>Grade L</u> \$13,664 | <u>Grade M</u> \$14,080 | <u>Grade N</u> \$14,816 |
| Nook Sle Arm Cap STANDARD | eeper Op p Options Fully Upholst Arm Caps (Ar | tions ered Arms | ψο,σΣ : | 4.0,200 | \$10,072 | No Upcharge \$335 per pair. | | Leg/Cas | ter Style Adjustable He | eavy duty glide | es | 4.0,00 | 4.,,555 | No Upcharge |

Sideline Sleeper

| Produ | ict Code | St | yle | Τy | /pe | | Description | | | | | Weight Cap. | | |
|-----------------------|---------------------------|---------------------------|---------------------------|---------------------------|---------------------------|----------------------------------|---------------------------|-----------------------------------|---------------------------|---------------------------|---------------------------|---------------------------|---------------------------|---------------------------|
| 570 | -504 | | eline | | eper | | give more sl | ith removable eeping surface - | | | erall | | ecific | _ 1000 lbs. |
| | | COM require | ment : 9 yds e | acn no repeat | IS. | | Flat style arr | m | | 60/86W : | x 31d x 31h | SW:52 | SS: 78w | |
| <u>COM</u> \$5,128 | <u>Grade A</u> \$5,713 | Grade B \$5,947 | <u>Grade C</u> \$6,190 | <u>Grade D</u> \$6,433 | <u>Grade E</u> \$6,667 | <u>Grade F</u> \$6,910 | <u>Grade G</u> \$7,153 | <u>Grade H</u> \$7,387 | <u>Grade I</u> \$7,630 | <u>Grade J</u> \$7,864 | Grade K \$8,107 | <u>Grade L</u> \$8,350 | <u>Grade M</u> \$8,584 | <u>Grade N</u> \$8,998 |
| Produ | ıct Code | St | yle | Ту | /pe | | Description | | | | Dime | nsions | | Weight Cap. |
| 5 | 04 | Side | eline | Slee | eper | | | ith removable | | Ov | erall | Spe | ecific | – 1000 lbs. |
| | | COM require | ment : 10 yds (| each no repea | ats. | | Curved style a | eeping surface - arm | | 60/86w > | (31d x 34h | SW:52 | SS: 78w | – 1000 lbs. |
| <u>COM</u> \$4,449 | <u>Grade A</u> \$5,099 | Grade B \$5,359 | <u>Grade C</u> \$5,629 | <u>Grade D</u> \$5,899 | <u>Grade E</u> \$6,159 | <u>Grade F</u> \$6,429 | <u>Grade G</u> \$6,699 | <u>Grade H</u> \$6,959 | <u>Grade I</u> \$7,229 | <u>Grade J</u> \$7,489 | <u>Grade K</u> \$7,759 | <u>Grade L</u> \$8,029 | <u>Grade M</u> \$8,289 | <u>Grade N</u> \$8,749 |
| Produ | ct Code | St | yle | Ty | /pe | | Description | | | | Dime | nsions | | Weight Cap. |
| 619 | 9-70 | Side | eline | Slee | eper | | | ith removable ping surface - | | Ov | erall | Spe | ecific | – 1000 lbs. |
| | | COM require | ment : 10 yds (| each no repea | its. | C | Curved style a | ırm | | 44/8IW X | 31d x 34h | 41.5W X I | 8h x SS 83 | |
| <u>COM</u> | <u>Grade A</u> | <u>Grade B</u> | <u>Grade C</u> | <u>Grade D</u> | <u>Grade E</u> | <u>Grade F</u> | <u>Grade G</u> | <u>Grade H</u> | <u>Grade I</u> | <u>Grade J</u> | <u>Grade K</u> | <u>Grade L</u> | <u>Grade M</u> | <u>Grade N</u> |
| \$4,784 | \$5,434 | \$5,694 | \$5,964 | \$6,234 | \$6,494 | \$6,764 | \$7,034 | \$7,294 | \$7,564 | \$7,824 | \$8,094 | \$8,364 | \$8,624 | \$9,084 |
| Sidelin | e Sleepei | ^r Options | | | | | | | | | | | | |
| Arm Cap | Options | | | | | | | Leg/Caste | er Options | | | | | |
| TANDARD | Fully Uphols | tered Arms | | | | No Upcharge | | STANDARD | Legs with Hea | avy Duty Glide | S | | | No Upcharge |
| 4570MPA | . Wood arm c | aps in IoA stand | dard finish - spe | ecify finish cold | or | \$335 | pair | STANDARD | Heavy Duty S | wivel-locking (| Casters | | | No Upcharge |
| 4570PEA | Poly arm cap | s - specify colo | r | | | \$339 | pair | 4504cls | Sidelines 570 | -504 and 570- | 70 central lock | 3" wheel | | \$1,584 |
| 4570SSA | Solid Surface | e Arm Caps - Ar | rtic White | | Contact Cu | ıstomer Service | | | | | | | | |
| | | | | | | | | | | | | | | |
| Front Kic | k Panel Op | tions | | | | | | | | | | | | |
| STANDARD | Upholstered | (standard) | | | | No Upcharge | | | | | | | | |
| 4000KPL | Laminate kic | k panel | | | | \$350 | | | | | | | | |
| 4070WDR | Single drawe | r on heavy duty | y ball bearing g | lides - Sideline |) | \$760 | | | | | | | | |
| 4504WDR | Single drawe | r on heavy duty | y ball bearing g | lides - 504 sid | leline | \$642 | | | | | | | | |
| | | | | | | | | | | | | | Вас | ck to Index |

Sideline Sleeper

| Produ | ıct Code | St | :yle | Тур | е | | Description | | | | Dime | nsions | | Weight Cap. |
|-----------------------|---|----------------------------------|---------------------------|---------------------------|---------------------------|---------------------------|---------------------------|----------------------------------|---------------------------|---------------------------|---------------------------|---------------------------|---------------------------|----------------------------|
| 570 | 0-70 | Side | eline | Sleep | per | | | with removable | | Ov | erall | Spe | ecific | 1000 - |
| T. | | COM require | ment : 10 yds | each no repeat: | s. | cusnion, flip | Flat style ar | eping surface - ·m | | 46/83w x | 31d x 34h | SS: 76 x 3 | 30 x 22h | — 1000 lbs. |
| <u>COM</u> | <u>Grade A</u> | <u>Grade B</u> | <u>Grade C</u> | <u>Grade D</u> | Grade E | <u>Grade F</u> | <u>Grade G</u> | <u>Grade H</u> | <u>Grade I</u> | <u>Grade J</u> | <u>Grade K</u> | <u>Grade L</u> | Grade M | <u>Grade N</u> |
| \$4,872 | \$5,522 | \$5,782 | \$6,052 | \$6,322 | \$6,582 | \$6,852 | \$7,122 | \$7,382 | \$7,652 | \$7,912 | \$8,182 | \$8,452 | \$8,712 | \$9,172 |
| | ıct Code | | :yle | Тур | е | = | Description | | | | | | | Weight Cap. |
| 570 | 0-71 | Side | eline | Sleep | per | | | with attached eping surface - | | Ov | erall | Spe | ecific | 1000 lbs. |
| | COM requirement : 10 yds each no repeats. | | | | | edsmort, mp | Flat style ar | | | 46/83w x | 31d x 34h | SS: 76 x | 30 x 22h | 1000 103. |
| <u>COM</u> \$5,893 | <u>Grade A</u> \$6,543 | <u>Grade B</u> \$6,803 | <u>Grade C</u> \$7,073 | <u>Grade D</u> \$7,343 | <u>Grade E</u> \$7,603 | <u>Grade F</u> \$7,873 | <u>Grade G</u> \$8,143 | <u>Grade H</u> \$8,403 | <u>Grade I</u> \$8,673 | <u>Grade J</u> \$8,933 | <u>Grade K</u> \$9,203 | <u>Grade L</u> \$9,473 | <u>Grade M</u> \$9,733 | <u>Grade N</u> \$10,193 |
| Sideline | e Sleeper | Options | | | | | | | | | | | | |
| Arm Cap | · | ' | | | | | | Leg/Cast | er Options | | | | | |
| STANDARD | Fully Upholsto | ered Arms | | | | No Upcharge | | STANDARD | Legs with Hea | avy Duty Glide | S | | | No Upcharge |
| 4570MPA | . Wood arm ca | ps in IoA stand | dard finish - spe | ecify finish color | | \$335 | pair | STANDARD | Heavy Duty S | wivel-locking (| Casters | | | No Upcharge |
| 4570PEA | Poly arm cap | s - specify colo | or | | | \$339 | pair | 4504cls | Sidelines 570 | -504 and 570- | 70 central lock | 3" wheel | | \$1,584 |
| 4570SSA | Solid Surface | Arm Caps - Ar | rtic White | | Contact Cu | stomer Service | | | | | | | | |
| Front Kic | k Panel Opt | ions | | | | | | | | | | | | |
| STANDARD | Upholstered (| (standard) | | | | No Upcharge | | | | | | | | |
| 4000KPL | . Laminate kick | panel | | | | \$350 | | | | | | | | |
| 4070WDR | Single drawer | on heavy duty | y ball bearing g | glides - Sideline | | \$760 | | | | | | | | |
| 4504WDR | Single drawer | on heavy duty | y ball bearing g | glides - 504 sidel | line | \$642 | | | | | | | | |
| | = | | | | | | İ | | | | | | D - | برمام صل مطيام |

Stay Sleeper Bench

| Product Code 519-99 | | Sty | Style Type | | | Description | | | | | Weight Cap. | | | |
|---|---------------------|---------------------------|---------------------------|---------------------------|---------------------------|----------------------------------|---------------------------|------------------------------|---------------------------|---------------------------|---------------------------|----------------------------------|----------------------------------|---------------------------|
| | | Stay | | Sleeper Bench | | Dull out als | anau an adiu | stalala alialas | | Overall | | Specific | | 1000 //- |
| 1 | | COM requirer | ment : 11 yds e | each no repeat | S. | Pull out sie | eeper on adjus | stable glides | | 31h x 80 | Ow x 21d | sh:20 SW:76 | sd:17 SS:36d | – 1000 lbs. |
| | de A ,818 | Grade B \$6,104 | Grade C \$6,401 | Grade D \$6,698 | <u>Grade E</u> \$6,984 | <u>Grade F</u> \$7,281 | <u>Grade G</u> \$7,578 | <u>Grade H</u> \$7,864 | <u>Grade I</u> \$8,161 | <u>Grade J</u> \$8,447 | <u>Grade K</u> \$8,744 | <u>Grade L</u> \$9,041 | <u>Grade M</u> \$9,327 | <u>Grade N</u> \$9,833 |
| Stay Sleeper | Benc | ch Option | ns . | | | | 1 | | | | | | | |
| Arm Cap Options | | | | | | Leg/Caster Style | | | | | | | | |
| STANDARD Fully Upholstered Arms | | | | | | No Upcharge STANDARD Adjustable | | | Adjustable He | avy duty glide | No Upcharge | | | |
| 4519MPA Wood Arm Caps In loa Standard Finish - Specify Finish Color | | | | | | \$335 pair | | More caster options availble | | | | | | |
| 4519PEA Polyester Arm Caps - Specify Color | | | | | \$339 pair | | | | | | | | | |
| For the North Donal | | | | | | | | | | | | | | |

No Upcharge

Front Kick Panel Options

STANDARD Upholstered (standard)

Laminated \$478 list

Thermofoil \$265 list quantities 50 plus Thermofoil \$510 quantities 25-549 Thermofoil \$576 quantities 1-24.

Sonno Sleeper

| Produc | ct Code | Style | | Туре | | Description | | | | | Weight Cap. | | | |
|--|----------------------------|---|----------------------------|-----------------------------|--|--|--|--|------------------------------------|---|---|--|----------------------------|----------------------------|
| 570-114 | | | nno ment : 12 yds (| Sleeper each no repeats. | | Pull out fold over sleeper with center folding table no arm caps and ss table top Standard casters | | | | Overall 79.5w x 33.5/58.5d x 38.5h | | Specific Seat Width:71.5 Seat Height:17.7 Seat Depth 22.5 Sleep Depth: 49.5 Fold down table w:24" | | – 1000 lbs. |
| <u>COM</u> \$13,605 | <u>Grade A</u> \$14,385 | <u>Grade B</u> \$14,697 | <u>Grade C</u> \$15,021 | <u>Grade D</u> \$15,345 | <u>Grade E</u> \$15,657 | <u>Grade F</u> \$15,981 | <u>Grade G</u> \$16,305 | <u>Grade H</u> \$16,617 | <u>Grade I</u> \$16,941 | <u>Grade J</u> \$17,253 | <u>Grade K</u> \$17,577 | <u>Grade L</u> \$17,901 | <u>Grade M</u> \$18,213 | <u>Grade N</u> \$18,765 |
| Produc | Product Code | | Style | | Туре | | Description | | | | Dimen | nsions | | Weight Cap. |
| 570-11 | 570-114_CLS | | Sonno | | Sleeper | | Pull out fold over sleeper with center | | | Overall | | Specific | | |
| | | COM requirement : 12 yds each no repeats. | | | | folding table no arm caps and ss table top Central locking casters | | | | 81.5w x 33.5/58.5d x 38.5h | | Seat Width:71.5 Seat Height:17.7 Seat Depth 22.5 Sleep Depth: 49.5 Fold down table w:24" | | - 1000 lbs. |
| COM | <u>Grade A</u> | Grade B | <u>Grade C</u> | <u>Grade D</u> | <u>Grade E</u> | Grade F | Grade G | Grade H | <u>Grade I</u> | <u>Grade J</u> | Grade K | <u>Grade L</u> | <u>Grade M</u> | <u>Grade N</u> |
| \$15,099 | \$15,879 | \$16,191 | \$16,515 | \$16,839 | \$17,151 | \$17,475 | \$17,799 | \$18,111 | \$18,435 | \$18,747 | \$19,071 | \$19,395 | \$19,707 | \$20,259 |
| Produc | Product Code | | Style | | Type Description | | | | | Dimensions | | | | Weight Cap. |
| 570-114_SS Sonno COM requirement : 12 yds o | | | | eper ts. | Pull out fold over sleeper with center folding table SS arm caps and ss table top Standard casters | | | | Overall 79.5w x 33.5/58.5d x 38.5h | | Specific Seat Width:71.5 Seat Height:17.7 Seat Depth 22.5 Sleep Depth: 49.5 Fold down table w:24" | | – 1000 lbs. | |
| COM | <u>Grade A</u> | Grade B | <u>Grade C</u> | <u>Grade D</u> | <u>Grade E</u> | Grade F | Grade G | Grade H | <u>Grade I</u> | <u>Grade J</u> | Grade K | <u>Grade L</u> | <u>Grade M</u> | <u>Grade N</u> |
| \$14,910 | \$15,690 | \$16,002 | \$16,326 | \$16,650 | \$16,962 | \$17,286 | \$17,610 | \$17,922 | \$18,246 | \$18,558 | \$18,882 | \$19,206 | \$19,518 | \$20,070 |
| Produc | Product Code | | Style | | Туре | | Description | | | Dimensions | | | | Weight Cap. |
| 570-114_SS_CLS | | Sonno COM requirement : 12 yds each no re | | | folding table SS a | | SS arm caps ar | over sleeper with center 5 arm caps and ss table top ral locking casters | | Overall 81.5w x 33.5/58.5d x 38.5h | | Specific Seat Width:71.5 Seat Height:17.7 Seat Depth 22.5 Sleep Depth: 49.5 Fold down table w:24" | | – 1000 lbs. |
| <u>COM</u> \$16,404 | <u>Grade A</u> \$17,184 | <u>Grade B</u> \$17,496 | <u>Grade C</u> \$17,820 | <u>Grade D</u> \$18,144 | <u>Grade E</u> \$18,456 | <u>Grade F</u> \$18,780 | Grade G \$19,104 | Grade H \$19,416 | <u>Grade I</u> \$19,740 | <u>Grade J</u> \$20,052 | <u>Grade K</u> \$20,376 | Fold down Grade L \$20,700 | Grade M \$21,012 | <u>Grade N</u> \$21,564 |

Sonno Sleeper Options



Specialty Products

360 Ottoman

| Produ | ict Code | St | yle | Тур | ре | | Description | | | | Dime | nsions | | Weight Cap. |
|-----------------------|----------------------------------|---------------------------|----------------------------------|---------------------------|---------------------------|---------------------------|----------------------------------|---------------------------|---------------------------|---------------------------|---------------------------|---------------------------|---------------------------|---------------------------|
| fp | 22 | 36 | 60 | Otto | man | | an 22 diameter - | | | Ove | erall | Spe | cific | |
| | | COM require | ment : 2 yds e | ach no repea | ts. | straight or and | gled leg both sa legs) | me price - (4 | | 22d | x 18h | n | /a | — 350 lbs. |
| <u>COM</u> \$1,260 | <u>Grade A</u> \$1,390 | Grade B \$1,442 | <u>Grade C</u> \$1,496 | Grade D \$1,550 | <u>Grade E</u> \$1,602 | Grade F \$1,656 | <u>Grade G</u> \$1,710 | Grade H \$1,762 | <u>Grade I</u> \$1,816 | <u>Grade J</u> \$1,868 | <u>Grade K</u> \$1,922 | Grade L \$1,976 | <u>Grade M</u> \$2,028 | Grade N \$2,120 |
| Produ | ıct Code | St | yle | Туј | ре | | Description | | | | Dime | nsions | | Weight Cap. |
| fp | 36 | 36 | 60 | Otto | man | | an 36 diameter - | | | Ove | erall | Spe | cific | |
| | | COM require | ment : 3 yds e | ach no repea | its. | straight or and | gled leg both sa legs) | me price - (4 | | 36d | x 18h | n | /a | — 350 lbs. |
| <u>COM</u> \$1,550 | Grade A \$1,745 | Grade B \$1,823 | Grade C \$1,904 | Grade D \$1,985 | <u>Grade E</u> \$2,063 | Grade F \$2,144 | <u>Grade G</u> \$2,225 | <u>Grade H</u> \$2,303 | <u>Grade I</u> \$2,384 | Grade J \$2,462 | <u>Grade K</u> \$2,543 | <u>Grade L</u> \$2,624 | <u>Grade M</u> \$2,702 | <u>Grade N</u> \$2,840 |
| Produ | ict Code | St | yle | Туј | ре | | Description | | | | Dime | nsions | | Weight Cap. |
| fp | 944 | 36 | 60 | Otto | man | | an 44 diameter - | | | Ove | erall | Spe | cific | 750 " |
| | | COM require | ment : 4.5 yds | each no rep | eats. | straight or any | gled leg both sa legs) | me price - (5 | | 44d | x 18h | n | /a | — 350 lbs. |
| COM | Grade A | <u>Grade B</u> | Grade C | Grade D | <u>Grade E</u> | <u>Grade F</u> | <u>Grade G</u> | Grade H | <u>Grade I</u> | <u>Grade J</u> | Grade K | Grade L | Grade M | <u>Grade N</u> |
| \$1,813 | \$2,105 | \$2,222 | \$2,344 | \$2,465 | \$2,582 | \$2,704 | \$2,825 | \$2,942 | \$3,064 | \$3,181 | \$3,302 | \$3,424 | \$3,541 | \$3,748 |
| Produ | ict Code | C+ | yle | Туј | 20 | | Description | | | | Dimo | nsions | | Weight Cap. |
| | 52 | | 60 | Otto | | 360 ottoma | an 52 diameter - | with either | | 0 | erall | | cific | Weight Cap. |
| | | | ment : 5 yds e | | | straight or an | gled leg both sa legs) | me price - (5 | | | x 18h | | /a | — 350 lbs. |
| COM \$2,921 | <u>Grade A</u> \$3,246 | <u>Grade B</u> \$3,376 | <u>Grade C</u> \$3,511 | Grade D \$3,646 | <u>Grade E</u> \$3,776 | Grade F \$3,911 | <u>Grade G</u> \$4,046 | <u>Grade H</u> \$4,176 | <u>Grade I</u> \$4,311 | <u>Grade J</u> \$4,441 | <u>Grade K</u> \$4,576 | <u>Grade L</u> \$4,711 | <u>Grade M</u> \$4,841 | <u>Grade N</u> \$5,071 |

360 Ottoman Options

Leg options

straight or angled leg both same price

 ${\sf STANDARD}\,$ Powder coated base in standard IOA colors - must specify color

No Upcharge \$164

4000CPF Custom powdercoat finish upcharge per color - NET

Breeze Rocker

| Produ | uct Code | St | tyle | Ty | /pe | | Description | | | | Dime | nsions | | Weight Cap |
|------------|--------------|-----------------|----------------|-----------------|----------------|----------------|------------------|----------------|----------------|------------------|-----------------|------------------|----------------|-------------------|
| 36 | 3RK | Bre | eeze | Roo | cker | Cusat | : Rocker - Mes | h Pack | | Ov | erall | Spe | ecific | – 350 lbs. |
| 0 | | COM require | ment : 3 yds e | ach no repeat | is. | Guesi | . Rocker - Mes | III Dack | | 30w x 3 | 0d x 43h | sh: 18 | SW: 24 | – 330 lbs. |
| 2 | | | | | | | | | | | | • | | |
| <u>COM</u> | Grade A | <u>Grade B</u> | <u>Grade C</u> | <u>Grade D</u> | <u>Grade E</u> | <u>Grade F</u> | <u>Grade G</u> | <u>Grade H</u> | <u>Grade I</u> | <u>Grade J</u> | <u>Grade K</u> | <u>Grade L</u> | <u>Grade M</u> | <u>Grade N</u> |
| \$3,199 | \$3,394 | \$3,472 | \$3,553 | \$3,634 | \$3,712 | \$3,793 | \$3,874 | \$3,952 | \$4,033 | \$4,111 | \$4,192 | \$4,273 | \$4,351 | \$4,489 |
| Produ | uct Code | St | tyle | Ту | /pe | | Description | | | | Dime | nsions | | Weight Ca |
| 363 | KRK-U | Bre | eeze | Roo | cker | Guest Ro | ocker - Fully Up | holstered | | Ov | erall | Spe | ecific | – 350 lbs |
| (c) | | COM require | ment : 5 yds e | ach no repeat | is. | Guestine | rener rany op | 7101316164 | | 30w x 3 | 0d x 43h | sh: 18 | SW: 24 | 000 100 |
| < | | | | | | | | | | | | | | |
| <u>COM</u> | Grade A | <u>Grade B</u> | <u>Grade C</u> | <u>Grade D</u> | <u>Grade E</u> | <u>Grade F</u> | <u>Grade G</u> | <u>Grade H</u> | <u>Grade I</u> | <u>Grade J</u> | <u>Grade K</u> | <u>Grade L</u> | Grade M | Grade |
| \$3,615 | \$3,940 | \$4,070 | \$4,205 | \$4,340 | \$4,470 | \$4,605 | \$4,740 | \$4,870 | \$5,005 | \$5,135 | \$5,270 | \$5,405 | \$5,535 | \$5,765 |
| Produ | uct Code | St | tyle | Ту | /pe | | Description | | | | Dime | nsions | | Weight Ca |
| 3631 | RK-SS | Bre | eeze | Roo | cker | Guest Rock | er - Stainless S | iteel Frame - | | Ov | erall | Spe | ecific | – 350 lb |
| 0 | | COM require | ment : 3 yds e | ach no repeat | is. | | Mesh Back | | | 30w x 3 | 0d x 43h | sh: 18 | SW: 24 | _ 550 15 |
| < | | | | | | | | | | | | • | | |
| СОМ | Grade A | Grade B | Grade C | Grade D | Grade E | Grade F | Grade G | Grade H | <u>Grade I</u> | Grade J | <u>Grade K</u> | Grade L | Grade M | Grade |
| \$3,504 | \$3,699 | \$3,777 | \$3,858 | \$3,939 | \$4,017 | \$4,098 | \$4,179 | \$4,257 | \$4,338 | \$4,416 | \$4,497 | \$4,578 | \$4,656 | \$4,794 |
| | uct Code | St | tyle | Ту | /pe | | Description | | | | Dime | nsions | | Weight Ca |
| 363F | RK-USS | Bre | eeze | Roo | cker | Guest Ro | cker - Fully Up | | | Ov | erall | Spe | ecific | – 350 lbs |
| | | COM require | ment : 5 yds e | each no repeat | is. | | Stainless Stee | | | 30w x 3 | 0d x 43h | sh: 18 | SW: 24 | |
| < | | | | | | | | | | | | | | |
| COM | Grade A | <u>Grade B</u> | <u>Grade C</u> | <u>Grade D</u> | <u>Grade E</u> | Grade F | <u>Grade G</u> | Grade H | <u>Grade I</u> | <u>Grade J</u> | <u>Grade K</u> | <u>Grade L</u> | Grade M | <u>Grade</u> |
| \$3,781 | \$4,106 | \$4,236 | \$4,371 | \$4,506 | \$4,636 | \$4,771 | \$4,906 | \$5,036 | \$5,171 | \$5,301 | \$5,436 | \$5,571 | \$5,701 | \$5,93 |
| reeze l | Rocker C | ptions | | | | | 1 | | | | | | | |
| Arm Cap | Options | | | | | | | Powderco | oat Color | | | | | |
| TANDARD | Fully uphols | tered Arms | | | | No Upcharge | | STANDARD | Powder coated | base in standard | IOA colors - mu | st specify color | No Upcharge | Э |
| 1000-108F | Polyester Ar | m Caps in IOA s | standard Color | s - Specify Col | or | \$339 | pair | 4000CPF | Custom power | dercoat finish u | ipcharge per c | olor - NET | \$164 | 1 |

Breeze Chair

| Produ | uct Code | St | yle | Ту | pe | | Description | _ | | | Dime | nsions | | Weight Cap. |
|-----------------------|---------------------------|----------------------------------|---------------------------|---------------------------|----------------------------------|---------------------------|---------------------------|---------------------------|---------------------------|---------------------------|---------------------------|---------------------------|---------------------------|---------------------------|
| | 63CH | Bre | eeze | Ch | air | GUAS | st Chair- Mesh | Back | | Ove | erall | Spe | ecific | – 350 lbs. |
| | | COM require | ment : 4 yds e | ach no repeat | s. | oue. | st Gridii - Fresir | Buck | | 31w x 36 | 6d x 42h | sh: 18 | SW: 24 | _ 330 ibs. |
| <u>COM</u> \$2,918 | Grade A \$3,178 | <u>Grade B</u> \$3,282 | <u>Grade C</u> \$3,390 | <u>Grade D</u> \$3,498 | Grade E \$3,602 | Grade F \$3,710 | <u>Grade G</u> \$3,818 | <u>Grade H</u> \$3,922 | <u>Grade I</u> \$4,030 | <u>Grade J</u> \$4,134 | <u>Grade K</u> \$4,242 | <u>Grade L</u> \$4,350 | <u>Grade M</u> \$4,454 | <u>Grade N</u> \$4,638 |
| Produ | uct Code | St | yle | Ту | pe | | Description | | | | Dime | nsions | | Weight Cap. |
| 363 | 3CH-U | Bre | eeze | Ch | air | Cuast C | hair - Fully Upl | alatarad | | Ov | erall | Spe | ecific | – 350 lbs. |
| | | COM require | ment : 5 yds e | ach no repeat | s. | odest C | nan Tuny Opi | ioistereu | | 31w x 36 | 6d x 42h | sh: 18 | SW: 24 | |
| COM \$3,332 | Grade A \$3,657 | <u>Grade B</u> \$3,787 | <u>Grade C</u> \$3,922 | <u>Grade D</u> \$4,057 | <u>Grade E</u> \$4,187 | <u>Grade F</u> \$4,322 | <u>Grade G</u> \$4,457 | <u>Grade H</u> \$4,587 | <u>Grade I</u> \$4,722 | <u>Grade J</u> \$4,852 | <u>Grade K</u> \$4,987 | <u>Grade L</u> \$5,122 | <u>Grade M</u> \$5,252 | <u>Grade N</u> \$5,482 |
| Produ | uct Code | St | yle | Ту | pe | | Description | | | | Dime | nsions | | Weight Cap. |
| 36 | 53OT | Bre | eeze | Otto | man | | 0++ | | | Ove | erall | Spe | ecific | 750 lb |
| | | COM require | ment : 1 yds ea | ach no repeats | õ. | | Ottoman | | | 19w x 18 | 3d x 18h | N | /A | — 350 lbs. |
| <u>COM</u> | Grade A | Grade B | Grade C | Grade D | Grade E | Grade F | Grade G | Grade H | <u>Grade I</u> | Grade J | Grade K | Grade L | Grade M | <u>Grade N</u> |
| \$1,229 | \$1,294 | \$1,320 | \$1,347 | \$1,374 | \$1,400 | \$1,427 | \$1,454 | \$1,480 | \$1,507 | \$1,533 | \$1,560 | \$1,587 | \$1,613 | \$1,659 |
| | Chair Op | tions | | | | | | | | | | | | |
| Arm Cap | o Options | | | | | | | Powderco | oat Color | | | | | |

No Upcharge

\$339 pair

Back to Index

\$164

STANDARD Powder coated base in standard IOA colors - must specify color No Upcharge

4000CPF Custom powdercoat finish upcharge per color - NET

STANDARD Fully upholstered Arms

4000-108P Polyester Arm Caps in IOA standard Colors - Specify Color

Delos Bench

| Produ | ıct Code | St | yle | Ty | /pe | | Description | | | | Dime | nsions | | Weight Cap. |
|------------|----------------|----------------|----------------|----------------|----------------|----------------|-----------------|----------------|----------------|----------------|----------------|----------------|----------------|----------------|
| 271- | -48-U | De | elos | Be | nch | | 2 Seater Bench | | | Ov | erall | Spe | ecific | 350 lbs. |
| 7 | T | COM require | ment : 2 yds e | each no repeat | cs. | | 2 Seater Benci | 1 | | 48w x 2 | .4d x 18h | Cushion | width: 48 | each seat |
| COM | <u>Grade A</u> | Grade B | <u>Grade C</u> | <u>Grade D</u> | <u>Grade E</u> | <u>Grade F</u> | <u>Grade G</u> | <u>Grade H</u> | <u>Grade I</u> | <u>Grade J</u> | <u>Grade K</u> | <u>Grade L</u> | <u>Grade M</u> | <u>Grade N</u> |
| \$1,544 | \$1,674 | \$1,726 | \$1,780 | \$1,834 | \$1,886 | \$1,940 | \$1,994 | \$2,046 | \$2,100 | \$2,152 | \$2,206 | \$2,260 | \$2,312 | \$2,404 |
| Produ | ıct Code | St | yle | Ту | /pe | | Description | | | | Dime | nsions | | Weight Cap. |
| 271-4 | 8-CT-L | De | elos | Be | nch | Danah | ith Table - Lam | inata Tan | | Ov | erall | Spe | ecific | 350 lbs. |
| | | COM require | ment : 2 yds e | each no repeat | cs. | вепсп w | un Table - Lam | mate rop | | 48w x 2 | 24d x 18h | Cushion | width: 36 | each seat |
| <u>COM</u> | <u>Grade A</u> | <u>Grade B</u> | <u>Grade C</u> | <u>Grade D</u> | <u>Grade E</u> | <u>Grade F</u> | <u>Grade G</u> | <u>Grade H</u> | <u>Grade I</u> | <u>Grade J</u> | <u>Grade K</u> | <u>Grade L</u> | <u>Grade M</u> | <u>Grade N</u> |
| \$2,007 | \$2,137 | \$2,189 | \$2,243 | \$2,297 | \$2,349 | \$2,403 | \$2,457 | \$2,509 | \$2,563 | \$2,615 | \$2,669 | \$2,723 | \$2,775 | \$2,867 |

Delos Bench Options

Leg Options

STANDARD Hard maple legs in IoA standard finish - Specify Finish Color 4000CWF Custom wood finish per color - NET No Upcharge \$297

Delos Bench

| Product Co | ode | Sty | /le | Ту | ре | | Description | | | | Dime | nsions | | Weight Cap. |
|------------|---------------------------|---------------------------|---------------------------|---------------------------|---------------------------|---------------------------|---------------------------|---------------------------|---------------------------|---------------------------|---------------------------|---------------------------|---------------------------|---------------------------|
| 271-96-CT0 | C-L | Del | los | Ber | nch | Seater Be | nch with Cent | er Table - | | Ove | erall | Spe | ecific | 350 lbs. |
| | | COM requirer | nent : 4 yds e | ach no repeat | s. | | Laminate Top | | | 96w x 2 | 4d x 18h | Cushion | width: 36 | each seat |
| | Grade A \$2,863 | <u>Grade B</u> \$2,967 | <u>Grade C</u> \$3,075 | <u>Grade D</u> \$3,183 | <u>Grade E</u> \$3,287 | <u>Grade F</u> \$3,395 | <u>Grade G</u> \$3,503 | <u>Grade H</u> \$3,607 | <u>Grade I</u> \$3,715 | <u>Grade J</u> \$3,819 | <u>Grade K</u> \$3,927 | <u>Grade L</u> \$4,035 | <u>Grade M</u> \$4,139 | <u>Grade N</u> \$4,323 |
| \$2,603 | \$2,863 | \$2,967 | \$5,075 | \$3,183 | \$5,287 | \$3,395 | \$3,503 | \$3,607 | \$5,715 | \$3,819 | \$5,927 | \$4,035 | \$4,159 | \$4,525 |

Delos Bench Options

Leg Options

STANDARD Hard maple legs in IoA standard finish - Specify Finish Color 4000CWF Custom wood finish per color - NET

No Upcharge

\$315

FunForms Special

| Produ | ıct Code | St | yle | Ту | /pe | | Description | | | | Dime | nsions | | Weight Cap. |
|-----------------------|--|---|---|---------------------------|---------------------------|---------------------------|---------------------------|---------------------------|----------------------------------|---------------------------|---------------------------|---------------------------|---------------------------|---------------------------|
| FF | P-01 | FunF | orms | Spe | ecial | F | Cl-+ Ch | | | Ove | erall | | | 750 ll |
| | | COM require | ment : 3 yds e | ach no repeat | S. | F | oam Splat Sha | pe | | 13.5h x 46. | 5w x 39.5d | | | - 350 lbs. |
| <u>COM</u> \$1,485 | <u>Grade A</u> \$1,680 | <u>Grade B</u> \$1,758 | <u>Grade C</u> \$1,839 | <u>Grade D</u> \$1,920 | <u>Grade E</u> \$1,998 | <u>Grade F</u> \$2,079 | <u>Grade G</u> \$2,160 | <u>Grade H</u> \$2,238 | <u>Grade I</u> \$2,319 | <u>Grade J</u> \$2,397 | <u>Grade K</u> \$2,478 | <u>Grade L</u> \$2,559 | <u>Grade M</u> \$2,637 | <u>Grade N</u> \$2,775 |
| | | | | | | \$2,079 | | ΦΖ,Ζ30 | \$2,519 | Φ2,397 | | | \$2,037 | |
| | oct Code 0-02 | | yle orms | | rpe ecial | | Description | | | | | nsions | | Weight Cap. |
| ГР | ·-UZ | | | | | F | oam Drip Shap | pe | | | erall | 1 | | 3 50 lbs. |
| | | COM require | ment . 2 yas e | ach no repeat | .5. | | | | | 15.511 X 11 | 6w x 29d | l | | |
| <u>COM</u> \$1,024 | <u>Grade A</u> \$1,154 | <u>Grade B</u> \$1,206 | <u>Grade C</u> \$1,260 | <u>Grade D</u> \$1,314 | <u>Grade E</u> \$1,366 | <u>Grade F</u> \$1,420 | <u>Grade G</u> \$1,474 | <u>Grade H</u> \$1,526 | <u>Grade I</u> \$1,580 | <u>Grade J</u> \$1,632 | <u>Grade K</u> \$1,686 | <u>Grade L</u> \$1,740 | <u>Grade M</u> \$1,792 | <u>Grade N</u> \$1,884 |
| Produ | ıct Code | St | yle | Ту | /pe | | Description | | | | Dime | nsions | | Weight Cap. |
| FP | -04 | FunF | orms | Spe | ecial | | DI 61 | | | Ove | erall | | | 750 !! |
| | | COM require | ment : 3 yds e | ach no repeat | S. | r | oam Plop Shap | be | | 13.5h x 19 | w x 39.5d | | | - 350 lbs. |
| COM \$1,146 | Grade A \$1,341 | Grade B \$1,419 | <u>Grade C</u> \$1,500 | Grade D \$1,581 | Grade E \$1,659 | Grade F \$1,740 | Grade G \$1,821 | <u>Grade H</u> \$1,899 | <u>Grade I</u> \$1,980 | <u>Grade J</u> \$2,058 | Grade K \$2,139 | <u>Grade L</u> \$2,220 | <u>Grade M</u> \$2,298 | <u>Grade N</u> \$2,436 |
| iunForr | Design pal * Draw a s * Specify a * Send us | rameters for hape with a na height within the drawing in paper, cad, sl | designing y naximum ove n 10"-36" n any format | erall size of 4 | | | | Other STANDARD | CTB 117-2013 | oer seat | | | No Upcharge | ē. |

FunForms Special

| Product Co | ode | Sty | /le | Ту | ре | | Description | | | | Dime | nsions | | Weight Cap. |
|------------|----------|---------------------------|---------------------------|---------------------------|---------------------------|---|---------------------------|---------------------------|---------------------------|---------------------------|---------------------------|---------------------------|---------------------------|---------------------------|
| FP-05 | | FunF | orms | Spe | cial | Γο. | m Triangle Ch | 200 | | Ove | erall | | | ZEO Iba |
| | | COM requirer | nent : 2 yds e | ach no repeat | 5. | Foam Triangle Shape 13.5h x 22w x 26.25d | | | | | — 350 lbs. | | | |
| | <u> </u> | <u>Grade B</u> \$1,329 | <u>Grade C</u> \$1,383 | <u>Grade D</u> \$1,437 | <u>Grade E</u> \$1,489 | <u>Grade F</u> \$1,543 | <u>Grade G</u> \$1,597 | <u>Grade H</u> \$1,649 | <u>Grade I</u> \$1,703 | <u>Grade J</u> \$1,755 | <u>Grade K</u> \$1,809 | <u>Grade L</u> \$1,863 | <u>Grade M</u> \$1,915 | <u>Grade N</u> \$2,007 |

FunForms Special Options

Design parameters for designing your own piece:

- * Draw a shape with a maximum overall size of 48" x 48"
- * Specify a height within 10"-36"
- * Send us the drawing in any format (sketch on paper, cad, sketch-up etc...)

Other

STANDARD CTB 117-2013 per seat

No Upcharge



Tables and Case Goods

Cama Tables

| Product Code | Style | Type | | Description | Dimensions | Weight Cap. |
|------------------------|-----------------------------------|--------|--------------|-----------------------------------|--------------------------------|-------------|
| 11O-T | Cama | Tables | Side Task Ta | able Thermofoil Top No Wheels | Overall 18w x 26d x 29h | N/A |
| | List Price \$1,651 | | | | | |
| 110T-C-T | Cama List Price \$1,997 | Tables | Side Task Ta | ble Thermofoil Top with Wheels | Overall 18w x 26d x 29h | N/A |
| Cama Table Optio | | | | | | |
| STANDARD Powder coated | | | No Upcharge | 4110TRW Rear Wheels | | \$315 |
| | rcoat finish upcharge per color - | NET | \$164 | 4110SST CusSolid Surface Top | | \$676 |

Cantilever Table

| | Style | Type | | Description | Dimensions | Weight Cap. |
|-----------------------------|---------------------------------|-------|-------------|----------------------------------|--|-------------|
| 501 | Cantilever | Table | Small Canti | lever Table - Solid Surface top, | Overall | N/A |
| | | | | color Arctic White | 12w x 14d x 22h | N/A |
| | List Price | | | | | |
| 1 | \$1,046 | | | | | |
| | | | | | | |
| | | | | | | |
| Product Code | Style | Туре | | Description | Dimensions | Weight Cap. |
| 501 | Cantilever | Table | Small Can | tileverTable - Thermofoil Top, | Overall | N/A |
| | | | | color Arctic White | 12w x 14d x 22h | IN/A |
| | List Price | | | | | |
| | \$955 | | | | | |
| | | | | | | |
| | | | | | | |
| Product Code | Style | Туре | | Description | Dimensions | Weight Cap. |
| 501 | Cantilever | Table | Small (| Cantilever Table - Wilsonart | Overall | N/A |
| Sec. 1 | | | Lam | inate, color Artric White | 12w x 14d x 22h | IN/ A |
| | List Price | | | | | |
| | \$948 | | | | | |
| | | | | | | |
| | | | | | | |
| Cantilever Table Op | tions | | | | | |
| Table Top Options | | | | Base Options - must specify | | |
| | laminate upcharge per color - | NET | \$324 | , | standard IOA colors - must specify color | No Upcharge |
| 4000CTC Custom Thermofo | | | \$297 | 4000CPF Custom powdercoat fir | | \$164 |
| | Surface upcharge per color - Ni | ΞT | \$637 | UPCHARGE Stainless Steel | aponal go por color | \$234 |
| .555555 54556111 25 50114 5 | saacc apenarge per color Tit | | | 1 3. 3. 7 (KOZ Granness Steel | | |

Style

Туре

Cantilever Table

Product Code

| 500 | Cantilever | Table | Large Cantilever Table - Solid Surface top, color Arctic White | Overall 13.5w x 15.5d x 23.5h | N/A |
|--------------|-----------------------|-------|---|----------------------------------|-------------|
| U | List Price \$1,046 | | | | |
| Product Code | Style | Туре | Description | Dimensions | Weight Cap. |
| 500 | Cantilever | Table | Large Cantilever Table - Thermofoil top, | Overall | N1/A |
| | | | color Arctic White | 13.5w x 15.5d x 23.5h | N/A |
| | List Price | | | | |
| | \$955 | | | | |

Description

Table Top Options Options

| · · · | | | |
|--|-------|---|-------------|
| Table Top Options | | Base Options - must specify | |
| 4000CLC Custom Wilsonart laminate upcharge per color - NET | \$324 | STANDARD Powder coated base in standard IOA colors - must specify color | No Upcharge |
| 4000CTC Custom Thermofoil upcharge per color - NET | \$297 | 4000CPF Custom powdercoat finish upcharge per color - NET | \$164 |
| 4000CSC Custom LG Solid Surface upcharge per color - NET | \$637 | UPCHARGE Stainless Steel | \$234 |

Back to Index

Weight Cap.

Dimensions

Contact Customer Service

Contact Customer Service

Contact Customer Service

Catesby Table

| Product Code | Style | Туре | Description | Dimensions | Weight Cap. |
|--------------|----------------|-------------|------------------------------------|------------------|-------------|
| 336T18SQ-W | Catesby | Table | 18 Square Table - Top in Wilsonart | Overall | N/A |
| | | | Laminate | 18w x 18d x 17 h | N/A |
| | List Price | | | | |
| n #1 | Contact Custor | mer Service | | | |

| Product Code | Style | Type | Description | Dimensions | Weight Cap. |
|--------------|------------------|---------|------------------------------------|------------------|-------------|
| 336T20SQ-W | Catesby | Table | 20 Square Table - Top in Wilsonart | Overall | N/A |
| | | | Laminate | 20w x 20d x 17 h | TV/A |
| | List Price | | | | |
| | Contact Customer | Sorvico | | | |

| Product Code | Style | Type | Description | Dimensions | Weight Cap. |
|--------------|------------|-------|------------------------------------|------------------|-------------|
| 336T23SQ-W | Catesby | Table | 23 Square Table - Top in Wilsonart | Overall | N/A |
| | | | Laminate | 23w x 23d x 17 h | N/A |
| | List Price | | | | |

| Catesby Table Options | | | |
|--|-------------|--|-----------|
| Boot Options | | Top Options | |
| STANDARD Powdercoat in IOA standsard colors - must specify | No Upcharge | LAMINATE STANDARD: Fusion Maple or Neutral Glace | No Charge |
| 4000CPF Custom powdercoat finish upcharge per color - NET | \$164 | 4000CLC Custom Wilsonart laminate upcharge per color - NET | \$324 |
| Leg Options | | | |
| STANDARD Hard maple legs in IoA standard finish - Specify Finish Color | No Upcharge | | |
| 4000CWF Custom wood finish per color - NET | \$297 | 1 | |

Contact Customer Service

Contact Customer Service

Catesby Table

| Product Code | Style | Type | Description | Dimensions | Weight Cap. |
|--------------|------------|-------|------------------------------------|------------------|-------------|
| 336T30SQ-W | Catesby | Table | 30 Square Table - Top in Wilsonart | Overall | N/A |
| | | | Laminate | 30w x 30d x 17 h | N/A |
| | List Price | | | | |

| Product Code | Style | Туре | Description | Dimensions | Weight Cap. |
|--------------|------------|-------|-------------------------------------|------------------|-------------|
| 336T18SQ-SS | Catesby | Table | 18 Square Table - Solid Surface Top | Overall | N/A |
| | | | (Arctic White) | 18w x 18d x 17 h | N/A |
| | List Price | | | | |

| Product Code | Style | Type | Description | Dimensions | Weight Cap. |
|--------------|---------|-------|-------------------------------------|------------------|-------------|
| 336T20SQ-SS | Catesby | Table | 20 Square Table - Solid Surface Top | Overall | N/A |
| | | | (Arctic White) | 20w x 20d x 17 h | 14/4 |

| | | (Arctic white) | 20w x 20d x 17 h |
|---------|--------------------------|----------------|------------------|
| | List Price | | |
| n H - N | Contact Customer Service | | |
| | | | |
| | | | |

| Catesby Table Options | | | | |
|--|-------------|--|-----------|--|
| Boot Options | | Top Options | | |
| STANDARD Powdercoat in IOA standsard colors - must specify | No Upcharge | LAMINATE STANDARD: Fusion Maple or Neutral Glace | No Charge | |
| 4000CPF Custom powdercoat finish upcharge per color - NET | \$164 | 4000CLC Custom Wilsonart laminate upcharge per color - NET | \$324 | |
| Leg Options | | | | |
| STANDARD Hard maple legs in IoA standard finish - Specify Finish Color | No Upcharge | | | |
| 4000CWF Custom wood finish per color - NET | \$297 | | | |

Contact Customer Service

Contact Customer Service

Catesby Table

| Product Code | Style | Туре | Description | Dimensions | Weight Cap. |
|--------------|------------|-------|-------------------------------------|------------------|-------------|
| 336T23SQ-SS | Catesby | Table | 23 Square Table - Solid Surface Top | Overall | NI/A |
| | | | (Arctic White) | 23w x 23d x 17 h | N/A |
| 4 1 + 1 | List Price | | | | |

| Product Code | Style | Type | Description | Dimensions | Weight Cap. |
|--------------|------------|-------|---|--------------------------|-------------|
| 336T30SQ-SS | Catesby | Table | 30 Square Table - Solid Surface Top (Arctic White) | Overall 30w x 30d x 17 h | N/A |
| | List Price | | (waste white) | 30W X 30d X 17 H | |

STANDARD Options **Boot Options Top Options** STANDARD Powdercoat in IOA standsard colors - must specify No Upcharge LAMINATE STANDARD: Fusion Maple or Neutral Glace No Charge \$164 \$324 4000CPF Custom powdercoat finish upcharge per color - NET 4000CLC Custom Wilsonart laminate upcharge per color - NET Leg Options STANDARD Hard maple legs in IoA standard finish - Specify Finish Color No Upcharge \$297 4000CWF Custom wood finish per color - NET

Catesby Table

| Product Code | Style | Туре | Description | Dimensions | Weight Cap. |
|--------------|------------|-------|---|------------------|-------------|
| 336T2330-SS | Catesby | Table | 23 x 30 Rectangle Table - Solid Surface | Overall | NI/A |
| | U II | | Top (Arctic White) | 23d x 30w x 17 h | N/A |
| A | List Price | | | | |

| Product Code | Style | Туре | Description | Dimensions | Weight Cap. |
|--------------|---------|--------------------|----------------------------------|------------|-------------|
| 336T2330-W | Catesby | Table | 23 x 30 Rectangle Table - Top in | Overall | N1/A |
| | | Wilsonart Laminate | 23d x 30w x 17 h | N/A | |

List Price
Contact Customer Service

Contact Customer Service

| STANDARD Options | | | |
|--|-------------|--|-----------|
| Boot Options | | Top Options | |
| STANDARD Powdercoat in IOA standsard colors - must specify | No Upcharge | LAMINATE STANDARD: Fusion Maple or Neutral Glace | No Charge |
| 4000CPF Custom powdercoat finish upcharge per color - NET | \$164 | 4000CLC Custom Wilsonart laminate upcharge per color - NET | \$324 |
| Leg Options | | | |
| STANDARD Hard maple legs in IoA standard finish - Specify Finish Color | No Upcharge | | |
| 4000CWF Custom wood finish per color - NET | \$297 | 1 | |
| | | | |

Delos Table

Product CodeStyleTypeDescriptionDimensionsWeight Cap.271-2448-LDelosTable48 Rectancle Table - Laminate TopOverallN/A48w x 24d x 15.5h



List Price \$1,497

| Product Code | Style | Type | Description | Dimensions | Weight Cap. |
|--------------|-------|-------|--|---------------------------|-------------|
| 271-2448-SS | Delos | Table | 48 Rectancle Table - Solid Surface Top | Overall 48w x 24d x 15.5h | N/A |



List Price \$3,106

Delos Table Options

| Powdercoat Options | |
|---|-------------|
| STANDARD Powder coated base in IOA standard colors | No Upcharge |
| 4000CPF Custom powdercoat finish upcharge per color - NET | \$164 |
| Leg Options | |
| STANDARD Wood finish: Standard in one of 8 wood finishes | No Charge |
| 4000CWF Custom wood finish per color - NET | \$297 |

Table Top Options

LAMINATE STANDARD: standard IOA laminates

4000CLC Custom Wilsonart laminate upcharge per color - NET

\$324

SOLID SURFACE STANDARD: Arctic White Contact Customer Service

4000CSC Custom LG Solid Surface upcharge per color - NET

\$637

Delos Table

Product CodeStyleTypeDescriptionDimensionsWeight Cap.270-S24-LDelosTable24 Square Table - Laminate TopOverall
24 square x 20h



List Price

Back to Index

| Product Code | Style | Type | Description | Dimensions | Weight Cap. |
|--------------|-------|-------|-------------------------------------|-------------------------|-------------|
| 270-S24-SS | Delos | Table | 24 Square Table - Solid Surface Top | Overall 24 square x 20h | N/A |



List Price \$2,084

Delos Table Options

| Powdercoat Options | | Table Top Options | | |
|---|-------------|---|----------------|--------------|
| STANDARD Powder coated base in IOA standard colors | No Upcharge | LAMINATE STANDARD: standard IOA laminates | | No Charge |
| 4000CPF Custom powdercoat finish upcharge per color - NET | \$164 | 4000CLC Custom Wilsonart laminate upcharge pe | er color - NET | \$324 |
| Leg Options | | SOLID SURFACE STANDARD: Arctic White | Contact Cust | omer Service |
| STANDARD Wood finish: Standard in one of 8 wood finishes | No Charge | 4000CSC Custom LG Solid Surface upcharge per | color - NET | \$637 |
| 4000CWF Custom wood finish per color - NET | \$297 | | | |

Delos Table

Product CodeStyleTypeDescriptionDimensionsWeight Cap.270-R26-LDelosTableOverallN/A26 Round Table - Laminate Top26 round x 20h



List Price \$1,125

| Product Code | Style | Туре | Description | Dimensions | Weight Cap. |
|--------------|-------|-------|------------------------------------|------------------------|-------------|
| 270-R26-SS | Delos | Table | 26 Round Table - Solid Surface Top | Overall 26 round x 20h | N/A |



List Price \$2.084

Delos Table Options

| Powdercoat Options | |
|---|-------------|
| STANDARD Powder coated base in IOA standard colors | No Upcharge |
| 4000CPF Custom powdercoat finish upcharge per color - NET | \$164 |
| Leg Options | |
| STANDARD Wood finish: Standard in one of 8 wood finishes | No Charge |
| 4000CWF Custom wood finish per color - NET | \$297 |

Table Top Options

LAMINATE STANDARD: standard IOA laminates

4000CLC Custom Wilsonart laminate upcharge per color - NET

SOLID SURFACE STANDARD: Arctic White

Contact Customer Service

4000CSC Custom LG Solid Surface upcharge per color - NET

\$637

Delos Table

| Product Code | Style | Туре | Description | Dimensions | Weight Cap. |
|--------------|-------|-------|--------------------------------|----------------------------|-------------|
| 270-S36-L | Delos | Table | 36 Square Table - Laminate Top | Overall 36 square x 15 5h | N/A |



List Price \$1,606

| Product Code | Style | Туре | Description | Dimensions | Weight Cap. |
|--------------|-------|-------|-------------------------------------|-------------------|-------------|
| 270-S36-SS | Delos | Table | 36 Square Table - Solid Surface Top | Overall | N/A |
| | | | 30 Square Table Solid Surface Top | 36 square x 15.5h | IN/ A |



List Price \$2,925

Delos Table Options

| Powdercoat Options | |
|---|-------------|
| STANDARD Powder coated base in IOA standard colors | No Upcharge |
| 4000CPE Custom powdercoat finish uncharge per color - NET | \$164 |

Leg Options STANDARD Wood finish: Standard in one of 8 wood finishes No Charge \$297 4000CWF Custom wood finish per color - NET

Table Top Options

| L | AMINATE STANDARD: standard IOA laminates | | No Charge |
|---|--|---------------|-------------|
| | 4000CLC Custom Wilsonart laminate upcharge per c | olor - NET | \$324 |
| Ş | SOLID SURFACE STANDARD: Arctic White | Contact Custo | mer Service |
| | 4000CSC Custom LG Solid Surface upcharge per col | or - NET | \$637 |
| | | | |

Delos Table

| Product Code | Style | Type | Description | Dimensions | Weight Cap. |
|--------------|-------|-------|-------------------------------|------------------|-------------|
| 270-R44-L | Delos | Table | 44 Round Table - Laminate Top | Overall | N/A |
| | | | · | 44 round x 15.5h | |



List Price \$2,245

| Product Code | Style | Туре | Description | Dimensions | Weight Cap. |
|--------------|-------|-------|------------------------------------|------------------|-------------|
| 270-R44-SS | Delos | Table | 44 Round Table - Solid Surface Top | Overall | N/A |
| | | | | 44 round x 15.5h | ., |



List Price \$4,448

HeySH

Delos Table Options

4000CWF Custom wood finish per color - NET

| Powdercoat Options | |
|---|-------------|
| STANDARD Powder coated base in IOA standard colors | No Upcharge |
| 4000CPF Custom powdercoat finish upcharge per color - NET | \$164 |
| Leg Options | |
| STANDARD Wood finish: Standard in one of 8 wood finishes | No Charge |
| 1000CWE Custom wood finish per color - NET | \$297 |

Table Top Options

LAMINATE STANDARD: standard IOA laminates No Charge \$324 4000CLC Custom Wilsonart laminate upcharge per color - NET Contact Customer Service SOLID SURFACE STANDARD: Arctic White \$637 4000CSC Custom LG Solid Surface upcharge per color - NET

Joey Tables

| Product Code | Style | Т | уре | | Description | | | | Dime | nsions | | Weight Cap. |
|---|---|---|----------------|----------------|------------------|--------------|-----------------|----------------|-------------|----------------|------------------|-------------|
| J200-BSC | Joey | Та | bles | 2 Drawer Be | edside Table - L | aminate Top | | | erall | | | N/A |
| | List | Price | | | | | | 34 h x 20 | 0 d x 21 w | | | |
| | Conta | ct Customer Service | | | | | | | | | | |
| Product Code | Style | Т | уре | | Description | | | | Dime | nsions | | Weight Cap |
| J200-BSC-D | Joey | Ta | bles | 1-Drawer | & 1-Door Bedsi | de Table - | | Ov | erall | | | NI/A |
| | | | | | Laminate Top | | | 34 h x 20 | O d x 21 w | | | N/A |
| 0 | List | Price | | | | | | | | | | |
| | Conta | ct Customer Service | | | | | | | | | | |
| | 001110 | 30 040000000000000000000000000000000000 | | | | | | | | | | |
| , [] | | | | | | | | | | | | |
| Product Code | Style | Т | уре | | Description | | | | Dime | nsions | | Weight Cap |
| J200-STL | Joey | St | cool | | Stool | | | Ov | erall | Spe | cific | - N/A |
| | COM requirement : | l yds each no repeat | s. | | 31001 | | | 18 h x 17 | w x 14.5 d | N | /A | - N/A |
| COM Grade | A <u>Grade B</u> <u>Gra</u> | de C Grade D | <u>Grade E</u> | <u>Grade F</u> | Grade G | Grade H | <u>Grade I</u> | <u>Grade J</u> | Grade K | <u>Grade L</u> | Grade M | Grade N |
| \$752 \$817 | \$843 \$8 | \$70 \$897 | \$923 | \$950 | \$977 | \$1,003 | \$1,030 | \$1,056 | \$1,083 | \$1,110 | \$1,136 | \$1,182 |
| ey Tables Op | tions | | | | | | | | | | | |
| - | | | | | Powderco | at Options | | | | | | |
| able Top Options | | | | \$196 | STANDARD | Powder coate | d base in IOA | standard color | 'S | | No Upcharge | |
| | olding shelf in Wilsonart la | aminate | | | | | | | | | \$164 | |
| | | | wers \$252) | \$126 | 4000CPF | Custom powd | ercoat finish u | pcharge per c | olor - NE I | | \$104 | |
| 4000SCH Fixed or fo | olding shelf in Wilsonart la er per drawer (per drawe | | wers \$252) | | 4000CPF | Custom powd | ercoat finish u | pcharge per c | olor - NE I | | \$104 | |
| 4000SCH Fixed or fo 4000LNR Drawer lin | olding shelf in Wilsonart la er per drawer (per drawe astic laminate color | | wers \$252) | \$126 | 4000CPF | Custom powd | ercoat finish u | pcharge per c | olor - NE I | | ψ10 4 | |
| 4000SCH Fixed or fo 4000LNR Drawer lin 4000PLC Custom p | olding shelf in Wilsonart k er per drawer (per drawe astic laminate color large drawer | | wers \$252) | \$126 \$298 | 4000CPF | Custom powd | ercoat finish u | pcharge per c | olor - NE I | | Ф104 | |

Leo Tables

| Product Code | Style | Type | Description | Dimensio | ns | Weight Cap. |
|--------------|---------|--------|------------------------------|--------------------|----------|-------------|
| 276-CT | Leo | Lounge | Coffee Table - Solid Surface | Overall | Specific | 550 lbs. |
| | List | | Powdercoated steel base | 15 h x 44 w x 22 d | n/a | 330 lbs. |
| | \$3,253 | | | | | |

| Product Code | Style | Type | Description | Dimension | s | Weight Cap. |
|--------------|---------|--------|---------------------------|--------------------|----------|-------------|
| 276-CT | Leo | Lounge | Coffee Table - Thermofoil | Overall | Specific | 550 lbs. |
| | | | Powdercoated steel base | 15 h x 44 w x 22 d | n/a | 330 lbs. |
| | List | | | | | |
| U | \$2,402 | | | | | |

| Product Code | Style | Type | Description | Dimensio | ns | Weight Cap. |
|--------------|---------|--------|---------------------------|--------------------|----------|-------------|
| 276-ET | Leo | Lounge | End Table - Solid Surface | Overall | Specific | 550 lbs. |
| | | | Powdercoated steel base | 18 h x 22 w x 22 d | n/a | 330 lbs. |
| | List | | | | | |
| | \$1,662 | | | | | |

| Product Code | Style | Type | Description | Dimensio | ons | Weight Cap. |
|--------------|---------|--------|-------------------------|--------------------|----------|-------------|
| 276-ET | Leo | Lounge | End Table - Thermofoil | Overall | Specific | 550 lbs. |
| | | | Powdercoated steel base | 18 h x 22 w x 22 d | n/a | 330 103. |
| | List | | | | | |
| | \$1,204 | | | | | |

Options

Base Options

STANDARD Heavy gauge steel frame - Silver Metallic

4000CPF Custom powdercoat finish upcharge per color - NET

No Upcharge \$164

Prato Table

Product CodeStyleTypeDescriptionDimensionsWeight Cap.730-R36PratoTableSolid Stainless Inlay Table 36 DiameterOverallN/A



List Price \$5,813

| Product Code | Style | Type | Description | Dimensions | Weight Cap. |
|--------------|-------|-------|---|--------------|-------------|
| 730-R30 | Prato | Table | Solid Stainless Inlay Table 30 Diameter | Overall | NI/A |
| | | | Solid Stairliess Irliay Table 30 Diameter | 30 dia x 16h | IV/A |



List Price \$5,535

| Product Code | Style | Type | Description | Dimensions | Weight Cap. |
|--------------|-------|-------|---|--------------|-------------|
| 730-R18 | Prato | Table | Solid Stainless Inlay Table 18 Diameter | Overall | N/A |
| | | | condictal most may rable to blameter | 18 dia x 18h | , |



List Price \$2,830

Prato Table Options

Base Options

STANDARD Powder coated base in standard colors: Black, White, Silver Metallic, and Special Gray.

4000CPF Custom powder coated finish upcharge per color - NET

No Upcharge \$164

Table top Options

Contact Customer Service Back to Index

Prato Table

Product CodeStyleTypeDescriptionDimensionsWeight Cap.730-T2436PratoTableSolid Stainless Inlay Table 24 X 36OverallN/A



List Price \$6,191

| Product Code | Style | Туре | Description | Dimensions | Weight Cap. |
|--------------|-------|-------|-------------------------------------|-----------------|-------------|
| 730-T2828 | Prato | Table | Solid Stainless Inlay Table 28 X 28 | Overall | NI/A |
| | | | Solid Stainless Inlay Table 28 X 28 | 28w x 28d x 16h | N/A |



List Price \$5,991

| Product Code | Style | Туре | Description | Dimensions | Weight Cap. |
|--------------|-------|-------|---|-----------------|-------------|
| 730-T18 | Prato | Table | Solid Stainless Inlay Table 18 Square | Overall | N/A |
| | | | Solid Stairliess Irliay Table to Square | 18w x 18d x 18h | |



List Price \$2,759

Prato Table Options

Base Options

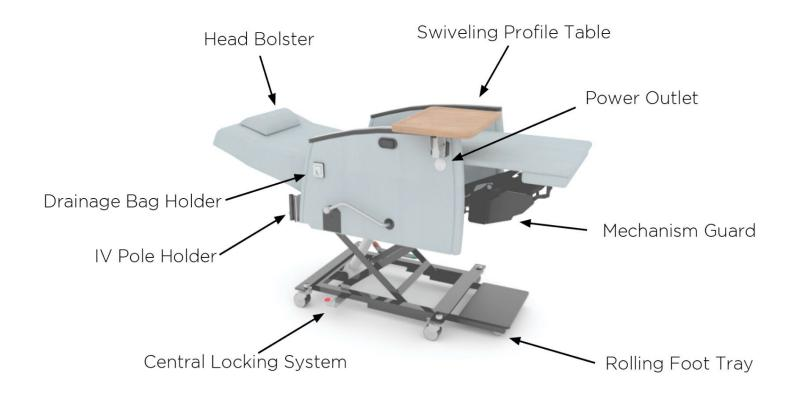
STANDARD Powder coated base in standard colors: Black, White, Silver Metallic, and Special Gray.

4000CPF Custom powder coated finish upcharge per color - NET

No Upcharge \$164

Table top Options

Contact Customer Service Back to Index



Options & Accessories

Standard Accessories

| standard Accessories | | |
|---|-------|--|
| 4000DBH Drainage bag hook-up - set of two | \$174 | Unspecified |
| 4000RHH Restraint hook-up - set of two | \$174 | Unspecified |
| 4000CRH Custom restraint hook-up | \$283 | Unspecified |
| 4000XTH Oxygen tank holder | \$172 | Unspecified |
| 4009BPB Tubular steel push bar - old style w/soft grip (09M) | \$227 | Unspecified |
| 4000PBR Tubular steel push bar - NO SOFT GRIP | \$198 | Unspecified |
| 4000PBS Soft grip push bar | \$171 | Unspecified |
| 4000PBT Orthopedic push bar | \$529 | Unspecified |
| 4000TPB Custom trendelenburg support steel push bar | \$327 | Unspecified |
| 4000PBC Push bar cover | \$79 | Unspecified |
| 4000PBS-2V Soft grip push bar - 2 vertical push bars per unit | \$501 | Unspecified |
| 4000IVP IV Pole & holder | \$390 | Unspecified |
| 4000IVH IV Pole holder only | \$94 | Unspecified |
| 4000PHK Purse hook | \$31 | Unspecified |
| 4000RMP Remote pouch | \$76 | Unspecified |
| 4000RCS Remote control straps - one each side of back | \$101 | Unspecified |
| 4000RMH TV remote holder - black plastic | \$44 | Unspecified |
| 4000AHB Adjustable head bolster | \$123 | Unspecified |
| 4000PRD Paper roll dispenser - attached to back of chair | \$302 | Unspecified |
| 4000ISP Custom inside fingerpull | \$210 | Unspecified |
| 4000FRG Footrest guards - black plastic | \$152 | Unspecified |
| 4009VPB Double - vertical - lateral push bar | \$453 | (09m) |
| 4000TAG Embroidered Tag - Standard size 2"x 6" Set up \$715 and then \$96 each | \$0 | Price drops with quantity |
| 4000XMB Seat moisture barrier | \$69 | small chair |
| 4000XMB1 Seat moisture barrier | \$117 | recliner |
| 4000XMBX Seat & back mositure barrier | \$138 | sofa |
| 4000FPX Fall Prevention System - Tip Resistant with non-breaking footrest up to 300 lbs | \$899 | 15, 15-650, 15-750, 51, 51m, 51Hl 51swb, 52, 52m, 52HL, 52swb, 25M |
| Moxy Back | | |
| 4000BK Moxy Back - only available on 51,52,and 53 models | | 51, 52, 53 |
| 4000BM Moxy Bumpers - only available on 51,52,and 53 models | \$769 | 51, 52, 53 |
| Glider Lock-Out | | |
| 4053GLO Glider lock-out (stops glider motion) | | 53 mech |
| 4060GLO Glider lock-out (stops glider motion) | | 60 mech |
| 4063GLO Glider lock-out (stops glider motion) | | 63 mech |
| 4061CLO Custom lock-out for the 336-61 | | 61 mech |
| | | Back to Inde |
| | | |

| Rolling | g Foot | Tray |
|---------|--------|------|
|---------|--------|------|

| 4000RFT Rolling foot tray | \$403 | Unspecified |
|--|-------|-------------|
| 4052RFT5 Rolling foot tray - used with 5" casters | \$646 | Unspecified |
| 4000RFT-HL Rolling foot tray - hydraulic lift recliners | \$656 | Unspecified |
| | | |
| Casters | | |
| 4000CST20 Caster base: two swivel-locking rear casters, two fixed front casters | \$363 | Unspecified |
| 4000CST30 Caster base: two swivel-locking rear casters, two fixed front casters | \$364 | Unspecified |
| 4000CST30-4 Caster base: four swivel-locking rear casters | \$398 | Unspecified |
| 4000CST35 Caster base: two swivel-locking rear casters, two fixed front casters | \$346 | Unspecified |
| 4000CST35-4 Caster base: four swivel-locking rear casters | \$364 | Unspecified |
| 4000CST60 Caster base: two swivel-locking rear casters, two fixed front casters | \$326 | Unspecified |
| | | |
| | | |
| Folding Tablets - Folding tablet that does not swivel and is not removable | | |
| 4000FST Folding side tablet - 10x13 thermofoil top | \$399 | Unspecified |
| 4000FSTX Folding side tablet - 10x17 thermofoil top - Must specify finish | \$433 | Unspecified |
| 4000FST-SS Folding side tablet - 10x13 LG solid surface top - Artic White | \$581 | Unspecified |
| | | |
| Swiveling Tablets - Folding swivel tablet that is not removable | | |
| 4000SPT2 BKH swivel profile tablet 14x19 thermofoil top - Must specify finish | \$620 | Unspecified |
| 4000SPT2X BKH swivel profile tablet -15 x 21.5 thermofoil top - Must specify finish | \$684 | Unspecified |
| 4000SPT2-LIP BKH swivel profile tablet -14 x 19 thermofoil top W/LIP - Must specify finish | \$643 | Unspecified |
| | | |
| Swiveling Tablets - Removable tablet that does not fold | | |
| 4000SWT Swiveling side tablet - 10x13 thermofoil top - Must specify finish | \$280 | Unspecified |
| 4000SWTX Swiveling side tablet - 10x17 thermofoil top - Must specify finish | \$299 | Unspecified |
| | | |

| Tablet Cup | Hold | ler - | Can I | be ad | ded to | the | tablets | above |
|------------|------|-------|-------|-------|--------|-----|---------|-------|
|------------|------|-------|-------|-------|--------|-----|---------|-------|

| let Cup noider - Can be added to the tablets above | | |
|---|---------|-------------|
| 4000CUP side tablet - cup holder only | \$112 | Unspecified |
| | \$0 | |
| otron Arm and Electronics | \$0 | |
| 4000ETV Ergotron TV arm - no wiring (will need VESA pattern from TV) | \$769 | Unspecified |
| 4000CC12 12' Coaxial cable | \$137 | Unspecified |
| 4000ETV-W Ergotron arm wiring | \$91 | Unspecified |
| 4000ETVX Extended Ergotron TV arm - no wiring (will need VESA pattern from TV) | \$1,027 | Unspecified |
| 4000EAT Ergotron arms track (per arm) | \$303 | Unspecified |
| 4000IPC IPAD cradle (Must also specify Ergotron TV arm to mount IPAD cradle to) | \$619 | Unspecified |
| 4000TVE 12V DVD extension | \$121 | Unspecified |
| 4000BBU Battery back up for motorized product (for emergency situations only) | \$244 | Unspecified |
| 4000ESW Emergency Switch on rear side of back | \$84 | Unspecified |
| 4000EXB Extra vertical control button for assist to stand on 628-09M-750 | \$274 | Unspecified |
| 4000XPC15 15' Power cord | \$95 | Unspecified |
| 4000FCW Foot control switch - 1 button - controls lift , wand control for back / footrest | \$391 | Unspecified |
| 4000FC3 Foot control switch - 3 button - controls lift, back / footrest | \$903 | Unspecified |
| 4000HSL-NM Heated seat & lumbar | \$1,237 | Unspecified |
| 4000HC-MSG Heated seat & lumbar w/massage - NOT on kangaroo | \$1,557 | Unspecified |
| 4000POP One 3-prong outlet, no USB - round plug w/power cord | \$282 | Unspecified |
| 4000USBC-P One USB-A port and One USB-C Port | \$469 | Unspecified |
| 4000SHR Speaker Headrest - (COM reg 1/2 yd) | \$1,501 | Unspecified |
| Grade A upholstery | \$1,534 | Unspecified |
| Grade B upholstery | \$1,547 | Unspecified |
| Grade C upholstery | \$1,560 | Unspecified |
| Grade D upholstery | \$1,574 | Unspecified |
| Grade E upholstery | \$1,587 | Unspecified |
| Grade F upholstery | \$1,600 | Unspecified |
| Grade G upholstery | \$1,614 | Unspecified |
| Grade H upholstery | \$1,627 | Unspecified |
| Grade I upholstery | \$1,640 | Unspecified |
| Grade J upholstery | \$1,653 | Unspecified |
| Grade K upholstery | \$1,667 | Unspecified |
| Grade L upholstery | \$1,680 | Unspecified |
| Grade M upholstery | \$1,693 | Unspecified |
| Grade N upholstery | \$1,716 | Unspecified |

Folding Arm Rest

| 4000FAR Folding arm - specify right or left arm facing unit (COM req 1/2 yd) | \$622 | Suspend & Kangaroo |
|--|-------|--------------------|
| Grade A upholstery | \$660 | Suspend & Kangaroo |
| Grade B upholstery | \$675 | Suspend & Kangaroo |
| Grade C upholstery | \$690 | Suspend & Kangaroo |
| Grade D upholstery | \$706 | Suspend & Kangaroo |
| Grade E upholstery | \$721 | Suspend & Kangaroo |
| Grade F upholstery | \$736 | Suspend & Kangaroo |
| Grade G upholstery | \$752 | Suspend & Kangaroo |
| Grade H upholstery | \$766 | Suspend & Kangaroo |
| Grade I upholstery | \$781 | Suspend & Kangaroo |
| Grade J upholstery | \$796 | Suspend & Kangaroo |
| Grade K upholstery | \$812 | Suspend & Kangaroo |
| Grade L upholstery | \$827 | Suspend & Kangaroo |
| Grade M upholstery | \$842 | Suspend & Kangaroo |
| Grade N upholstery | \$868 | Suspend & Kangaroo |
| Drawers | | |

Drawers

| 4000WDR Two drawers - Wilsonart laminate fronts - Must specify color | \$679 | 570 - 96,97 |
|--|-------|-------------|
| 4092WDR Two drawers - Wilsonart laminate fronts - Must specify color | \$885 | 570-92 |

| System | |
|---|--|
| Description | List |
| central lock 570-88 and 570n-88 3" wheel | \$2,245 |
| central lock 570-92-96-97-917 2" wheel | \$1,545 |
| Sidelines 570-504 and 570-70 central lock 3" wheel | \$1,584 |
| 110-111 central lock 3" wheel | \$1,450 |
| 29m central lock 3" wheel | \$1,548 |
| 09 central lock kit 3" wheel | \$1,618 |
| 3" central locking caster Standard 15's and 483-15 483-50 | \$1,560 |
| 3" cl for 15-650 and 15-750 | \$1,645 |
| 51 central lock 3" and 4" wheels | \$1,552 |
| 52 central lock 3" and 4" wheels | \$1,552 |
| 53 central lock 3" and 4" wheels | \$1,125 |
| HL-51 central lock 3" and 4" wheels | \$1,357 |
| HL-52 central lock 3" and 4" wheels | \$1,357 |
| 20 style chair-not motorized 3" wheel | \$1,741 |
| 40 style chair 3" | \$1,575 |
| 45 style chair 3" | \$1,543 |
| 0092 2" wheel | \$1,186 |
| 11 style mech not PR with 3" cl | \$1,517 |
| annina 408-17 central lock back of chair only 3" wheel | \$887 |
| cable locking system for 108-56 style | \$552 |
| cable locking system for 108-56 style | \$552 |
| 4610cls-3 3"cl for 628s-10 or any 10 mech chair \$1,540 | |
| | |
| OB Stirrups - Standard (628-29M only Assembled on the recliner) | \$2,591 |
| OB Stirrups - Flip (628-29M only Assembled on the recliner) | \$2,591 |
| | central lock 570-88 and 570n-88 3" wheel central lock 570-92-96-97-917 2" wheel Sidelines 570-504 and 570-70 central lock 3" wheel 110-111 central lock 3" wheel 29m central lock 3" wheel 09 central lock kit 3" wheel 3" central locking caster Standard 15's and 483-15 483-50 3" cl for 15-650 and 15-750 51 central lock 3" and 4" wheels 52 central lock 3" and 4" wheels HL-51 central lock 3" and 4" wheels HL-52 central lock 3" and 4" wheels 20 style chair-not motorized 3" wheel 40 style chair 3" 45 style chair 3" 0092 2" wheel 11 style mech not PR with 3" cl annina 408-17 central lock back of chair only 3" wheel cable locking system for 108-56 style cable locking system for 108-56 style 3"cl for 628s-10 or any 10 mech chair |

Privacy Panels

| 30 square panels | ; | |
|------------------|---------------------------------------|---------|
| Acrylic | | |
| 30sq-Ppa-1 | Single wide panel for a single chair | \$1,008 |
| 30sq-Ppa-2 | Double wide panel for 2 joined chairs | \$1,898 |
| 30sq-Ppa-3 | Triple wide panel for 3 joined chairs | \$2,191 |
| Laminated | | |
| 30sq-Ppl-1 | Single wide panel for a single chair | \$1,186 |
| 30sq-Ppl-2 | Double wide panel for 2 joined chairs | \$2,511 |
| 30sq-Ppl-3 | Triple wide panel for 3 joined chairs | \$2,852 |